
LuaMetaTeX Reference Manual



LuaMetaT_EX Reference Manual

copyright: LuaTEX development team

: ConT_EXt development team

 $more\ info: www.luatex.org$

: contextgarden.net

version : June 14, 2021

Contents

| Intro | ntroduction | | |
|-------|---------------|--|----|
| 1 | The in | nternals | 15 |
| 2 | Differe | ences with LuaT _E X | 19 |
| 3 | The or | riginal engines | 27 |
| 3.1 | The me | erged engines | 27 |
| | 3.1.1 | The rationale | 27 |
| | 3.1.2 | Changes from T_EX 3.1415926 | 27 |
| | 3.1.3 | Changes from ε -T _E X 2.2 | 28 |
| | 3.1.4 | Changes from pdf $T_{E}X$ 1.40 | 29 |
| | 3.1.5 | Changes from Aleph RC4 | 30 |
| | 3.1.6 | Changes from standard web2c | 30 |
| 3.2 | Implem | nentation notes | 31 |
| | 3.2.1 | Memory allocation | 31 |
| | 3.2.2 | Sparse arrays | 31 |
| | 3.2.3 | Simple single-character csnames | 31 |
| | 3.2.4 | Binary file reading | 31 |
| | 3.2.5 | Tabs and spaces | 32 |
| | 3.2.6 | Logging | 32 |
| | 3.2.7 | Parsing | 32 |
| 4 | Using | LuaMetaT _E X | 35 |
| 4.1 | Initializ | zation | 35 |
| | 4.1.1 | LuaMetaT _E X as a Lua interpreter | 35 |
| | 4.1.2 | Other commandline processing | 35 |
| 4.2 | Lua behaviour | | 37 |
| | 4.2.1 | The Lua version | 37 |
| | 4.2.2 | Locales | 37 |
| 4.3 | Lua mo | odules | 37 |
| 4.4 | Testing | | 38 |
| 5 | | T _E X enhancements | 39 |
| 5.1 | Introdu | | 36 |
| | 5.1.1 | Primitive behaviour | 39 |
| | 5.1.2 | Version information | 39 |
| 5.2 | | le text support | 40 |
| | 5.2.1 | Extended ranges | 40 |
| | 5.2.2 | \Uchar | 41 |
| | 5.2.3 | Extended tables | 41 |



| 5.3 | Attribut | tes | 43 |
|-----|----------|---|----|
| | 5.3.1 | Nodes | 43 |
| | 5.3.2 | Attribute registers | 44 |
| | 5.3.3 | Box attributes | 44 |
| 5.4 | Lua rela | ated primitives | 46 |
| | 5.4.1 | \directlua | 46 |
| | 5.4.2 | \luaescapestring | 47 |
| | 5.4.3 | \luafunction, \luafunctioncall and \luadef | 47 |
| | 5.4.4 | \luabytecode and \luabytecodecall | 48 |
| 5.5 | Catcode | e tables | 49 |
| | 5.5.1 | Catcodes | 49 |
| | 5.5.2 | \catcodetable | 49 |
| | 5.5.3 | \initcatcodetable | 49 |
| | 5.5.4 | \savecatcodetable | 49 |
| 5.6 | Tokens, | commands and strings | 50 |
| | 5.6.1 | \scantextokens and \tokenized | 50 |
| | 5.6.2 | \toksapp, \tokspre, \etoksapp, \etokspre, \gtoksapp, | |
| | | \gtokspre, \xtoksapp, \xtokspre | 50 |
| | 5.6.3 | \csstring, \begincsname and \lastnamedcs | 50 |
| | 5.6.4 | \clearmarks | 51 |
| | 5.6.5 | \alignmark and \aligntab | 51 |
| | 5.6.6 | \letcharcode | 51 |
| | 5.6.7 | \lettonothing and \glettonothing | 51 |
| | 5.6.8 | \glet | 51 |
| | 5.6.9 | \defcsname, \edefcsname, \edefcsname and \xdefcsname | 52 |
| | 5.6.10 | \expanded | 52 |
| | 5.6.11 | \ignorepars | 52 |
| | 5.6.12 | \futureexpand, \futureexpandis, \futureexpandisap | 52 |
| | 5.6.13 | \aftergrouped | 52 |
| 5.7 | Conditi | ons | 53 |
| | 5.7.1 | \ifabsnum and \ifabsdim | 53 |
| | 5.7.2 | \ifcmpnum, \ifcmpdim, \ifnumval, \ifdimval, \ifchknum and | |
| | | \ifchkdim | 54 |
| | 5.7.3 | \ifmathstyle and \ifmathparameter | 55 |
| | 5.7.4 | \ifempty | 55 |
| | 5.7.5 | \ifrelax | 55 |
| | 5.7.6 | \ifboolean | 55 |
| | 5.7.7 | \iftok and \ifcstok | 55 |
| | 5.7.8 | \ifarguments, \ifparameters and \ifparameter | 56 |
| | 5.7.9 | \ifcondition | 56 |
| | 5.7.10 | \orelse and \orunless | 57 |
| | 5.7.11 | \ifprotected, \frozen, \iffrozen and \ifusercmd | 58 |
| 5.8 | Boxes, | rules and leaders | 59 |
| | 5.8.1 | \outputbox | 59 |
| | 5.8.2 | \hrule, \vrule, \nohrule and \novrule | 59 |
| | 5.8.3 | \vsplit | 59 |



| | 5.8.4 | Images and reused box objects | 59 | | |
|------|---|---|----|--|--|
| | 5.8.5 | \hpack, \vpack and \tpack | 60 | | |
| | 5.8.6 | \gleaders | 61 | | |
| 5.9 | Languages | | | | |
| | 5.9.1 | \hyphenationmin | 61 | | |
| | 5.9.2 | \boundary, \noboundary, \protrusionboundary and \wordboundary | 61 | | |
| 5.10 | Control | and debugging | 61 | | |
| | 5.10.1 | Tracing | 61 | | |
| | 5.10.2 | \lastnodetype, \lastnodesubtype, \currentiftype | 62 | | |
| 5.11 | Files | | 62 | | |
| | 5.11.1 | File syntax | 62 | | |
| | 5.11.2 | Writing to file | 63 | | |
| 5.12 | Math | | 63 | | |
| 5.13 | Fonts | | 63 | | |
| 5.14 | Directio | ons | 63 | | |
| | 5.14.1 | Two directions | 63 | | |
| | 5.14.2 | How it works | 63 | | |
| | 5.14.3 | Normalizing lines | 65 | | |
| | 5.14.4 | Orientations | 66 | | |
| 5.15 | Keywor | ds | 66 | | |
| 5.16 | Express | sions and \numericscale | 67 | | |
| 5.17 | Macro a | arguments | 67 | | |
| 5.18 | Overloa | d protection | 68 | | |
| 5.19 | Constar | nts with \integerdef and \dimendef | 70 | | |
| 5.20 | Serialization with \todimension, \toscaled and \tointeger | | | | |
| 5.21 | Nodes 7 | | | | |
| 6 | Fonts | | 73 | | |
| 6.1 | Introdu | ction | 73 | | |
| 6.2 | Defining | g fonts | 73 | | |
| 6.3 | Virtual | fonts | 76 | | |
| 6.4 | Addition | nal T _E X commands | 79 | | |
| | 6.4.1 | Font syntax | 79 | | |
| | 6.4.2 | \fontid and \setfontid | 79 | | |
| | 6.4.3 | \glyphoptions | 79 | | |
| | 6.4.4 | \glyphxscale, \glyphyscale and \scaledfontdimen | 80 | | |
| | 6.4.5 | \glyphxoffset,\glyphyoffset | 80 | | |
| | 6.4.6 | \glyph | 80 | | |
| | 6.4.7 | \nospaces | 81 | | |
| | 6.4.8 | \protrusionboundary | 81 | | |
| 6.5 | | a font library | 82 | | |
| | 6.5.1 | Introduction | 82 | | |
| | 6.5.2 | Defining a font with define, addcharacters and setfont | 82 | | |
| | 6.5.3 | Font ids: id, max and current | 82 | | |
| | 6.5.4 | Glyph data: \glyphdata, \glyphscript, \glyphstate | 83 | | |



| 7 | Langua | nges, characters, fonts and glyphs | 85 | | | |
|-----|--------------------------------|---|-----|--|--|--|
| 7.1 | Introduction | | | | | |
| 7.2 | Charact | ters, glyphs and discretionaries | 85 | | | |
| 7.3 | | in control loop | 90 | | | |
| 7.4 | Loading | g patterns and exceptions | 92 | | | |
| 7.5 | Applying hyphenation | | | | | |
| 7.6 | Applying ligatures and kerning | | | | | |
| 7.7 | Breaking paragraphs into lines | | | | | |
| 7.8 | The lan | nguage library | 96 | | | |
| | 7.8.1 | new and id | 96 | | | |
| | 7.8.2 | hyphenation | 97 | | | |
| | 7.8.3 | clearhyphenation and clean | 97 | | | |
| | 7.8.4 | patterns and clearpatterns | 97 | | | |
| | 7.8.5 | hyphenationmin | 98 | | | |
| | 7.8.6 | [pre post][ex]hyphenchar | 98 | | | |
| | 7.8.7 | hyphenate | 98 | | | |
| | 7.8.8 | [set get]hjcode | 98 | | | |
| 8 | Math | | 101 | | | |
| 8.1 | Traditio | onal alongside OpenType | 101 | | | |
| 8.2 | Unicode | e math characters | 101 | | | |
| 8.3 | Math styles | | | | | |
| | 8.3.1 | \mathstyle | 103 | | | |
| | 8.3.2 | \Ustack | 104 | | | |
| | 8.3.3 | The new \crampedstyle commands | 104 | | | |
| 8.4 | Math pa | arameter settings | 106 | | | |
| | 8.4.1 | Many new \Umath* primitives | 106 | | | |
| | 8.4.2 | Font-based math parameters | 107 | | | |
| 8.5 | Math sp | pacing | 111 | | | |
| | 8.5.1 | Setting inline surrounding space with \mathsurround[skip] | 111 | | | |
| | 8.5.2 | Pairwise spacing and \Umathspacing commands | 112 | | | |
| | 8.5.3 | Local \frozen settings with | 113 | | | |
| | 8.5.4 | Checking a state with \ifmathparameter | 114 | | | |
| | 8.5.5 | Skips around display math and \mathdisplayskipmode | 114 | | | |
| | 8.5.6 | Nolimit correction with \mathnolimitsmode | 114 | | | |
| | 8.5.7 | Controlling math italic mess with \mathitalicsmode | 115 | | | |
| | 8.5.8 | Influencing script kerning with \mathscriptboxmode | 115 | | | |
| | 8.5.9 | Forcing fixed scripts with \mathscriptsmode | 116 | | | |
| | 8.5.10 | Penalties: \mathpenaltiesmode | 117 | | | |
| | 8.5.11 | Equation spacing: \matheqnogapstep | 117 | | | |
| 8.6 | Math co | onstructs | 117 | | | |
| | 8.6.1 | Unscaled fences and \mathdelimitersmode | 117 | | | |
| | 8.6.2 | Accent handling with \Umathaccent | 118 | | | |
| | 8.6.3 | Building radicals with \Uradical and \Uroot | 119 | | | |
| | 8.6.4 | Super- and subscripts | 119 | | | |



| | 8.6.5 | Scripts on extensibles: \Uunderdelimiter, \Uoverdelimiter, | |
|------|----------|--|-----|
| | | \Udelimiterover, \Udelimiterunder and \Uhextensible | 120 |
| | 8.6.6 | Fractions and the new \Uskewed and \Uskewedwithdelims | 121 |
| | 8.6.7 | Math styles: \Ustyle | 122 |
| | 8.6.8 | Delimiters: \Uleft, \Umiddle and \Uright | 122 |
| | 8.6.9 | Accents: \mathlimitsmode | 123 |
| 8.7 | Extracti | ing values | 123 |
| | 8.7.1 | Codes and using \Umathcode, \Umathcharclass, \Umathcharfam | |
| | | and \Umathcharslot | 123 |
| | 8.7.2 | Last lines and \predisplaygapfactor | 124 |
| 8.8 | Math m | ode | 124 |
| | 8.8.1 | Verbose versions of single-character math commands like | |
| | | \Usuperscript and \Usubscript | 124 |
| | 8.8.2 | Script commands \Unosuperscript and \Unosubscript | 125 |
| | 8.8.3 | Allowed math commands in non-math modes | 125 |
| 8.9 | Goodies | | 125 |
| | 8.9.1 | Flattening: \mathflattenmode | 125 |
| | 8.9.2 | Less Tracing | 126 |
| 8.10 | Experin | nents | 126 |
| | 8.10.1 | Prescripts with \Usuperprescript and Usubprescript | 126 |
| | 8.10.2 | Prescripts with \Usuperprescript and Usubprescript | 127 |
| 9 | Nodes | | 129 |
| 9.1 | Lua nod | le representation | 129 |
| 9.2 | Main te | xt nodes | 130 |
| | 9.2.1 | hlist and vlist nodes | 131 |
| | 9.2.2 | rule nodes | 131 |
| | 9.2.3 | insert nodes | 132 |
| | 9.2.4 | mark nodes | 133 |
| | 9.2.5 | adjust nodes | 133 |
| | 9.2.6 | disc nodes | 133 |
| | 9.2.7 | math nodes | 134 |
| | 9.2.8 | glue nodes | 134 |
| | 9.2.9 | glue spec nodes | 135 |
| | 9.2.10 | kern nodes | 135 |
| | 9.2.11 | penalty nodes | 136 |
| | 9.2.12 | glyph nodes | 136 |
| | 9.2.13 | boundary nodes | 137 |
| | 9.2.14 | par nodes | 137 |
| | 9.2.15 | dir nodes | 138 |
| | 9.2.16 | Whatsits | 138 |
| | 9.2.17 | Math noads | 138 |
| 9.3 | | le library | 142 |
| | 9.3.1 | Introduction | 142 |
| | 9.3.2 | Housekeeping | 144 |
| | 9.3.3 | Manipulating lists | 146 |



| | 9.3.4 | Glue handling | 151 |
|------|-----------|--|-----|
| | 9.3.5 | Attribute handling | 152 |
| | 9.3.6 | Glyph handling | 154 |
| | 9.3.7 | Packaging | 155 |
| | 9.3.8 | Math | 157 |
| 9.4 | Two acc | ess models | 158 |
| 9.5 | Normali | | 164 |
| 9.6 | Properti | 165 | |
| 10 | Lua cal | lbacks | 169 |
| 10.1 | Register | ring callbacks | 169 |
| 10.2 | File rela | ted callbacks | 170 |
| | 10.2.1 | <pre>find_format_file and find_log_file</pre> | 170 |
| | 10.2.2 | open_data_file | 170 |
| 10.3 | Data pro | ocessing callbacks | 170 |
| | 10.3.1 | process_jobname | 170 |
| 10.4 | Node lis | t processing callbacks | 171 |
| | 10.4.1 | contribute_filter | 171 |
| | 10.4.2 | buildpage_filter | 171 |
| | 10.4.3 | build_page_insert | 171 |
| | 10.4.4 | pre_linebreak_filter | 172 |
| | 10.4.5 | linebreak_filter | 173 |
| | 10.4.6 | append_to_vlist_filter | 173 |
| | 10.4.7 | post_linebreak_filter | 173 |
| | 10.4.8 | glyph_run | 174 |
| | 10.4.9 | hpack_filter | 174 |
| | 10.4.10 | vpack_filter | 174 |
| | 10.4.11 | hpack_quality | 175 |
| | 10.4.12 | vpack_quality | 175 |
| | 10.4.13 | process_rule | 175 |
| | 10.4.14 | pre_output_filter | 175 |
| | 10.4.15 | hyphenate | 176 |
| | 10.4.16 | ligaturing | 176 |
| | 10.4.17 | kerning | 176 |
| | 10.4.18 | insert_par | 176 |
| | 10.4.19 | mlist_to_hlist | 177 |
| 10.5 | Informat | tion reporting callbacks | 177 |
| | 10.5.1 | pre_dump | 177 |
| | 10.5.2 | start_run | 177 |
| | 10.5.3 | stop_run | 177 |
| | 10.5.4 | <pre>intercept_tex_error, intercept_lua_error</pre> | 178 |
| | 10.5.5 | <pre>show_error_message and show_warning_message</pre> | 178 |
| | 10.5.6 | start_file | 178 |
| | 10.5.7 | stop_file | 178 |
| | 10.5.8 | wrapup run | 178 |



| 10.6 | Font-rela | Font-related callbacks | | |
|------|----------------------|---|-----|--|
| | 10.6.1 | define_font | 179 | |
| | 10.6.2 | show_whatsit | 179 | |
| 11 | The T _E X | Crelated libraries | 181 | |
| 11.1 | The lua | library | 181 | |
| | 11.1.1 | Version information | 181 | |
| | 11.1.2 | Table allocators | 181 | |
| | 11.1.3 | Bytecode registers | 181 | |
| | 11.1.4 | Introspection | 182 | |
| 11.2 | The stat | tus library | 182 | |
| 11.3 | The tex | library | 191 | |
| | 11.3.1 | Introduction | 191 | |
| | 11.3.2 | Internal parameter values, set and get | 191 | |
| | 11.3.3 | Convert commands | 193 | |
| | 11.3.4 | Item commands | 194 | |
| | 11.3.5 | Accessing registers: set*, get* and is* | 194 | |
| | 11.3.6 | Character code registers: [get set]*code[s] | 196 | |
| | 11.3.7 | Box registers: [get set]box | 197 | |
| | 11.3.8 | triggerbuildpage | 198 | |
| | 11.3.9 | splitbox | 198 | |
| | 11.3.10 | Accessing math parameters: [get set]math | 198 | |
| | 11.3.11 | Special list heads: [get set]list | 199 | |
| | 11.3.12 | Semantic nest levels: getnest and ptr | 200 | |
| | 11.3.13 | Print functions | 201 | |
| | 11.3.14 | Helper functions | 203 | |
| | 11.3.15 | Functions for dealing with primitives | 206 | |
| | 11.3.16 | Core functionality interfaces | 211 | |
| | 11.3.17 | Functions related to synctex | 213 | |
| 11.4 | The text | config table | 213 | |
| 11.5 | The text | io library | 214 | |
| | 11.5.1 | write and writeselector | 214 | |
| | 11.5.2 | writenl and writeselectornl | 214 | |
| | 11.5.3 | setescape | 215 | |
| | 11.5.4 | closeinput | 215 | |
| 11.6 | The toke | en library | 215 | |
| | 11.6.1 | The scanner | 215 | |
| | 11.6.2 | Picking up one token | 218 | |
| | 11.6.3 | Creating tokens | 218 | |
| | 11.6.4 | Macros | 219 | |
| | 11.6.5 | Pushing back | 220 | |
| | 11.6.6 | Nota bene | 221 | |



| 12 | The Me | taPost library mplib | 223 | | |
|-----------|-----------|--|-----|--|--|
| 12.1 | Process | management | 223 | | |
| | 12.1.1 | new | 223 | | |
| | 12.1.2 | statistics | 224 | | |
| | 12.1.3 | execute | 224 | | |
| | 12.1.4 | finish | 225 | | |
| 12.2 | The end | result | 225 | | |
| | 12.2.1 | fill | 226 | | |
| | 12.2.2 | outline | 226 | | |
| | 12.2.3 | text | 227 | | |
| | 12.2.4 | special | 227 | | |
| | 12.2.5 | start bounds, start clip | 227 | | |
| 12.3 | Subsidia | ary table formats | 227 | | |
| | 12.3.1 | Paths and pens | 227 | | |
| | 12.3.2 | Colors | 228 | | |
| | 12.3.3 | Transforms | 228 | | |
| | 12.3.4 | Dashes | 228 | | |
| | 12.3.5 | Pens and peninfo | 229 | | |
| | 12.3.6 | Character size information | 229 | | |
| 12.4 | Scanner | r'S | 229 | | |
| 12.5 | Injectors | S | 230 | | |
| 13 | The pdf | f related libraries | 233 | | |
| 13.1 | The pdf | e library | 233 | | |
| | 13.1.1 | Introduction | 233 | | |
| | 13.1.2 | open, openfile, new, getstatus, close, unencrypt | 233 | | |
| | 13.1.3 | getsize, getversion, getnofobjects, getnofpages | 234 | | |
| | 13.1.4 | get[catalog trailer info] | 234 | | |
| | 13.1.5 | getpage, getbox | 234 | | |
| | 13.1.6 | <pre>get[string integer number boolean name]</pre> | 235 | | |
| | 13.1.7 | get[dictionary array stream] | 235 | | |
| | 13.1.8 | <pre>[open close readfrom whole]stream</pre> | 235 | | |
| | 13.1.9 | getfrom[dictionary array] | 236 | | |
| | 13.1.10 | [dictionary array]totable | 236 | | |
| | 13.1.11 | getfromreference | 237 | | |
| 13.2 | Memory | streams | 237 | | |
| 13.3 | The pdf: | scanner library | 237 | | |
| 14 | Extra li | | 239 | | |
| 14.1 | Introduc | | 239 | | |
| 14.2 | File and | string readers: fio and type sio | 239 | | |
| 14.3 | md5 | | 240 | | |
| 14.4 | 4 sha 2 | | | | |
| 14.5 | .5 xzip | | | | |



| 14.6 | xmath | 240 |
|------------|----------------------------|-----|
| 14.7 | xcomplex | 242 |
| 14.8 | xdecimal | 243 |
| 14.9 | lfs | 243 |
| 14.10 | pngdecode | 244 |
| 14.11 | basexx | 245 |
| 14.12 | Multibyte string functions | 245 |
| 14.13 | Extra os library functions | 246 |
| 14.14 | The lua library functions | 247 |
| Primit | tive codes | 249 |
| Topics | s | 269 |
| Primit | 273 | |
| Callba | acks | 281 |
| Nodes | S | 283 |
| Libraries | | |
| Statistics | | |



Introduction

Around 2005 we started the LuaT_EX project and it took about a decade to reach a state where we could consider the experiments to have reached a stable state. Pretty soon LuaT_EX could be used in production, even if some of the interfaces evolved, but ConT_EXt was kept in sync so that was not really a problem. In 2018 the functionality was more or less frozen. Of course we might add some features in due time but nothing fundamental will change as we consider version 1.10 to be reasonable feature complete. Among the reasons is that this engine is now used outside ConT_EXt too which means that we cannot simply change much without affecting other macro packages.

In reaching that state some decisions were delayed because they didn't go well with a current stable version. This is why at the 2018 ConTEXt meeting those present agreed that we could move on with a follow up tagged MetaTEX, a name we already had in mind for a while, but as Lua is an important component, it got expanded to LuaMetaTEX. This follow up is a lightweight companion to LuaTEX that will be maintained alongside. More about the reasons for this follow up as well as the philosophy behind it can be found in the document(s) describing the development. During LuaTEX development I kept track of what happened in a series of documents, parts of which were published as articles in user group journals, but all are in the ConTEXt distribution. I did the same with the development of LuaMetaTEX.

The LuaMetaTeX engine is, as said, a follow up on LuaTeX. Just as we have ConTeXt MkII for pdfTeX and XeTeX, we have MkIV for LuaTeX. For LuaMetaTeX we have yet another version of ConTeXt: LMTX. By freezing MkII, and at some point freezing MkIV, we can move on as we like, but we try to remain downward compatible where possible, something that the user interface makes possible. Although LuaMetaTeX can be used for production we can also use it for possibly drastic experiments but without affecting LuaTeX. Because we can easily adapt ConTeXt to support both, no other macro package will be harmed when (for instance) the interface that the engine provides change as part of an experiment or cleanup of code. Of course, when we consider something to be useful, it can be ported back to LuaTeX, but only when there are good reasons for doing so and when no compatibility issues are involved.

By now the code of these two related engines differs a lot so in retrospect it makes less sense to waste time on porting back. When considering this follow up one consideration was that a lean and mean version with an extension mechanism is a bit closer to original TEX. Of course, because we also have new primitives, this is not entirely true. The basic algorithms remain the same but code got reshuffled and because we expose internal names of variables and such that is reflected in the code base (like more granularity in nodes and token commands). Delegating tasks to Lua already meant that some aspects, especially system dependent ones, no longer made sense and therefore had consequences for the interface at the system level. In LuaMetaTEX more got delegated, like all file related operations. The penalty of moving even more responsibility to Lua has been compensated by (hopefully) harmless optimization of code in the engine and some more core functionality. In the process system dependencies have been minimalized.

This manual started as an adaptation of the LuaT_EX manual and therefore looks similar. Some chapters are removed, others were added and the rest has been (and will be further) adapted. It also discusses the (main) differences. Some of the new primitives or functions that show up in LuaMetaT_EX might show up in LuaT_EX at some point, but most will be exclusive to LuaMetaT_EX,

so don't take this manual as reference for Lua T_EX ! As long as we're experimenting we can change things at will but as we keep $ConT_EXt$ LMTX synchronized users normally won't notice this. Often you can find examples of usage in $ConT_EXt$ related documents and the source code so that serves a reference too.

For ConT_EXt users the LuaMetaT_EX engine will become the default. As mentioned, the ConT_EXt variant for this engine is tagged LMTX. The pair can be used in production, just as with LuaT_EX and MkIV. In fact, most users will probably not really notice the difference. In some cases there will be a drop in performance, due to more work being delegated to Lua, but on the average performance is much be better, due to some changes below the hood of the engine. Memory consumption is also less. The timeline of development is roughly: from 2018 upto 2020 engine development, 2019 upto 2021 the stepwise code split between MkIV and LMTX, while in 2021 and 2022 we will (mostly) freeze MkIV and LMTX will be the default.

As this follow up is closely related to ConTEXt development, and because we expect stock LuaTEX to be used outside the ConTEXt proper, there will be no special mailing list nor coverage (or pollution) on the LuaTEX related mailing lists. We have the ConTEXt mailing lists for that. In due time the source code will be part of the regular ConTEXt distribution so that is then also the reference implementation: if needed users can compile the binary themselves.

This manual sometimes refers to $LuaT_EX$, especially when we talk of features common to both engine, as well as to $LuaMetaT_EX$, when it is more specific to the follow up. A substantial amount of time went into the transition and more will go in, so if you want to complain about $LuaMetaT_EX$, don't bother me. Of course, if you really need professional support with these engines (or T_EX in general), you can always consider contacting the developers.

Hans Hagen

Version : June 14, 2021

LuaMetaTFX: luametatex 2.0914 / 20210611

ConT_EXt : MkIV 2021.06.13 19:21

LuaTFX Team: Hans Hagen, Hartmut Henkel, Taco Hoekwater, Luigi Scarso

remark: LuaMetaTEX development is mostly done by Hans Hagen and in adapting the macros to the new features Wolfgang Schuster, who knows the code inside-out is a instrumental. In the initial phase Alan Braslau, who love playing with the three languages did extensive testing and compiled for several platforms. Later Mojca Miklavec make sure all compiles well on the buildbot infrastructure. After the first release more users got involved in testing. Many thanks for their patience! The development also triggered upgrading of the wiki support infrastructure where Taco Hoekwater and Paul Mazaitis have teamed up. So, progress all around.

remark: When there are non-intrusive features that also make sense in $LuaT_EX$, these will be applied in the experimental branch first, so that there is no interference with the stable release. However, given that in the meantime the code bases differs a lot, it is unlikely that much will trickle back. This is no real problem as there's not much demand for that anyway.

remark: Most ConTEXt users seem always willing to keep up with the latest versions which means that LMTX is tested well. We can therefore safely claim that end of 2019 the code has become quite stable, although after that in some areas there were substantial additions. There



are no complaints about performance (on my 2013 laptop this manual compiles at 24.5 pps with LMTX versus 20.7 pps for the LuaTEX manual with MkIV). After updating some of the ConTEXt code to use recently added features by the end of 2020 I could do more than 25.5 pps but don't expect spectacular bumps in performance (I need a new machine for that to happen). Probably no one notices it, but memory consumption stepwise got reduced too. And ... the binary is still below 3 MegaBytes on all platforms.

1 The internals

This is a reference manual and not a tutorial. This means that we discuss changes relative to traditional T_EX and also present new (or extended) functionality. As a consequence we will refer to concepts that we assume to be known or that might be explained later. Because the LuaT_EX and LuaMetaT_EX engines open up T_EX there's suddenly quite some more to explain, especially about the way a (to be) typeset stream moves through the machinery. However, discussing all that in detail makes not much sense, because deep knowledge is only relevant for those who write code not possible with regular T_EX and who are already familiar with these internals (or willing to spend time on figuring it out).

So, the average user doesn't need to know much about what is in this manual. For instance fonts and languages are normally dealt with in the macro package that you use. Messing around with node lists is also often not really needed at the user level. If you do mess around, you'd better know what you're dealing with. Reading "The T_EX Book" by Donald Knuth is a good investment of time then also because it's good to know where it all started. A more summarizing overview is given by " T_EX by Topic" by Victor Eijkhout. You might want to peek in "The ε - T_EX manual" too.

But ... if you're here because of Lua, then all you need to know is that you can call it from within a run. If you want to learn the language, just read the well written Lua book. The macro package that you use probably will provide a few wrapper mechanisms but the basic \directlua command that does the job is:

```
\directlua{tex.print("Hi there")}
```

You can put code between curly braces but if it's a lot you can also put it in a file and load that file with the usual Lua commands. If you don't know what this means, you definitely need to have a look at the Lua book first.

If you still decide to read on, then it's good to know what nodes are, so we do a quick introduction here. If you input this text:

```
Hi There ...
```

eventually we will get a linked lists of nodes, which in ascii art looks like:

```
H \iff i \iff [glue] \iff T \iff h \iff e \iff r \iff e \dots
```

When we have a paragraph, we actually get something like this, where a par node stores some metadata and is followed by a hlist flagged as indent box:

```
[par] <=> [hlist] <=> H <=> i <=> [qlue] <=> T <=> h <=> e <=> r <=> e ...
```

Each character becomes a so called glyph node, a record with properties like the current font, the character code and the current language. Spaces become glue nodes. There are many node types and nodes can have many properties but that will be discussed later. Each node points back to a previous node or next node, given that these exist. Sometimes multiple characters are represented by one glyph (shape), so one can also get:



```
[par] <=> [hlist] <=> H <=> i <=> [qlue] <=> Th <=> e <=> r <=> e ...
```

And maybe some characters get positioned relative to each other, so we might see:

```
[par] \iff [hlist] \iff H \iff [kern] \iff i \iff [glue] \iff Th \iff e \iff r \iff e \dots
```

Actually, the above representation is one view, because in LuaMetaTFX we can choose for this:

```
[par] <=> [qlue] <=> H <=> [kern] <=> i <=> [qlue] <=> Th <=> e <=> r <=> e ...
```

where glue (currently fixed) is used instead of an empty hlist (think of a \hbox). Options like this are available because want a certain view on these lists from the Lua end and the result being predicable is part of that.

It's also good to know beforehand that T_EX is basically centered around creating paragraphs and pages. The par builder takes a list and breaks it into lines. At some point horizontal blobs are wrapped into vertical ones. Lines are so called boxes and can be separated by glue, penalties and more. The page builder accumulates lines and when feasible triggers an output routine that will take the list so far. Constructing the actual page is not part of T_EX but done using primitives that permit manipulation of boxes. The result is handled back to T_EX and flushed to a (often pdf) file.

```
\setbox\scratchbox\vbox\bgroup
    line 1\par line 2
\egroup
```

\showbox\scratchbox

The above code produces the next log lines that reveal how the engines sees a paragraph (wrapped in a \vbox):

```
1:4: > \box257=
1:4: \vhov[norma]][16=1 17=1 47
```

1:4: .\list

1:4: ..\hbox[line][16=1,17=1,47=1], width 483.69687, height 7.59766, depth 0.1416, glue 455.40097fil, direction l2r

 $1{:}4{:}\;...\backslash list$

1:4:\glue[left hang][16=1,17=1,47=1] 0.0pt

1:4:\glue[left][16=1,17=1,47=1] 0.0pt

1:4:\glue[parfillleft][16=1,17=1,47=1] 0.0pt

1:4:\par[newgraf][16=1,17=1,47=1], hangafter 1, hsize 483.69687, pretolerance 100, tolerance 3000, adjdemerits 10000, linepenalty 10, doublehyphendemerits 10000, finalhyphendemerits 5000, clubpenalty 2000, widowpenalty 2000, brokenpenalty 100, emergencystretch 12.0, parfillskip 0.0pt plus 1.0fil, hyphenationmode 499519

 $1{:}4{:}\;....\backslash glue[indent][16{=}1{,}17{=}1{,}47{=}1]\;0.0pt$

 $1:4: \ | 1:4: \ | 1:4: \ | 1:4: \ | 1:4: \ | 1:4: \ | 1:4: \ | 1:4: \ | 1:4: \ | 1:4: \ | 1:4: \ | 1:4: \ | 1:4: \ | 1:4: \ | 1:4: \ | 1:4: \ | 1:4: \ | 1:4: \ | 1:4: \ | 1:4: \ | 1:4: \ | 1:4: \ | 1:4: \ | 1:4: \ | 1:4: \ | 1:4: \ | 1:4: \ | 1:4: \ | 1:4: \ | 1:4: \ | 1:4: \ | 1:4: \ | 1:4: \ | 1:4: \ | 1:4: \ | 1:4: \ | 1:4: \ | 1:4: \ | 1:4: \ | 1:4: \ | 1:4: \ | 1:4: \ | 1:4: \ | 1:4: \ | 1:4: \ | 1:4: \ | 1:4: \ | 1:4: \ | 1:4: \ | 1:4: \ | 1:4: \ | 1:4: \ | 1:4: \ | 1:4: \ | 1:4: \ | 1:4: \ | 1:4: \ | 1:4: \ | 1:4: \ | 1:4: \ | 1:4: \ | 1:4: \ | 1:4: \ | 1:4: \ | 1:4: \ | 1:4: \ | 1:4: \ | 1:4: \ | 1:4: \ | 1:4: \ | 1:4: \ | 1:4: \ | 1:4: \ | 1:4: \ | 1:4: \ | 1:4: \ | 1:4: \ | 1:4: \ | 1:4: \ | 1:4: \ | 1:4: \ | 1:4: \ | 1:4: \ | 1:4: \ | 1:4: \ | 1:4: \ | 1:4: \ | 1:4: \ | 1:4: \ | 1:4: \ | 1:4: \ | 1:4: \ | 1:4: \ | 1:4: \ | 1:4: \ | 1:4: \ | 1:4: \ | 1:4: \ | 1:4: \ | 1:4: \ | 1:4: \ | 1:4: \ | 1:4: \ | 1:4: \ | 1:4: \ | 1:4: \ | 1:4: \ | 1:4: \ | 1:4: \ | 1:4: \ | 1:4: \ | 1:4: \ | 1:4: \ | 1:4: \ | 1:4: \ | 1:4: \ | 1:4: \ | 1:4: \ | 1:4: \ | 1:4: \ | 1:4: \ | 1:4: \ | 1:4: \ | 1:4: \ | 1:4: \ | 1:4: \ | 1:4: \ | 1:4: \ | 1:4: \ | 1:4: \ | 1:4: \ | 1:4: \ | 1:4: \ | 1:4: \ | 1:4: \ | 1:4: \ | 1:4: \ | 1:4: \ | 1:4: \ | 1:4: \ | 1:4: \ | 1:4: \ | 1:4: \ | 1:4: \ | 1:4: \ | 1:4: \ |$

 $1:4: \\ | (n=1,l=2,r=3), \ hyphenation mode \ 499519, \ options \ 128 \ , \ font < 30: \\ | (n=1,l=2,r=3), \ hyphenation mode \ 499519, \ options \ 128 \ , \ font < 30: \\ | (n=1,l=2,r=3), \ hyphenation mode \ 499519, \ options \ 128 \ , \ font < 30: \\ | (n=1,l=2,r=3), \ hyphenation mode \ 499519, \ options \ 128 \ , \ font < 30: \\ | (n=1,l=2,r=3), \ hyphenation mode \ 499519, \ options \ 128 \ , \ font < 30: \\ | (n=1,l=2,r=3), \ hyphenation mode \ 499519, \ options \ 128 \ , \ font < 30: \\ | (n=1,l=2,r=3), \ hyphenation mode \ 499519, \ options \ 128 \ , \ font < 30: \\ | (n=1,l=2,r=3), \ hyphenation mode \ 499519, \ options \ 128 \ , \ font < 30: \\ | (n=1,l=2,r=3), \ hyphenation mode \ 499519, \ options \ 128 \ , \ font < 30: \\ | (n=1,l=2,r=3), \ hyphenation mode \ 499519, \ options \ 128 \ , \ font < 30: \\ | (n=1,l=2,r=3), \ hyphenation mode \ 499519, \ options \ 128 \ , \ options \ 128$

 $1:4: \ | 1:4: \ | 1:4: \ | 1:4: \ | 1:4: \ | 1:4: \ | 1:4: \ | 1:4: \ | 1:4: \ | 1:4: \ | 1:4: \ | 1:4: \ | 1:4: \ | 1:4: \ | 1:4: \ | 1:4: \ | 1:4: \ | 1:4: \ | 1:4: \ | 1:4: \ | 1:4: \ | 1:4: \ | 1:4: \ | 1:4: \ | 1:4: \ | 1:4: \ | 1:4: \ | 1:4: \ | 1:4: \ | 1:4: \ | 1:4: \ | 1:4: \ | 1:4: \ | 1:4: \ | 1:4: \ | 1:4: \ | 1:4: \ | 1:4: \ | 1:4: \ | 1:4: \ | 1:4: \ | 1:4: \ | 1:4: \ | 1:4: \ | 1:4: \ | 1:4: \ | 1:4: \ | 1:4: \ | 1:4: \ | 1:4: \ | 1:4: \ | 1:4: \ | 1:4: \ | 1:4: \ | 1:4: \ | 1:4: \ | 1:4: \ | 1:4: \ | 1:4: \ | 1:4: \ | 1:4: \ | 1:4: \ | 1:4: \ | 1:4: \ | 1:4: \ | 1:4: \ | 1:4: \ | 1:4: \ | 1:4: \ | 1:4: \ | 1:4: \ | 1:4: \ | 1:4: \ | 1:4: \ | 1:4: \ | 1:4: \ | 1:4: \ | 1:4: \ | 1:4: \ | 1:4: \ | 1:4: \ | 1:4: \ | 1:4: \ | 1:4: \ | 1:4: \ | 1:4: \ | 1:4: \ | 1:4: \ | 1:4: \ | 1:4: \ | 1:4: \ | 1:4: \ | 1:4: \ | 1:4: \ | 1:4: \ | 1:4: \ | 1:4: \ | 1:4: \ | 1:4: \ | 1:4: \ | 1:4: \ | 1:4: \ | 1:4: \ | 1:4: \ | 1:4: \ | 1:4: \ | 1:4: \ | 1:4: \ | 1:4: \ | 1:4: \ | 1:4: \ | 1:4: \ | 1:4: \ | 1:4: \ | 1:4: \ | 1:4: \ | 1:4: \ | 1:4: \ | 1:4: \ | 1:4: \ | 1:4: \ | 1:4: \ | 1:4: \ | 1:4: \ | 1:4: \ | 1:4: \ | 1:4: \ | 1:4: \ | 1:4: \ | 1:4: \ | 1:4: \ | 1:4: \ | 1:4: \ | 1:4: \ | 1:4: \ | 1:4: \ | 1:4: \ | 1:4: \ | 1:4: \ | 1:4: \ | 1:4: \ | 1:4: \ | 1:4: \ | 1:4: \ | 1:4: \ | 1:4: \ |$

 $1:4: \ | (32768)[16=1,17=1,47=1], \ | (n=1,l=2,r=3), \ | (n=1,l$

1:4:\glue[space][16=1,17=1,47=1] 3.17871pt plus 1.58936pt minus 1.05957pt, font 30

 $1:4: \ | 1:4: \ | 1:4: \ | 1:4: \ | 1:4: \ | 1:4: \ | 1:4: \ | 1:4: \ | 1:4: \ | 1:4: \ | 1:4: \ | 1:4: \ | 1:4: \ | 1:4: \ | 1:4: \ | 1:4: \ | 1:4: \ | 1:4: \ | 1:4: \ | 1:4: \ | 1:4: \ | 1:4: \ | 1:4: \ | 1:4: \ | 1:4: \ | 1:4: \ | 1:4: \ | 1:4: \ | 1:4: \ | 1:4: \ | 1:4: \ | 1:4: \ | 1:4: \ | 1:4: \ | 1:4: \ | 1:4: \ | 1:4: \ | 1:4: \ | 1:4: \ | 1:4: \ | 1:4: \ | 1:4: \ | 1:4: \ | 1:4: \ | 1:4: \ | 1:4: \ | 1:4: \ | 1:4: \ | 1:4: \ | 1:4: \ | 1:4: \ | 1:4: \ | 1:4: \ | 1:4: \ | 1:4: \ | 1:4: \ | 1:4: \ | 1:4: \ | 1:4: \ | 1:4: \ | 1:4: \ | 1:4: \ | 1:4: \ | 1:4: \ | 1:4: \ | 1:4: \ | 1:4: \ | 1:4: \ | 1:4: \ | 1:4: \ | 1:4: \ | 1:4: \ | 1:4: \ | 1:4: \ | 1:4: \ | 1:4: \ | 1:4: \ | 1:4: \ | 1:4: \ | 1:4: \ | 1:4: \ | 1:4: \ | 1:4: \ | 1:4: \ | 1:4: \ | 1:4: \ | 1:4: \ | 1:4: \ | 1:4: \ | 1:4: \ | 1:4: \ | 1:4: \ | 1:4: \ | 1:4: \ | 1:4: \ | 1:4: \ | 1:4: \ | 1:4: \ | 1:4: \ | 1:4: \ | 1:4: \ | 1:4: \ | 1:4: \ | 1:4: \ | 1:4: \ | 1:4: \ | 1:4: \ | 1:4: \ | 1:4: \ | 1:4: \ | 1:4: \ | 1:4: \ | 1:4: \ | 1:4: \ | 1:4: \ | 1:4: \ | 1:4: \ | 1:4: \ | 1:4: \ | 1:4: \ | 1:4: \ | 1:4: \ | 1:4: \ | 1:4: \ | 1:4: \ | 1:4: \ | 1:4: \ | 1:4: \ | 1:4: \ | 1:4: \ | 1:4: \ | 1:4: \ | 1:4: \ | 1:4: \ | 1:4: \ | 1:4: \ | 1:4: \ | 1:4: \ | 1:4: \ | 1:4: \ | 1:4: \ | 1:4: \ | 1:4: \ | 1:4: \ | 1:4: \ | 1:4: \ |$



```
1:4: ....\penalty[line][16=1,17=1,47=1] 10000
1:4: ....\glue[parfill][16=1,17=1,47=1] 0.0pt plus 1.0fil
1:4: ....\glue[right][16=1,17=1,47=1] 0.0pt
1:4: ....\glue[right hang][16=1,17=1,47=1] 0.0pt
1:4: ..\glue[par][16=1,17=1,47=1] 5.44995pt plus 1.81665pt minus 1.81665pt
1:4: ..\glue[baseline][16=1,17=1,47=1] 6.79396pt
1:4: ..\hbox[line][16=1,17=1,47=1], width 483.69687, height 7.59766, depth 0.1416, glue 455.40097fil, direction l2r
1:4: ...\list
1:4: ....\glue[left hang][16=1,17=1,47=1] 0.0pt
1:4: ....\glue[left][16=1,17=1,47=1] 0.0pt
1:4: ....\glue[parfillleft][16=1,17=1,47=1] 0.0pt
1:4: ....\par[newgraf][16=1,17=1,47=1], hangafter 1, hsize 483.69687, pretolerance 100, tolerance 3000, adjdemer-
its 10000, linepenalty 10, doublehyphendemerits 10000, finallyphendemerits 5000, clubpenalty 2000, widowpenalty
2000, brokenpenalty 100, emergencystretch 12.0, parfillskip 0.0pt plus 1.0fil, hyphenationmode 499519
1:4: ....\glue[indent][16=1,17=1,47=1] 0.0pt
1:4: .... \text{ [glyph[32768][16=1,17=1,47=1], language (n=1,l=2,r=3), hyphenation mode 499519, options 128, font < 30: 1.4: .... \text{ [glyph[32768][16=1,17=1,47=1], language (n=1,l=2,r=3), hyphenation mode 499519, options 128, font < 30: 1.4: .... \text{ [glyph[32768][16=1,17=1,47=1], language (n=1,l=2,r=3), hyphenation mode 499519, options 128, font < 30: 1.4: .... \text{ [glyph[32768][16=1,17=1,47=1], language (n=1,l=2,r=3), hyphenation mode 499519, options 128, font < 30: 1.4: .... \text{ [glyph[32768][16=1,17=1,47=1], language (n=1,l=2,r=3), hyphenation mode 499519, options 128, font < 30: 1.4: .... \text{ [glyph[32768][16=1,17=1,47=1], language (n=1,l=2,r=3), hyphenation mode 499519, options 128, font < 30: 1.4: ... \text{ [glyph[32768][16=1,17=1,47=1], language (n=1,l=2,r=3), hyphenation mode 499519, options 128, font < 30: 1.4: ... \text{ [glyph[32768][16=1,17=1,47=1], language (n=1,l=2,r=3), hyphenation mode 499519, options 128, font < 30: 1.4: ... \text{ [glyph[32768][16=1,17=1,47=1], language (n=1,l=2,r=3), hyphenation mode 499519, options 128, font < 30: 1.4: ... \text{ [glyph[32768][16=1,17=1,47=1], language (n=1,l=2,r=3), hyphenation mode 499519, options 128, font < 30: 1.4: ... \text{ [glyph[32768][16=1,17=1,47=1], language (n=1,l=2,r=3), hyphenation mode 499519, options 128, font < 30: 1.4: ... \text{ [glyph[32768][16=1,17=1,47=1], language (n=1,l=2,r=3), hyphenation mode 499519, options 128, font < 30: 1.4: ... \text{ [glyph[32768][16=1,17=1,47=1], language (n=1,l=2,r=3), hyphenation mode 499519, options 128, font < 30: 1.4: ... \text{ [glyph[32768][16=1,17=1,47=1], language (n=1,l=2,r=3), hyphenation mode 499519, options 128, font < 30: 1.4: ... \text{ [glyph[32768][16=1,17=1,47=1], language (n=1,l=2,r=3), hyphenation mode 499519, options 128, font < 30: 1.4: ... \text{ [glyph[32768][16=1,17=1,47=1], language (n=1,l=2,r=3), hyphenation mode 499519, hyphen
DejaVuSerif @ 10.0pt>, glyph U+00006C l
1:4: .... \ | 1:4: .... \ | 1:4: .... \ | 1:4: .... \ | 1:4: .... \ | 1:4: .... \ | 1:4: .... \ | 1:4: .... \ | 1:4: .... \ | 1:4: .... \ | 1:4: .... \ | 1:4: .... \ | 1:4: .... \ | 1:4: .... \ | 1:4: .... \ | 1:4: .... \ | 1:4: .... \ | 1:4: .... \ | 1:4: .... \ | 1:4: .... \ | 1:4: .... \ | 1:4: .... \ | 1:4: .... \ | 1:4: .... \ | 1:4: .... \ | 1:4: .... \ | 1:4: .... \ | 1:4: .... \ | 1:4: .... \ | 1:4: .... \ | 1:4: .... \ | 1:4: .... \ | 1:4: .... \ | 1:4: .... \ | 1:4: .... \ | 1:4: .... \ | 1:4: .... \ | 1:4: .... \ | 1:4: .... \ | 1:4: .... \ | 1:4: .... \ | 1:4: .... \ | 1:4: .... \ | 1:4: .... \ | 1:4: .... \ | 1:4: .... \ | 1:4: .... \ | 1:4: .... \ | 1:4: .... \ | 1:4: .... \ | 1:4: .... \ | 1:4: .... \ | 1:4: .... \ | 1:4: .... \ | 1:4: .... \ | 1:4: .... \ | 1:4: .... \ | 1:4: .... \ | 1:4: .... \ | 1:4: .... \ | 1:4: .... \ | 1:4: .... \ | 1:4: .... \ | 1:4: .... \ | 1:4: .... \ | 1:4: .... \ | 1:4: .... \ | 1:4: .... \ | 1:4: .... \ | 1:4: .... \ | 1:4: .... \ | 1:4: .... \ | 1:4: .... \ | 1:4: .... \ | 1:4: .... \ | 1:4: .... \ | 1:4: .... \ | 1:4: .... \ | 1:4: .... \ | 1:4: .... \ | 1:4: .... \ | 1:4: .... \ | 1:4: .... \ | 1:4: .... \ | 1:4: .... \ | 1:4: .... \ | 1:4: .... \ | 1:4: .... \ | 1:4: .... \ | 1:4: .... \ | 1:4: .... \ | 1:4: .... \ | 1:4: .... \ | 1:4: .... \ | 1:4: .... \ | 1:4: .... \ | 1:4: .... \ | 1:4: .... \ | 1:4: .... \ | 1:4: .... \ | 1:4: .... \ | 1:4: .... \ | 1:4: .... \ | 1:4: .... \ | 1:4: .... \ | 1:4: .... \ | 1:4: .... \ | 1:4: .... \ | 1:4: .... \ | 1:4: .... \ | 1:4: .... \ | 1:4: .... \ | 1:4: .... \ | 1:4: .... \ | 1:4: .... \ | 1:4: .... \ | 1:4: .... \ | 1:4: .... \ | 1:4: .... \ | 1:4: .... \ | 1:4: .... \ | 1:4: .... \ | 1:4: .... \ | 1:4: .... \ | 1:4: .... \ | 1:4: .... \ | 1:4: .... \ | 1:4: .... \ | 1:4: .... \ | 1:4: .... \ | 1:4: .... \ | 1:4: .... \ | 1:4: .... \ | 1:4: .... \ | 1:4: .... \ | 1:4: .... \ | 1:4: .... \ | 1:4: .... \ | 1:4: .... \ | 1:4: .... \ | 1:4: .... \ | 1:4: .... \ | 1:4: .... \ | 1:4: .... \ | 1:4: .... \ | 1:4: .... \ | 
DejaVuSerif @ 10.0pt>, glyph U+000069 i
1:4: .... \cdot [16:1.76] = 1.47 = 1,17 = 1,47 = 1,18 = 1.47 = 1,18 = 1.47 = 1,18 = 1.47 = 1,18 = 1.47 = 1,18 = 1.47 = 1,18 = 1.47 = 1,18 = 1.47 = 1,18 = 1.47 = 1,18 = 1.47 = 1,18 = 1.47 = 1,18 = 1.47 = 1,18 = 1.47 = 1,18 = 1.47 = 1,18 = 1.47 = 1,18 = 1.47 = 1,18 = 1.47 = 1,18 = 1.47 = 1,18 = 1.47 = 1,18 = 1.47 = 1,18 = 1.47 = 1,18 = 1.47 = 1,18 = 1.47 = 1,18 = 1.47 = 1,18 = 1.47 = 1,18 = 1.47 = 1,18 = 1.47 = 1,18 = 1.47 = 1,18 = 1.47 = 1,18 = 1.47 = 1.47 = 1,18 = 1.47 = 1.47 = 1.47 = 1.47 = 1.47 = 1.47 = 1.47 = 1.47 = 1.47 = 1.47 = 1.47 = 1.47 = 1.47 = 1.47 = 1.47 = 1.47 = 1.47 = 1.47 = 1.47 = 1.47 = 1.47 = 1.47 = 1.47 = 1.47 = 1.47 = 1.47 = 1.47 = 1.47 = 1.47 = 1.47 = 1.47 = 1.47 = 1.47 = 1.47 = 1.47 = 1.47 = 1.47 = 1.47 = 1.47 = 1.47 = 1.47 = 1.47 = 1.47 = 1.47 = 1.47 = 1.47 = 1.47 = 1.47 = 1.47 = 1.47 = 1.47 = 1.47 = 1.47 = 1.47 = 1.47 = 1.47 = 1.47 = 1.47 = 1.47 = 1.47 = 1.47 = 1.47 = 1.47 = 1.47 = 1.47 = 1.47 = 1.47 = 1.47 = 1.47 = 1.47 = 1.47 = 1.47 = 1.47 = 1.47 = 1.47 = 1.47 = 1.47 = 1.47 = 1.47 = 1.47 = 1.47 = 1.47 = 1.47 = 1.47 = 1.47 = 1.47 = 1.47 = 1.47 = 1.47 = 1.47 = 1.47 = 1.47 = 1.47 = 1.47 = 1.47 = 1.47 = 1.47 = 1.47 = 1.47 = 1.47 = 1.47 = 1.47 = 1.47 = 1.47 = 1.47 = 1.47 = 1.47 = 1.47 = 1.47 = 1.47 = 1.47 = 1.47 = 1.47 = 1.47 = 1.47 = 1.47 = 1.47 = 1.47 = 1.47 = 1.47 = 1.47 = 1.47 = 1.47 = 1.47 = 1.47 = 1.47 = 1.47 = 1.47 = 1.47 = 1.47 = 1.47 = 1.47 = 1.47 = 1.47 = 1.47 = 1.47 = 1.47 = 1.47 = 1.47 = 1.47 = 1.47 = 1.47 = 1.47 = 1.47 = 1.47 = 1.47 = 1.47 = 1.47 = 1.47 = 1.47 = 1.47 = 1.47 = 1.47 = 1.47 = 1.47 = 1.47 = 1.47 = 1.47 = 1.47 = 1.47 = 1.47 = 1.47 = 1.47 = 1.47 = 1.47 = 1.47 = 1.47 = 1.47 = 1.47 = 1.47 = 1.47 = 1.47 = 1.47 = 1.47 = 1.47 = 1.47 = 1.47 = 1.47 = 1.47 = 1.47 = 1.47 = 1.47 = 1.47 = 1.47 = 1.47 = 1.47 = 1.47 = 1.47 = 1.47 = 1.47 = 1.47 = 1.47 = 1.47 = 1.47 = 1.47 = 1.47 = 1.47 = 1.47 = 1.47 = 1.47 = 1.47 = 1.47 = 1.47 = 1.47 = 1.47 = 1.47 = 1.47 = 1.47 = 1.47 = 1.47 = 1.47 = 1.47 = 1.47 = 1.47 = 1.47 = 1.47 = 1.47 = 1.47 = 1.47 = 1.47 = 1.47 = 1.47 = 1.47 = 1.47 = 1.47 = 1.47
DejaVuSerif @ 10.0pt>, glyph U+00006E n
1:4: .... \text{ [glyph[32768][16=1,17=1,47=1], language (n=1,l=2,r=3), hyphenation mode 499519, options 128, font <30: language (n=1,l=2,r=3), hyphenation mode 499519, options 128, font <30: language (n=1,l=2,r=3), hyphenation mode 499519, options 128, font <30: language (n=1,l=2,r=3), hyphenation mode 499519, options 128, font <30: language (n=1,l=2,r=3), hyphenation mode 499519, options 128, font <30: language (n=1,l=2,r=3), hyphenation mode 499519, options 128, font <30: language (n=1,l=2,r=3), hyphenation mode 499519, options 128, font <30: language (n=1,l=2,r=3), hyphenation mode 499519, options 128, font <30: language (n=1,l=2,r=3), hyphenation mode 499519, options 128, font <30: language (n=1,l=2,r=3), hyphenation mode 499519, options 128, font <30: language (n=1,l=2,r=3), hyphenation mode 499519, options 128, font <30: language (n=1,l=2,r=3), hyphenation mode 499519, options 128, font <30: language (n=1,l=2,r=3), hyphenation mode 499519, options 128, font <30: language (n=1,l=2,r=3), hyphenation mode 499519, hyphenation mod
DejaVuSerif @ 10.0pt>, glyph U+000065 e
1:4: ....\glue[space][16=1,17=1,47=1] 3.17871pt plus 1.58936pt minus 1.05957pt, font 30
1:4: .... \text{ [q] yph [} 32768 \text{ ]} [16=1,17=1,47=1], language (n=1,l=2,r=3), hyphenation mode 499519, options 128, font <30:
DejaVuSerif @ 10.0pt>, glyph U+000032 2
1:4: ....\penalty[line][16=1,17=1,47=1] 10000
```

The LuaTEX engine provides hooks for Lua code at nearly every reasonable point in the process: collecting content, hyphenating, applying font features, breaking into lines, etc. This means that you can overload TEX's natural behaviour, which still is the benchmark. When we refer to 'callbacks' we means these hooks. The TEX engine itself is pretty well optimized but when you kick in much Lua code, you will notices that performance drops. Don't blame and bother the authors with performance issues. In ConTEXt over 50% of the time can be spent in Lua, but so far we didn't get many complaints about efficiency. Adding more callbacks makes no sense, also because at some point the performance hit gets too large. There are plenty of ways to achieve goals. For that reason: take remarks about LuaTEX, features, potential, performance etc. with a natural grain of salt.

1:4:\glue[parfill][16=1,17=1,47=1] 0.0pt plus 1.0fil

1:4:\glue[right][16=1,17=1,47=1] 0.0pt 1:4:\glue[right hang][16=1,17=1,47=1] 0.0pt

Where plain TEX is basically a basic framework for writing a specific style, macro packages like ConTEXt and LATEX provide the user a whole lot of additional tools to make documents look good. They hide the dirty details of font management, language support, turning structure into typeset results, wrapping pages, including images, and so on. You should be aware of the fact that when you hook in your own code to manipulate lists, this can interfere with the macro package that you use. Each successive step expects a certain result and if you mess around to much, the engine eventually might bark and quit. It can even crash, because testing everywhere for what users can do wrong is no real option.

When you read about nodes in the following chapters it's good to keep in mind what commands relate to them. Here are a few:

| COMMAND | NODE | EXPLANATION | |
|----------------|-------|--|--|
| \hbox | hlist | horizontal box | |
| \vbox | vlist | vertical box with the baseline at the bottom | |
| \vtop | vlist | vertical box with the baseline at the top | |
| \hskip | glue | horizontal skip with optional stretch and shrink | |
| \vskip | glue | vertical skip with optional stretch and shrink | |
| \kern | kern | horizontal or vertical fixed skip | |
| \discretionary | disc | hyphenation point (pre, post, replace) | |
| \char | glyph | a character | |
| \hrule | rule | a horizontal rule | |
| \vrule | rule | a vertical rule | |
| \textdirection | dir | a change in text direction | |

Whatever we feed into T_EX at some point becomes a token which is either interpreted directly or stored in a linked list. A token is just a number that encodes a specific command (operator) and some value (operand) that further specifies what that command is supposed to do. In addition to an interface to nodes, there is an interface to tokens, as later chapters will demonstrate.

Text (interspersed with macros) comes from an input medium. This can be a file, token list, macro body cq. arguments, some internal quantity (like a number), Lua, etc. Macros get expanded. In the process T_EX can enter a group. Inside the group, changes to registers get saved on a stack, and restored after leaving the group. When conditionals are encountered, another kind of nesting happens, and again there is a stack involved. Tokens, expansion, stacks, input levels are all terms used in the next chapters. Don't worry, they loose their magic once you use T_EX a lot. You have access to most of the internals and when not, at least it is possible to query some state we're in or level we're at.

When we talk about pack(ag)ing it can mean two things. When TEX has consumed some tokens that represent text they are added to the current list. When the text is put into a so called \hbox (for instance a line in a paragraph) it (normally) first gets hyphenated, next ligatures are build, and finally kerns are added. Each of these stages can be overloaded using Lua code. When these three stages are finished, the dimension of the content is calculated and the box gets its width, height and depth. What happens with the box depends on what macros do with it.

The other thing that can happen is that the text starts a new paragraph. In that case some information is stored in a leading par node. Then indentation is appended and the paragraph ends with some glue. Again the three stages are applied but this time afterwards, the long line is broken into lines and the result is either added to the content of a box or to the main vertical list (the running text so to say). This is called par building. At some point TEX decides that enough is enough and it will trigger the page builder. So, building is another concept we will encounter. Another example of a builder is the one that turns an intermediate math list into something typeset.

Wrapping something in a box is called packing. Adding something to a list is described in terms of contributing. The more complicated processes are wrapped into builders. For now this should be enough to enable you to understand the next chapters. The text is not as enlightening and entertaining as Don Knuths books, sorry.



2 Differences with LuaT_EX

As LuaMetaTEX is a leaner and meaner LuaTEX. This means that substantial parts and dependencies are gone: quite some font code, all backend code with related frontend code and of course image and font inclusion. There is also new functionality which makes for less lean but in the end we still have less, also in terms of dependencies. This chapter will discuss what is gone. We start with the primitives that were dropped.

fonts \letterspacefont \copyfont \expandglyphsinfont \ignoreligaturesin-

font \tagcode \leftghost \rightghost

backend \dviextension \dvivariable \dvifeedback \pdfextension \pdfvariable

\pdffeedback \dviextension \draftmode \outputmode

dimensions \pageleftoffset \pagerightoffset \pagebottomoffset

\pageheight \pagewidth

resources \saveboxresource \useboxresource \lastsavedboxresourceindex \saveim-

ageresource \useimageresource \lastsavedimageresourceindex \last-

savedimageresourcepages

positioning \savepos \lastxpos \lastypos

directions \textdir\linedir\mathdir\pardir\pagedir\bodydir\pagedirection

\bodydirection

randomizer \randomseed \setrandomseed \normaldeviate \uniformdeviate

utilities \synctex

extensions \latelua \latelua function \openout \write \closeout \openin \read

\readline \closein \ifeof

control \suppressfontnotfounderror\suppresslongerror\suppressprimitiveer-

ror \suppressmathparerror \suppressifcsnameerror \suppressoutererror

\mathoption

system \primitive \ifprimitive \formatname

ignored \long \outer \mag

The resources and positioning primitives are actually useful but can be defined as macros that (via Lua) inject nodes in the input that suit the macro package and backend. The three-letter direction primitives are gone and the numeric variants are now leading. There is no need for page and body related directions and they don't work well in LuaTEX anyway. We only have two directions left. Because we can hook in Lua functions that get information about what is expected (consumer or provider) there are plenty possibilities for adding functionality using this scripting langauge.

The primitive related extensions were not that useful and reliable so they have been removed. There are some new variants that will be discussed later. The \outer and \long prefixes are gone as they don't make much sense nowadays and them becoming dummies opened the way to something new: control sequence properties that permit protection against as well as controlled overloading of definitions. I don't think that $(ConT_EXt)$ users will notice these prefixes being gone. The definition and parsing related \suppress.. features are now default and can't be changed so related primitives are gone.

The \shipout primitive does no ship out but just erases the content of the box unless of course

that has happened already in another way. A macro package should implement its own backend and related shipout. Talking of backend, the extension primitives that relate to backends can be implemented as part of a backend design using generic whatsits. There is only one type of whatsit now. In fact we're now closer to original TEX with respect to the extensions.

The img library has been removed as it's rather bound to the backend. The slunicode library is also gone. There are some helpers in the string library that can be used instead and one can write additional Lua code if needed. There is no longer a pdf backend library but we have an up to date pdf parsing library on board.

In the node, tex and status library we no longer have helpers and variables that relate to the backend. The LuaMetaTEX engine is in principle dvi and pdf unaware. There are, as mentioned, only generic whatsit nodes that can be used for some management related tasks. For instance you can use them to implement user nodes. More extensive status information is provided in the overhauled status library. All libraries have additional functionality and names of functions have been normalized (for as far as possible).

The margin kern nodes are gone and we now use regular kern nodes for them. As a consequence there are two extra subtypes indicating the injected left or right kern. The glyph field served no real purpose so there was no reason for a special kind of node.

The kpse library is no longer built-in, but one can use an external kpse library, assuming that it is present on the system, because the engine has a so called optional library interface to it. Because there is no backend, quite some file related callbacks could go away. The following file related callbacks remained (till now):

```
find write file find format file open data file
```

The callbacks related to errors are changed:

```
intercept_tex_error intercept_lua_error
show error message show warning message
```

There is a hook that gets called when one of the fundamental memory structures gets reallocated.

```
trace_memory
```

When you use the overload protect mechanisms, a callback can be plugged in to handle exceptions:

```
handle overload
```

The (job) management hooks are kept:

```
process_jobname
start_run stop_run wrapup_run
pre_dump
start_file stop_file
```

Because we use a more generic whatsit model, there is a new callback:

```
show whatsit
```



Because tracing boxes now reports a lot more information, we have a plug in for detail:

get attribute

Being the core of extensibility, the typesetting callbacks of course stayed. This is what we ended up with:

append_to_vlist_filter, begin_paragraph, build_page_insert, buildpage_filter, contribute_filter, define_font, find_format_file, find_log_file, get_attribute, glyph_run, handle_overload, hpack_filter, hpack_quality, hyphenate, insert_par, intercept_lua_error, intercept_tex_error, kerning, ligaturing, linebreak_filter, make_extensible, missing_character, mlist_to_hlist, open_data_file, paragraph_context, post_linebreak_filter, pre_dump, pre_linebreak_filter, pre_output_filter, process_jobname, register_extensible, show_error_message, show_lua_call, show_warning_message, show_whatsit, start_file, start_run, stop_file, stop_run, trace_memory, vpack_filter, vpack_quality, wrapup_run

As in LuaTEX font loading happens with the following callback. This time it really needs to be set because there is no built-in font loader.

define font

There are all kinds of subtle differences in the implementation, for instance we no longer intercept \ast and & as these were already replaced long ago in $T_E\!X$ engines by command line options. Talking of options, only a few are left. All input goes via Lua, even the console. One can program a terminal if needed.

We took our time for reaching a stable state in LuaTeX. Among the reasons is the fact that most was experimented with in ConTeXt, which we can adapt to the engine as we go. It took many years to decide what to keep and how to do things. Of course there are places when things can be improved but that most likely only happens in LuaMetaTeX. Contrary to what is sometimes suggested, the LuaTeX-ConTeXt MkIV combination (assuming matched versions) has been quite stable. It made no sense otherwise. Most ConTeXt functionality didn't change much at the user level. Of course there have been issues, as is natural with everything new and beta, but we have a fast update cycle.

The same is true for LuaMetaTeX and ConTeXt LMTX: it can be used for production as usual and in practice ConTeXt users tend to use the beta releases, which proves this. Of course, if you use low level features that are experimental you're on your own. Also, as with LuaTeX it might take many years before a long term stable is defined. The good news is that, when the source code has become part of the ConTeXt distribution, there is always a properly working, more or less long term stable, snapshot.

The error reporting subsystem has been redone quite a bit but is still fundamentally the same. We don't really assume interactive usage but if someone uses it, it might be noticed that it is not possible to backtrack or inject something. Of course it is no big deal to implement all that in Lua if needed. It removes a system dependency and makes for a bit cleaner code. In ConTEXt we quit on an error simply because one has to fix source anyway and runs are fast enough. Logging provides more detail and new primitives can be used to prevent clutter in tracing (the more complex a macro package becomes, the more extreme tracing becomes).



There are new primitives as well as some extensions to existing primitive functionality. These are described in following chapters but there might be hidden treasures in the binary. If you locate them, don't automatically assume them to stay, some might be part of experiments! There are for instance a few csname related definers, we have integer and dimension constants, the macro argument parser can be brought in tolerant mode, the repertoire of conditionals has been extended, some internals can be controlled (think of normalization of lines, hyphenation etc.), and macros can be protected against user overload. Not all is discussed in detail in this manual but there are introductions in the $ConT_EXt$ distribution that explain them. But the T_EX kernel is of course omnipresent.

The following primitives are available in $\text{LuaT}_{E\!X}$ but not in $\text{LuaMetaT}_{E\!X}$. Some of these are emulated in $\text{ConT}_{E\!X}$ t.

automatichyphenmode

bodydir

bodydirection

boxdir

breakafterdirmode

closein closeout

compoundhyphenmode

copyfont draftmode dviextension dvifeedback dvivariable eTeXVersion

eTeXglueshrinkorder eTeXgluestretchorder

eTeXminorversion eTeXrevision eTeXversion

expandglyphsinfont

fixupboxesmode glyphdimensionsmode

hoffset

hyphenationbounds hyphenpenaltymode

ifeof

ifprimitive

ignoreligaturesinfont
immediateassigned
immediateassignment

insertht

 ${\tt lastsavedboxresourceindex}$

lastsavedimageresourceindex lastsavedimageresourcepages lastxpos lastypos

latelua

lateluafunction

leftghost

letterspacefont

linedir
mag
mathdir
mathoption
nokerns
noligs
nolocaldirs
nolocalwhatsits

normaldeviate

openin openout outputmode

pagebottomoffset

pagedir

pagedirection pageheight pageleftoffset pagerightoffset pagetopoffset pagewidth

pardir

pdfextension pdffeedback pdfvariable primitive randomseed

read readline



rightghost suppressprimitiveerror

saveboxresource synctex saveimageresource tagcode savepos textdir

setrandomseed tracingscantokens shapemode uniformdeviate special useboxresource suppressfontnotfounderror useimageresource

suppressifcsnameerrorvoffsetsuppresslongerrorwrite

suppressmathparerror
suppressoutererror

The following primitives are available in LuaMetaTEX only. At some point in time some might be added to LuaTEX.

UUskewed Umathstackvariant

UUskewedwithdelims Umathsubscriptvariant Uabove Umathsuperscriptvariant

Uabovewithdelims Umathtopaccentvariant
Uatop Umathunderdelimitervariant

Uatopwithdelims
Umathunderlinevariant
Umathunderlinevariant

Umathaccentbaseheight Umathvextensiblevariant

Umathaccentvariant Umathvoid
Umathadapttoleft Unosubprescript
Umathadapttoright Unosuperprescript

Umathbotaccentvariant Uover

Umathclass Uoverwithdelims

Umathdegreevariant Ustyle

Umathdelimiterovervariant
Umathdelimiterundervariant
Umathdenominatorvariant
Umathfractionvariant
Umathfractionvariant
Umathhextensiblevariant
Usuperprescript
adjustspacingshrink
adjustspacingstep
adjustspacingstretch

Umathlimits afterassigned Umathnoaxis aftergrouped

Umathnolimits aliased

Umathopenupdepth atendofgroup
Umathopenupheight automigrationmode
Umathoverdelimitervariant beginlocalcontrol
Umathoverlayaccentvariant beginsimplegroup

Umathoverlinevariant boxattribute
Umathphantom boxorientation

Umathradicalvariant boxtotal
Umathspacebeforescript boxxmove

Umathspacebeforescript boxxmove Umathspacingmode boxxoffset boxymove ifdimval boxyoffset ifempty defcsname ifflags dimensiondef ifhastok edefcsname ifhastoks endsimplegroup ifhasxtoks enforced ifinsert everytab ifmathparameter

expand ifmathstyle expandafterpars ifnumval expandafterspaces ifparameter expandcstoken ifparameters expandtoken ifrelax

fontspecifiedname iftok ignor

fontspecifiedsize ignorearguments
frozen ignorepars
futuredef immutable
futureexpand insertbox
futureexpandis insertcopy
futureexpandisap insertdepth
adefcsname insertdistance

gdefcsnameinsertdistancegletcsnameinsertheightglettonothinginsertheightsgluespecdefinsertlimitglyphinsertmode

glyphdatafield insertmultiplier
glyphoptions insertprogress
glyphscale insertunbox
glyphscriptfield insertuncopy

glyphscriptscale insertwidth
glyphscriptscriptscale instance
glyphstatefield integerdef
glyphtextscale lastarguments
glyphyoffsot lastarguments

glyphxoffset lastchkdim
glyphxscale lastchknum
glyphyoffset lastnodesubtype

glyphyscale letcsname hccode letfrozen hyphenationmode letprotected

ifarguments lettonothing
ifboolean linepar
ifchkdim localcontrol
ifchknum localcontrolled

ifcmpdimmathscaleifcmpnummeaningfullifcstokmeaningless

| mugluespecdef | swapcsvalues |
|-------------------|--------------------|
| mutable | thewithoutunit |
| noaligned | thewithproperty |
| norelax | todimension |
| normalizelinemode | tointeger |
| numericscale | tokenized |
| ordlimits | tolerant |
| orelse | toscaled |
| orunless | tracingalignments |
| overloaded | tracinghyphenation |
| overloadmode | tracinglevels |
| overshoot | tracingmath |
| parametercount | undent |
| parattr | unhpack |
| parfillleftskip | unletfrozen |
| permanent | unletprotected |
| scaledfontdimen | unvpack |
| shownodedetails | wrapuppar |
| snapshotpar | xdefcsname |
| supmarkmode | |

As part of a bit more consistency some function names also changed. Names with an $_$ got that removed (as that was the minority). It's easy to provide a back mapping if needed (just alias the functions).

Todo: only mention the $LuaT_{E}X$ ones.

| LIBRARY | OLD NAME | NEW NAME | COMMENT |
|----------|-------------------|------------------|----------------|
| language | clear_patterns | clearpatterns | |
| | clear_hyphenation | clearhyphenation | |
| mplib | italcor | italic | |
| | pen_info | peninfo | |
| | solve_path | solvepath | |
| texio | write_nl | writenl | old name stays |
| node | protect_glyph | protectglyph | |
| | protect_glyphs | protectglyphs | |
| | unprotect_glyph | unprotectglyph | |
| | unprotect_glyphs | unprotectglyphs | |
| | end_of_math | endofmath | |
| | mlist_to_hlist | mlisttohlist | |
| | effective_glue | effectiveglue | |
| | has_glyph | hasglyph | |
| | first_glyph | firstglyph | |
| | has_field | hasfield | |
| | copy_list | copylist | |
| | flush_node | flushnode | |
| | flush_list | flushlist | |

| | insert before | insertbefore |
|-------|-----------------|----------------|
| | insert after | insertafter |
| | last node | lastnode |
| | is zero glue | iszeroglue |
| | make extensible | makeextensible |
| | uses font | usesfont |
| | is_char | ischar |
| | is_direct | isdirect |
| | is_glyph | isglyph |
| | is_node | isnode |
| token | scan_keyword | scankeyword |
| | scan_keywordcs | scankeywordcs |
| | scan_int | scanint |
| | scan_real | scanreal |
| | scan_float | scanfloat |
| | scan_dimen | scandimen |
| | scan_glue | scanglue |
| | scan_toks | scantoks |
| | scan_code | scancode |
| | scan_string | scanstring |
| | scan_argument | scanargument |
| | scan_word | scanword |
| | scan_csname | scancsname |
| | scan_list | scanlist |
| | scan_box | scanbox |

It's all part of trying to make the code base consistent but it is sometimes a bit annoying. However, that's why we develop this engine independent of the $LuaT_EX$ code base. It's anyway a change that has been on my todo list for quite a while because those inconsistencies annoyed me.

3 The original engines

3.1 The merged engines

3.1.1 The rationale

The first version of Lua T_EX , made by Hartmut after we discussed the possibility of an extension language, only had a few extra primitives and it was largely the same as pdf T_EX . It was presented to the public in 2005. As part of the Oriental T_EX project, Taco merged some parts of Aleph into the code and some more primitives were added. Then we started more fundamental experiments. After many years, when the engine had become more stable, the decision was made to clean up the rather hybrid nature of the program. This means that some primitives were promoted to core primitives, often with a different name, and that others were removed. This also made it possible to start cleaning up the code base, which showed decades of stepwise additions to original T_EX . In chapter 5 we discuss some new primitives, here we will cover most of the adapted ones.

During more than a decade stepwise new functionality was added and after 10 years the more of less stable version 1.0 was presented. But we continued and after some 15 years the LuaMetaTeX follow up entered its first testing stage. But before details about the engine are discussed in successive chapters, we first summarize where we started from. Keep in mind that in LuaMetaTeX we have a bit less than in LuaTeX, so this section differs from the one in the LuaTeX manual.

Besides the expected changes caused by new functionality, there are a number of not-so-expected changes. These are sometimes a side-effect of a new (conflicting) feature, or, more often than not, a change necessary to clean up the internal interfaces. These will also be mentioned.

Again we stress that this is not a T_EX manual, nor a tutorial. If you are unfamiliar with T_EX first play a little with a macro package, take a look at the T_EX book, make yourself familiar with the concepts and macro language. That will likely take days and not hours. Also, many of the new concepts introduced in LuaT_EX and LuaMetaT_EX are explained in documents that come with the ConT_EXt distribution, articles and presentations. It doesn't pay of to repeat that here, especially not in a time when users often search instead of read from cover to cover.

3.1.2 Changes from T_EX 3.1415926...

Of course it all starts with traditional T_EX . Even if we started with $pdfT_EX$, most still comes from original Knuthian T_EX . But we divert a bit.

The current code base is written in C, not Pascal. The original web documentation is kept when possible and not wrapped in tagged comments. As a consequence instead of one large file plus change files, we now have multiple files organized in categories like tex, lua, languages, fonts, libraries, etc. There are some artifacts of the conversion to C, but these got (and get) removed stepwise. The documentation, which actually comes from the mix of engines (via so called change files), is a mix of what authors of the engines wove into the source, and most is of course from Don Knuths original. In LuaMetaTeX we try to stay as



close as possible to the original so that the documentation of the fundamentals behind T_EX by Don Knuth still applies. However, because we use C, some documentation is a bit off. Also, most global variables are now collected in structures, but the original names and level of abstraction were mostly kept. On the other hand, opening up had its impact on the code, so that makes some documentation a bit off too. Adapting that all will take time.

- See chapter 7 for many small changes related to paragraph building, language handling and hyphenation. The most important change is that adding a brace group in the middle of a word (like in of{}fice) does not prevent ligature creation. Also, the hyphenation, ligature building and kerning has been split so that we can hook in alternative or extra code wherever we like. There are various options to control discretionary injection and related penalties are now integrated in these nodes. Language information is now bound to glyphs. The number of languages in LuaMetaTeX is smaller than in LuaTeX. Control over discretionaries is more granular and now managed by less variables.
- There is no pool file, all strings are embedded during compilation. This also removed some memory constraints. We kept token and node memory management because it is convenient and efficient but parts were reimplemented in order to remove some constraints. Token memory management is largely the same. All the other large memory structures, like those related to nesting, the save stack, input levels, the hash table and table of equivalents, etc. now all start out small and are enlarged when needed, where maxima are controlled in the usual way. In principle the initial memory footprint is smaller while at the same time we can go real large. Because we have wide memory words some data (arrays) used for housekeeping could be reorganized a bit.
- ► The specifier plus 1 filll does not generate an error. The extra 'l' is simply typeset.
- ► The upper limit to \endlinechar and \newlinechar is 127.
- ▶ Because the backend is not built-in, the magnification (\mag) primitive is gone. A shipout just discards the content of the given box. The write related primitives have to be implemented in the used macro package using Lua. None of the pdfTFX derived primitives is present.
- Because there is no font loader, a Lua variant is free to either support or not the Omega ofm file format. As there are hardly any such fonts it probably makes no sense. There is plenty of control over the way glyphs get treated and scaling of fonts and glyphs is also more dynamic.
- ► There is more control over some (formerly hard-coded) math properties. In fact, there is a whole extra bit of math related code because we need to deal with OpenType fonts. The math processing has been adapted to the new (dynamic) font and glyph scaling features.
- ► The \outer and \long prefixed are silently ignored. It is permitted to use \par in math.
- ► The lack of a backend means that some primitives related to it are not implemented. This is no big deal because it is possible to use the scanner library to implement them as needed, which depends on the macro package and backend.
- ► The math style related primitives can use numbers as well as symbolic names. There is some more (control over) math anyway, which is a side effect of supporting OpenType math.

3.1.3 Changes from ε -T_EX 2.2

Being the de-facto standard extension of course we provide the ε -TEX features, but with a few small adaptations.

- The $\epsilon\text{-TEX}$ functionality is always present and enabled so the prepended asterisk or -etex



- switch for iniT_FX is not needed.
- ► The T_EXXeT extension is not present, so the primitives \TeXXeTstate, \beginR, \beginL, \endR and \endL are missing. Instead we used the Omega/Aleph approach to directionality as starting point, albeit it has been changed quite a bit, so that we're probably not that far from T_EXXeT.
- Some of the tracing information that is output by ε - T_EX 's \tracingassigns and \tracingrestores is not there. Also keep in mind that tracing doesn't involve what Lua does.
- Register management in LuaMetaT_EX uses the Omega/Aleph model, so the maximum value is 65535 and the implementation uses a flat array instead of the mixed flat & sparse model from ε -T_EX.
- Because we have more nodes, conditionals, etc. the ε -TEX status related variables are adapted to LuaMetaTEX: we use different 'constants', but that should be no problem because any sane macro package uses abstraction.
- ► The \scantokens primitive is now using the same mechanism as Lua print-to-T_EX uses, which simplifies the code. There is a little performance hit but it will not be noticed in ConT_EXt, because we never use this primitive.
- Because we don't use change files on top of original T_EX , the integration of ε- T_EX functionality is bit more natural, code wise.
- ► The \readline primitive has to be implemented in Lua. This is a side effect of delegating all file io.
- Most of the code is rewritten but the original primitives are still tagged as coming from ε -T_FX.

3.1.4 Changes from pdfTEX 1.40

Because we want to produce pdf the most natural starting point was the popular pdfT_EX program. We inherit the stable features, dropped most of the experimental code and promoted some functionality to core LuaT_EX functionality which in turn triggered renaming primitives. However, as the backend was dropped, not that much from pdfT_EX is present any more. Basically all we now inherit from pdfT_EX is expansion and protrusion but even that has been adapted. So don't expect LuaMetaT_EX to be compatible.

- ► The experimental primitives \ifabsnum and \ifabsdim have been promoted to core primitives
- ► The primitives \ifincsname, \expanded and \quitvmode have become core primitives.
- As the hz (expansion) and protrusion mechanism are part of the core the related primitives \lpcode, \rpcode, \efcode, \leftmarginkern, \rightmarginkern are promoted to core primitives. The two commands \protrudechars and \adjustspacing control these processes.
- In LuaMetaTEX three extra primitives can be used to overload the font specific settings: \adjustspacingstep (max: 100), \adjustspacingstretch (max: 1000) and \adjustspacingshrink (max: 500).
- The hz optimization code has been partially redone so that we no longer need to create extra font instances. The front- and backend have been decoupled and the glyph and kern nodes carry the used values. In LuaTEX that made a more efficient generation of pdf code possible. It also resulted in much cleaner code. The backend code is gone, but of course the information is still carried around.



- ▶ When \adjustspacing has value 2, hz optimization will be applied to glyphs and kerns. When the value is 3, only glyphs will be treated. A value smaller than 2 disables this feature.
- When \protrudechars has a value larger than zero characters at the edge of a line can be made to hang out. A value of 2 will take the protrusion into account when breaking a paragraph into lines. A value of 3 will try to deal with right-to-left rendering; this is a still experimental feature.
- ► The pixel multiplier dimension \pxdimen has be inherited as core primitive.
- ► The primitive \tracingfonts is now a core primitive but doesn't relate to the backend.

3.1.5 Changes from Aleph RC4

In LuaTEX we took the 32 bit aspects and much of the directional mechanisms and merged it into the pdfTEX code base as starting point for further development. Then we simplified directionality, fixed it and opened it up. In LuaMetaTEX not that much of the later is left. We only have two horizontal directions. Instead of vertical directions we introduce an orientation model bound to boxes.

The already reduced-to-four set of directions now only has two members: left-to-right and right-to-left. They don't do much as it is the backend that has to deal with them. When paragraphs are constructed a change in horizontal direction is irrelevant for calculating the dimensions. So, basically most that we do is registering state and passing that on till the backend can do something with it.

Here is a summary of inherited functionality:

- The ^^ notation has been extended: after ^^^^ four hexadecimal characters are expected and after ^^^^^ six hexadecimal characters have to be given. The original TEX interpretation is still valid for the ^^ case but the four and six variants do no backtracking, i.e. when they are not followed by the right number of hexadecimal digits they issue an error message. Because ^^^ is a normal TEX case, we don't support the odd number of ^^^^ either.
- Glues *immediately after* direction change commands are not legal breakpoints. There is a bit more sanity testing for the direction state. This can be configured.
- The placement of math formula numbers is direction aware and adapts accordingly. Boxes carry directional information but rules don't.
- There are no direction related primitives for page and body directions. The paragraph, text and math directions are specified using primitives that take a number. The three letter codes are dropped.

3.1.6 Changes from standard web2c

The LuaMetaTEX codebase is not dependent on the web2c framework. The interaction with the file system and tds is up to Lua. There still might be traces but eventually the code base should be lean and mean. The MetaPost library is coded in cweb and in order to be independent from related tools, conversion to C is done with a Lua script ran by, surprise, LuaMetaTEX.

3.2 Implementation notes

3.2.1 Memory allocation

The single internal memory heap that traditional T_EX used for tokens and nodes is split into two separate arrays. Each of these will grow dynamically when needed. Internally a token or node is an index into these arrays. This permits for an efficient implementation and is also responsible for the performance of the core. All other data structures are mostly the same but managed dynamically too. Because we operate in a 64 bit world, the parallel table of equivalents needed for managing levels, is gone. Anyhow, the original documentation in T_EX The Program mostly applies!

3.2.2 Sparse arrays

The \mathcode, \delcode, \catcode, \sfcode, \lccode and \uccode (and the new \hjcode) tables are now sparse arrays that are implemented in C. They are no longer part of the T_EX 'equivalence table' and because each had 1.1 million entries with a few memory words each, this makes a major difference in memory usage. Performance is not really hurt by this.

The \catcode, \sfcode, \lccode, \uccode and \hjcode assignments don't show up when using the ε -TEX tracing routines \tracingassigns and \tracingrestores but we don't see that as a real limitation. It also saves a lot of clutter.

The glyph ids within a font are also managed by means of a sparse array as glyph ids can go up to index $2^{21} - 1$ but these are never accessed directly so again users will not notice this.

3.2.3 Simple single-character csnames

Single-character commands are no longer treated specially in the internals, they are stored in the hash just like the multiletter control sequences. This is a side effect of going Unicode and utf. Where using 256 slots in an array add no burden supporting the whole Unicode range is a waste of space. Therefore, also active characters are internally implemented as a special type of multi-letter control sequences that uses a prefix that is otherwise impossible to obtain.

The code that displays control sequences explicitly checks if the length is one when it has to decide whether or not to add a trailing space.

3.2.4 Binary file reading

All input now goes via Lua: files loaded with \input as well as files that are opened with \openin. Actually the later has to be implemented in terms of macros and Lua calls. This also means that compared to LuaT_FX the internal handling of input has been changed but users won't notice that.

Setting a callback is expected now. Although reading input natively using getc calls is more efficient, we now fetch lines from Lua, put them in a buffer and then pick successive bytes (keep in mind that we read utf) from that. The performance is quite ok, also because Lua is fast, todays



operating systems cache, and storage media have become very fast. Also, T_EX is spending more time messing around with what it has input than actually reading input.

3.2.5 Tabs and spaces

We conform to the way other T_EX engines handle trailing tabs and spaces. For decades trailing tabs and spaces (before a newline) were removed from the input but this behaviour was changed in September 2017 to only handle spaces. We are aware that this can introduce compatibility issues in existing workflows but because we don't want too many differences with upstream T_EX Live we just follow up on that patch (which is a functional one and not really a fix). It is up to macro packages maintainers to deal with possible compatibility issues and in LuaMeta T_EX they can do so via the callbacks that deal with reading from files.

The previous behaviour was a known side effect and (as that kind of input normally comes from generated sources) it was normally dealt with by adding a comment token to the line in case the spaces and/or tabs were intentional and to be kept. We are aware of the fact that this contradicts some of our other choices but consistency with other engines. We still stick to our view that at the log level we can (and might be) more incompatible. We already expose some more details anyway.

3.2.6 Logging

When detailed logging is enabled more detail is output with respect to what nodes are involved. This is a side effect of the core nodes having more detailed subtype information. The benefit of more detail wins from any wish to be byte compatible in the logging. One can always write additional logging in Lua.

The information that goes into the log file can be different from LuaTEX, and might even differ a bit more in the future. The main reason is that inside the engine we have more granularity, which for instance means that we output subtype and attribute related information when nodes are printed. Of course we could have offered a compatibility mode but it serves no purpose. Over time there have been many subtle changes to control logs in the TEX ecosystems so another one is bearable.

In a similar fashion, there is a bit different behaviour when T_EX expects input, which in turn is a side effect of removing the interception of * and & which made for cleaner code (quite a bit had accumulated as side effect of continuous adaptations in the T_EX ecosystems). There was already code that was never executed, simply as side effect of the way $LuaT_EX$ initializes itself (one needs to enable classes of primitives for instance). Keep in mind that over time system dependencies have been handles with T_EX change files, the web2c infrastructure, kpse features, compilation variables and flags, etc. In $LuaMetaT_EX$ we try to minimize all that.

3.2.7 Parsing

Token parsers have been upgraded for the sake of Lua, \csname handling has been extended, macro definitions can be more flexible so there code was adapted, more conditionals also brought some changes. But we build upon the (reorganized) TFX foundation so the basics can definitely



be recognized.

Because of interfacing in Lua the internal token and node organization has been normalized (read: we cannot cheat because all is kind of visible). On the one hand this can come with a performance penalty but that is more than compensated by extensions, optimized parsers and such. Still the fact that we are utf based (32 bit) makes the machinery slower than the 8 bit original. The reworked LuaMetaTeX engine is substantially faster than the LuaTeX predecessor.

The handling of conditionals has been adapted so that we can have flatter branches (\orelse cum suis). This again has some consequences for parsing. Because parsing alignments is rather interwoven in general parsing and expansion the handling of related primitives has been slightly adapted (also for the sake of Lua interfacing) and dealing with \noalign situations is a bit more convenient.

This are just a few of the adaptations and most of this happened stepwise with testing in the Con- T_EXt code base. It will be clear that LuaMeta T_EX is a quite different extension to the original. You're warned.



4 Using LuaMetaT_EX

4.1 Initialization

4.1.1 LuaMetaT_FX as a Lua interpreter

Although LuaMetaT_EX is primarily meant as a T_EX engine, it can also serve as a stand alone Lua interpreter. There are two ways to make LuaMetaT_EX behave like a standalone Lua interpreter:

- if a --luaonly option is given on the commandline, or
- if the only non-option argument (file) on the commandline has the extension lua or luc.

In this mode, it will set Lua's arg[0] to the found script name, pushing preceding options in negative values and the rest of the command line in the positive values, just like the Lua interpreter does.

LuaMetaTEX will exit immediately after executing the specified Lua script and is, in effect, a somewhat bulky stand alone Lua interpreter with a bunch of extra preloaded libraries. But we really want to keep the binary small, if possible below the 3MB which is okay for a script engine.

When no argument is given, LuaMeta T_EX will look for a Lua file with the same name as the binary and run that one when present. This makes it possible to use the engine as a stub. For instance, in $ConT_EX$ t a symlink from mtxrun to type luametatex will run the mtxrun.lua script when present in the same path as the binary itself

4.1.2 Other commandline processing

When the LuaMeta T_EX executable starts, it looks for the --lua command line option. If there is no --lua option, the command line is interpreted in a similar fashion as the other T_EX engines. All options are accepted but only some are understood by LuaMeta T_EX itself:

| COMMANDLINE ARGUMENT | EXPLANATION |
|----------------------|--|
| credits | display credits and exit |
| fmt=FORMAT | load the format file FORMAT |
| help | display help and exit |
| ini | be iniluatex, for dumping formats |
| jobname=STRING | set the job name to STRING |
| lua=FILE | load and execute a Lua initialization script |
| version | display version and exit |

There are less options than with LuaTEX, because one has to deal with them in Lua anyway. There are no options to enter a safer mode or control executing programs. This can easily be achieved with a startup Lua script.

Next the initialization script is loaded and executed. From within the script, the entire command line is available in the Lua table arg, beginning with arg[0], containing the name of the



executable. As consequence warnings about unrecognized options are suppressed.

Command line processing happens very early on. So early, in fact, that none of T_EX 's initializations have taken place yet. The Lua libraries that don't deal with T_EX are initialized early.

LuaMetaTEX allows some of the command line options to be overridden by reading values from the texconfig table at the end of script execution (see the description of the texconfig table later on in this document for more details on which ones exactly).

The value to use for \jobname is decided as follows:

- ► If --jobname is given on the command line, its argument will be the value for \jobname, without any changes. The argument will not be used for actual input so it need not exist. The --jobname switch only controls the \jobname setting.
- Otherwise, \jobname will be the name of the first file that is read from the file system, with any path components and the last extension (the part following the last .) stripped off.
- There is an exception to the previous point: if the command line goes into interactive mode (by starting with a command) and there are no files input via \everyjob either, then the \jobname is set to texput as a last resort.

So let's summarize this. The handling of what is called jobname is a bit complex. There can be explicit names set on the command line but when not set they can be taken from the texconfig table.

```
startup filename —lua a Lua file
startup jobname —jobname a TEX tex texconfig.jobname
startup dumpname —fmt a format file texconfig.formatname
```

These names are initialized according to --luaonly or the first filename seen in the list of options. Special treatment of & and * as well as interactive startup is gone but we still enter T_EX via an forced \input into the input buffer.¹

When we are in TEX mode at some point the engine needs a filename, for instance for opening a log file. At that moment the set jobname becomes the internal one and when it has not been set which internalized to jobname but when not set becomes texput. When you see a texput.log file someplace on your system it normally indicates a bad run.

When running on MS Windows the command line, filenames, environment variable access etc. internally uses the current code page but to the user is exposed as utf8. Normally users won't notice this.

There is an extra options --permitloadlib that needs to be given when you load external libraries via Lua. Although you could manage this via Lua itself in a startup script, the reason for having this as option is the wish for security (at some point that became a demand for Lua T_EX), so this might give an extra feeling of protection.

¹ This might change at some point into an explicit loading triggered via Lua.



4.2 Lua behaviour

4.2.1 The Lua version

We currently use Lua 5.4 and will follow developments of the language but normally with some delay. Therefore the user needs to keep an eye on (subtle) differences in successive versions of the language. Here is an example of one aspect.

Luas tostring function (and string.format) may return values in scientific notation, thereby confusing the T_EX end of things when it is used as the right-hand side of an assignment to a \dimen or \count. The output of these serializers also depend on the Lua version, so in Lua 5.3 you can get different output than from 5.2. It is best not to depend the automatic cast from string to number and vise versa as this can change in future versions.

4.2.2 Locales

In stock Lua, many things depend on the current locale. In LuaMeta T_EX , we can't do that, because it makes documents unportable. While LuaMeta T_EX is running if forces the following locale settings:

LC_CTYPE=C LC_COLLATE=C LC_NUMERIC=C

There is no way to change that as it would interfere badly with the often language specific conversions needed at the T_FX end.

4.3 Lua modules

Of course the regular Lua modules are present. In addition we provide the lpeg library by Roberto Ierusalimschy, This library is not Unicode-aware, but interprets strings on a byte-perbyte basis. This mainly means that lpeg.S cannot be used with utf8 characters that need more than one byte, and thus lpeg.S will look for one of those two bytes when matching, not the combination of the two. The same is true for lpeg.R, although the latter will display an error message if used with multibyte characters. Therefore lpeg.R('aä') results in the message bad argument #1 to 'R' (range must have two characters), since to lpeg, ä is two 'characters' (bytes), so aä totals three. In practice this is no real issue and with some care you can deal with Unicode just fine.

There are some more libraries present. These are discussed on a later chapter. For instance we embed luasocket but contrary to LuaTEX don't embed the related Lua code. An adapted version of luafilesystem is also included. There are more extensive math libraries and there are libraries that deal with encryption and compression. At some point some of these might become so called optional libraries (read: the handful that we provide interfaces for but that get loaded on demand).



4.4 Testing

For development reasons you can influence the used startup date and time. By setting the start_time variable in the texconfig table; as with other variables we use the internal name there. When Universal Time is needed, set the entry use_utc_time in the texconfig table.

In $ConT_EXt$ we provide the command line argument --nodates that does a bit more than disabling dates; it avoids time dependent information in the output file for instance.

5 Basic T_FX enhancements

5.1 Introduction

5.1.1 Primitive behaviour

From day one, LuaT_EX has offered extra features compared to the superset of pdfT_EX, which includes ε -T_EX, and Aleph. This has not been limited to the possibility to execute Lua code via \directlua, but LuaT_EX also adds functionality via new T_EX-side primitives or extensions to existing ones. The same is true for LuaMetaT_EX. Some primitives have luatex in their name and there will be no luametatex variants. This is because we consider LuaMetaT_EX to be LuaT_EX2⁺.

Contrary to the LuaTeX engine LuaMetaTeX enables all its primitives. You can clone (a selection of) primitives with a different prefix, like this:

```
\directlua { tex.enableprimitives('normal',tex.extraprimitives()) }
```

The extraprimitives function returns the whole list or a subset, specified by one or more keywords core, tex, etex or luatex. When you clone all primitives you can also do this:

```
\directlua { tex.enableprimitives('normal',true) }
```

But be aware that the curly braces may not have the proper \catcode assigned to them at this early time (giving a 'Missing number' error), so it may be needed to put these assignments before the above line:

```
\catcode \\{ = 1 \catcode \\} = 2
```

More fine-grained primitives control is possible and you can look up the details in section 11.3.15. There are only three kinds of primitives: tex, etex and luatex but a future version might drop this and no longer make that distinction as it no longer serves a purpose apart from the fact that it reveals some history.

5.1.2 Version information

5.1.2.1 \luatexbanner, \luatexversion and \luatexrevision

There are three primitives to test the version of Lua T_EX (and Lua $MetaT_EX$):

| PRIMITIVE | VALUE | EXPLANATION |
|-----------------|-------------------------------------|------------------------------------|
| \luatexbanner | This is LuaMetaTeX, Version 2.09.14 | the banner reported on the console |
| \luatexversion | 209 | major and minor number combined |
| \luatexrevision | 14 | the revision number |

A version is defined as follows:



- The major version is the integer result of \luatexversion divided by 100. The primitive is an 'internal variable', so you may need to prefix its use with \the or \number depending on the context.
- ► The minor version is a number running from 0 upto 99.
- ► The revision is reported by \luatexrevision. Contrary to other engines in LuaMetaT_EX is also a number so one needs to prefix it with \the or \number.²
- ► The full version number consists of the major version (X), minor version (YY) and revision (ZZ), separated by dots, so X.YY.ZZ.

The LuaMeta T_EX version number starts at 2 in order to prevent a clash with Lua T_EX , and the version commands are the same. This is a way to indicate that these projects are related.

5.2 Unicode text support

5.2.1 Extended ranges

Text input and output is now considered to be Unicode text, so input characters can use the full range of Unicode $(2^{20} + 2^{16} - 1 = 0 \times 10 \text{FFFF})$. Later chapters will talk of characters and glyphs. Although these are not interchangeable, they are closely related. During typesetting, a character is always converted to a suitable graphic representation of that character in a specific font. However, while processing a list of to-be-typeset nodes, its contents may still be seen as a character. Inside the engine there is no clear separation between the two concepts. Because the subtype of a glyph node can be changed in Lua it is up to the user. Subtypes larger than 255 indicate that font processing has happened.

A few primitives are affected by this, all in a similar fashion: each of them has to accommodate for a larger range of acceptable numbers. For instance, \char now accepts values between 0 and 1,114,111. This should not be a problem for well-behaved input files, but it could create incompatibilities for input that would have generated an error when processed by older T_EX -based engines. The affected commands with an altered initial (left of the equal sign) or secondary (right of the equal sign) value are: \char, \lccode, \uccode, \hjcode, \catcode, \sfcode, \efcode, \lpcode, \rccode, \chardef.

As far as the core engine is concerned, all input and output to text files is utf-8 encoded. Input files can be pre-processed using the reader callback. This will be explained in section ??. Normalization of the Unicode input is on purpose not built-in and can be handled by a macro package during callback processing. We have made some practical choices and the user has to live with those.

Output in byte-sized chunks can be achieved by using characters just outside of the valid Unicode range, starting at the value 1,114,112 (0x110000). When the time comes to print a character c >= 1,114,112, LuaT_EX will actually print the single byte corresponding to c minus 1,114,112.

Contrary to other T_FX engines, the output to the terminal is as-is so there is no escaping with ^^.

 $^{^2}$ In the past it always was good to prefix the revision with \number anyway, just to play safe, although there have for instance been times that pdfT_EX had funny revision indicators that at some point ended up as letters due to the internal conversions.



We operate in a utf universe. Because we operate in a C universum, zero characters are special but because we also live in a Unicode galaxy that is no real problem.

5.2.2 \Uchar

The expandable command \Uchar reads a number between 0 and 1,114,111 and expands to the associated Unicode character.

5.2.3 Extended tables

All traditional TeX and ε -TeX registers can be 16-bit numbers. The affected commands are:

| \count | \countdef | \box | \wd |
|---------|------------|----------|---------|
| \dimen | \dimendef | \unhbox | \ht |
| \skip | \skipdef | \unvbox | \dp |
| \muskip | \muskipdef | \copy | \setbox |
| \marks | \toksdef | \unhcopy | \vsplit |
| \toks | \insert | \unvcopy | |

Fonts are loaded via Lua and a minimal amount of information is kept at the TEX end. Sharing resources is up to the loaders. The engine doesn't really care about what a character (or glyph) number represents (a Unicode or index) as it only is interested in dimensions.

In T_EX the number of registers is 256 and ε - T_EX bumped that to 32K. One reason for a fixed number is that these registers are fast ways to store data and therefore are part of the main lookup table (used for data and pointers to data as well as save and restore housekeeping). In Lua T_EX the number was bumped to 64K but one can argue that less would also do. In order to keep the default memory footprint reasonable, in LuaMeta T_EX the number of languages, fonts and marks is limited. The size of some tables can be limited by configuration settings, so they can start out small and grow till configured maximum which is smaller than the absolute maximum. The following table shows all kind of defaults as reported by status.getconstants().

| awful_bad | 1073741823 |
|-------------------------|------------|
| decent_criterium | 12 |
| default_catcode_table | -1 |
| default_deadcycles | 25 |
| default_eqno_gap_step | 1000 |
| default_hangafter | 1 |
| default_output_box | 255 |
| default_pre_display_gap | 2000 |
| default_rule | 26214 |
| default_space_factor | 1000 |
| default_tolerance | 10000 |
| deplorable | 100000 |
| eject_penalty | -10000 |
| ignore_depth | -65536000 |



| infinite_bad | 10000 |
|-----------------------------------|-------------|
| infinite_penalty | 10000 |
| infinity | 2147483647 |
| large_width_excess | 7230584 |
| loose_criterium | 99 |
| max_bytecode_index | 65535 |
| max_cardinal | -1 |
| <pre>max_category_code</pre> | 15 |
| max_char_code | 15 |
| <pre>max_character_code</pre> | 1114111 |
| max_data_value | 2097151 |
| max_dimen | 1073741823 |
| <pre>max_function_reference</pre> | 2097151 |
| <pre>max_half_value</pre> | 32767 |
| max_halfword | 1073741823 |
| max_integer | 2147483647 |
| max mark index | 9999 |
| <pre>max_math_class_code</pre> | 7 |
| max math family index | 255 |
| max n of bytecodes | 65536 |
| max_n_of_catcode_tables | 256 |
| max n of fonts | 100000 |
| max n of languages | 10000 |
| max_n_of_marks | 10000 |
| max n of math families | 256 |
| max_n_of_registers | 65536 |
| max newline character | 127 |
| max quarterword | 65535 |
| max register index | 65535 |
| max_size_of_word | 1024 |
| max_space_factor | 32767 |
| min cardinal | 0 |
| min data value | 0 |
| min dimen | -1073741823 |
| min halfword | -1073741823 |
| _ min_infinity | -2147483647 |
| min integer | -2147483647 |
| min quarterword | 0 |
| min space factor | 0 |
| no catcode table | -2 |
| null | 0 |
| null flag | -1073741824 |
| null font | 0 |
| one bp | 65781 |
| preset rule thickness | 1073741824 |
| small stretchability | 1663497 |
| _ , | |
| 42 Basic T _F X enhance | ements |
| 12 Dasie ign eimanee | |
| | |



| tex_eqtb_size | 590032 |
|------------------------|-------------|
| tex_hash_prime | 131041 |
| tex_hash_size | 131072 |
| two | 131072 |
| unity | 65536 |
| unused_attribute_value | -2147483647 |
| unused_script_value | 0 |
| unused_state_value | 0 |
| zero_glue | 0 |

Because we have additional ways to store integers, dimensions and glue, we might actually decide to decrease the maximum of the registers: if 64K is not enough, and you work around it, then likely 32K might do as well. Also, we have Lua to store massive amounts of data. One can argue that saving some 1.5MB memory (when we go halfway) is not worth the effort in a time when you have to close a browser in order to free the gigabytes it consumes, but there is no reason not to be lean and mean: a more conservative approach to start with creates headroom for going wild later.

5.3 Attributes

5.3.1 Nodes

When TEX reads input it will interpret the stream according to the properties of the characters. Some signal a macro name and trigger expansion, others open and close groups, trigger math mode, etc. What's left over becomes the typeset text. Internally we get a linked list of nodes. Characters become glyph nodes that have for instance a font and char property and \kern 10pt becomes a kern node with a width property. Spaces are alien to TEX as they are turned into glue nodes. So, a simple paragraph is mostly a mix of sequences of glyph nodes (words) and glue nodes (spaces). A node can have a subtype so that it can be recognized as for instance a space related glue.

The sequences of characters at some point are extended with disc nodes that relate to hyphenation. After that font logic can be applied and we get a list where some characters can be replaced, for instance multiple characters can become one ligature, and font kerns can be injected. This is driven by the font properties.

Boxes (like \hbox and \vbox) become hlist or vlist nodes with width, height, depth and shift properties and a pointer list to its actual content. Boxes can be constructed explicitly or can be the result of subprocesses. For instance, when lines are broken into paragraphs, the lines are a linked list of hlist nodes, possibly with glue and penalties in between.

Internally nodes have a number. This number is actually an index in the memory used to store nodes.

So, to summarize: all that you enter as content eventually becomes a node, often as part of a (nested) list structure. They have a relative small memory footprint and carry only the minimal amount of information needed. In traditional T_EX a character node only held the font and slot number, in Lua T_FX we also store some language related information, the expansion factor, etc.



Now that we have access to these nodes from Lua it makes sense to be able to carry more information with a node and this is where attributes kick in.

It is important to keep in mind that there are situations where nodes get created in the current context. For instance, when T_EX builds a paragraph or page or constructs math formulas, it does add nodes and giving these the current attributes makes no sense and can even give weird side effects. In these cases, the attributes are inherited from neighbouring nodes.

5.3.2 Attribute registers

Attributes are a completely new concept in Lua T_EX . Syntactically, they behave a lot like counters: attributes obey T_EX 's nesting stack and can be used after \t etc. just like the normal \t registers.

\attribute (16-bit number) (optional equals) (32-bit number) \attributedef (csname) (optional equals) (16-bit number)

Conceptually, an attribute is either 'set' or 'unset'. Unset attributes have a special negative value to indicate that they are unset, that value is the lowest legal value: -"7FFFFFF in hexadecimal, a.k.a. -2147483647 in decimal. It follows that the value - "7FFFFFFF cannot be used as a legal attribute value, but you can assign - "7FFFFFFF to 'unset' an attribute. All attributes start out in this 'unset' state in iniT_FX.

Attributes can be used as extra counter values, but their usefulness comes mostly from the fact that the numbers and values of all 'set' attributes are attached to all nodes created in their scope. These can then be queried from any Lua code that deals with node processing. Further information about how to use attributes for node list processing from Lua is given in chapter 9.

Attributes are stored in a sorted (sparse) linked list that are shared when possible. This permits efficient testing and updating. You can define many thousands of attributes but normally such a large number makes no sense and is also not that efficient because each node carries a (possibly shared) link to a list of currently set attributes. But they are a convenient extension and one of the first extensions we implemented in LuaT_EX.

In LuaMeta T_EX we try to minimize the memory footprint and creation of these attribute lists more aggressive sharing them. This feature is still somewhat experimental.

5.3.3 Box attributes

Nodes typically receive the list of attributes that is in effect when they are created. This moment can be quite asynchronous. For example: in paragraph building, the individual line boxes are created after the \par command has been processed, so they will receive the list of attributes that is in effect then, not the attributes that were in effect in, say, the first or third line of the paragraph.

Similar situations happen in $LuaT_EX$ regularly. A few of the more obvious problematic cases are dealt with: the attributes for nodes that are created during hyphenation, kerning and ligaturing borrow their attributes from their surrounding glyphs, and it is possible to influence box attributes directly.

When you assemble a box in a register, the attributes of the nodes contained in the box are unchanged when such a box is placed, unboxed, or copied. In this respect attributes act the



same as characters that have been converted to references to glyphs in fonts. For instance, when you use attributes to implement color support, each node carries information about its eventual color. In that case, unless you implement mechanisms that deal with it, applying a color to already boxed material will have no effect. Keep in mind that this incompatibility is mostly due to the fact that separate specials and literals are a more unnatural approach to colors than attributes.

It is possible to fine-tune the list of attributes that are applied to a hbox, vbox or vtop by the use of the keyword attr. The attr keyword(s) should come before a to or spread, if that is also specified. An example is:

```
\attribute997=123
\attribute998=456
\setbox0=\hbox {Hello}
\setbox2=\hbox attr 999 = 789 attr 998 = -"7FFFFFFF{Hello}
```

Box 0 now has attributes 997 and 998 set while box 2 has attributes 997 and 999 set while the nodes inside that box will all have attributes 997 and 998 set. Assigning the maximum negative value causes an attribute to be ignored.

To give you an idea of what this means at the Lua end, take the following code:

```
for b=0,2,2 do
    for a=997, 999 do
        tex.sprint("box ", b, " : attr ",a," : ",tostring(tex.box[b] [a]))
        tex.sprint("\\quad\\quad")
        tex.sprint("list ",b, " : attr ",a," : ",tostring(tex.box[b].list[a]))
        tex.sprint("\\par")
        end
end
```

Later we will see that you can access properties of a node. The boxes here are so called hlist nodes that have a field list that points to the content. Because the attributes are a list themselves you can access them by indexing the node (here we do that with [a]). Running this snippet gives:

Because some values are not set we need to apply the tostring function here so that we get the word nil.

A special kind of box is \c center. This one also can have attributes. When one or more are set these plus the currently set attributes are bound to the resulting box. In regular T_EX these centered boxes are only permitted in math mode, but in LuaMeta T_EX there is no error message and the box the height and depth are equally divided. Of course in text mode there is no math axis related offset applied.



It is possible to change or add to the attributes assigned to a box:

\boxattr 0 123 456

5.4 Lua related primitives

5.4.1 \directlua

In order to merge Lua code with T_EX input, a few new primitives are needed. The primitive $\forall x$ is used to execute Lua code immediately. The syntax is

```
\directlua (general text)
```

The (general text) is expanded fully, and then fed into the Lua interpreter. After reading and expansion has been applied to the (general text), the resulting token list is converted to a string as if it was displayed using \the\toks. On the Lua side, each \directlua block is treated as a separate chunk. In such a chunk you can use the local directive to keep your variables from interfering with those used by the macro package.

The conversion to and from a token list means that you normally can not use Lua line comments (starting with --) within the argument. As there typically will be only one 'line' the first line comment will run on until the end of the input. You will either need to use T_EX -style line comments (starting with %), or change the T_EX category codes locally. Another possibility is to say:

```
\begingroup
\endlinechar=10
\directlua ...
\endgroup
```

Then Lua line comments can be used, since T_EX does not replace line endings with spaces. Of course such an approach depends on the macro package that you use.

The \directlua command is expandable. Since it passes Lua code to the Lua interpreter its expansion from the T_EX viewpoint is usually empty. However, there are some Lua functions that produce material to be read by T_EX , the so called print functions. The most simple use of these is tex.print(<string> s). The characters of the string s will be placed on the T_EX input buffer, that is, 'before T_EX 's eyes' to be read by T_EX immediately. For example:



Note that the expansion of \directlua is a sequence of characters, not of tokens, contrary to all T_EX commands. So formally speaking its expansion is null, but it collects material in a new level on the input stack to be immediately read by T_EX after the Lua call as finished. It is a bit like ε - T_EX 's \scantokens, which now uses the same mechanism. For a description of print functions look at section 11.3.13.

Because the (general text) is a chunk, the normal Lua error handling is triggered if there is a problem in the included code. The Lua error messages should be clear enough, but the contextual information is often suboptimal because it can come from deep down, and TeX has no knowledge about what you do in Lua. Often, you will only see the line number of the right brace at the end of the code.

While on the subject of errors: some of the things you can do inside Lua code can break up LuaMetaTeX pretty bad. If you are not careful while working with the node list interface, you may even end up with errors or even crashes from within the TeX portion of the executable.

5.4.2 \luaescapestring

This primitive converts a TEX token sequence so that it can be safely used as the contents of a Lua string: embedded backslashes, double and single quotes, and newlines and carriage returns are escaped. This is done by prepending an extra token consisting of a backslash with category code 12, and for the line endings, converting them to n and r respectively. The token sequence is fully expanded.

```
\luaescapestring (general text)
```

Most often, this command is not actually the best way to deal with the differences between T_EX and Lua. In very short bits of Lua code it is often not needed, and for longer stretches of Lua code it is easier to keep the code in a separate file and load it using Lua's dofile:

```
\directlua { dofile("mysetups.lua") }
```

5.4.3 \luafunction, \luafunctioncall and \luadef

The \directlua commands involves tokenization of its argument (after picking up an optional name or number specification). The tokenlist is then converted into a string and given to Lua to turn into a function that is called. The overhead is rather small but when you have millions of calls it can have some impact. For this reason there is a variant call available: \luafunction. This command is used as follows:

```
\directlua {
    local t = lua.get_functions_table()
    t[1] = function() tex.print("!") end
    t[2] = function() tex.print("?") end
}
\luafunction1
\luafunction2
```



Of course the functions can also be defined in a separate file. There is no limit on the number of functions apart from normal Lua limitations. Of course there is the limitation of no arguments but that would involve parsing and thereby give no gain. The function, when called in fact gets one argument, being the index, so in the following example the number 8 gets typeset.

```
\directlua {
    local t = lua.get_functions_table()
    t[8] = function(slot) tex.print(slot) end
}
```

The \luafunctioncall primitive does the same but is unexpandable, for instance in an \edef. In addition LuaTEX provides a definer:

```
\luadef\MyFunctionA 1
\global\luadef\MyFunctionB 2
\protected\global\luadef\MyFunctionC 3
```

You should really use these commands with care. Some references get stored in tokens and assume that the function is available when that token expands. On the other hand, as we have tested this functionality in relative complex situations normal usage should not give problems.

It makes sense to delegate the implementation of the primitives to Lua.

5.4.4 \luabytecode and \luabytecodecall

Analogue to the function callers discussed in the previous section we have byte code callers. Again the call variant is unexpandable.

```
\directlua {
    lua.bytecode[9998] = function(s)
        tex.sprint(s*token.scan_int())
    end
    lua.bytecode[5555] = function(s)
        tex.sprint(s*token.scan_dimen())
    end
}
```

This works with:

```
\luabytecode 9998 5 \luabytecode 5555 5sp \luabytecodecall9998 5 \luabytecodecall5555 5sp
```

The variable s in the code is the number of the byte code register that can be used for diagnostic purposes. The advantage of bytecode registers over function calls is that they are stored in the format (but without upvalues).

It makes sense to delegate the implementation of the primitives to Lua.



5.5 Catcode tables

5.5.1 Catcodes

Catcode tables are a new feature that allows you to switch to a predefined catcode regime in a single statement. You can have lots of different tables, but if you need a dozen you might wonder what you're doing. This subsystem is backward compatible: if you never use the following commands, your document will not notice any difference in behaviour compared to traditional TeX. The contents of each catcode table is independent from any other catcode table, and its contents is stored and retrieved from the format file.

5.5.2 \catcodetable

The primitive \catcodetable switches to a different catcode table. Such a table has to be previously created using one of the two primitives below, or it has to be zero. Table zero is initialized by iniT_FX.

\catcodetable (15-bit number)

5.5.3 \initcatcodetable

\initcatcodetable (15-bit number)

The primitive \initcatcodetable creates a new table with catcodes identical to those defined by iniT_EX. The new catcode table is allocated globally: it will not go away after the current group has ended. If the supplied number is identical to the currently active table, an error is raised. The initial values are:

| CATCODE | CHARACTER | EQUIVALENT | CATEGORY |
|---------|-----------------|------------|-----------------|
| 0 | \ | | escape |
| 5 | ^^M | return | car_ret |
| 9 | ^^@ | null | ignore |
| 10 | <space></space> | space | spacer |
| 11 | a – z | | letter |
| 11 | A – Z | | letter |
| 12 | everything else | | other |
| 14 | % | | comment |
| 15 | ^^? | delete | $invalid_char$ |

5.5.4 \savecatcodetable

\savecatcodetable (15-bit number)

\savecatcodetable copies the current set of catcodes to a new table with the requested number. The definitions in this new table are all treated as if they were made in the outermost level. Again, the new table is allocated globally: it will not go away after the current group has ended. If the



supplied number is the currently active table, an error is raised.

5.6 Tokens, commands and strings

5.6.1 \scantextokens and \tokenized

The syntax of \scantextokens is identical to \scantokens. This primitive is a slightly adapted version of ε -T_FX's \scantokens. The differences are:

- ► The last (and usually only) line does not have a \endlinechar appended.
- \scantextokens never raises an EOF error, and it does not execute \everyeof tokens.
- ► There are no '... while end of file ...' error tests executed. This allows the expansion to end on a different grouping level or while a conditional is still incomplete.

The implementation in LuaMeta T_EX is different in the sense that it uses the same methods as printing from Lua to T_EX does. Therefore, in addition to the two commands we also have this expandable command:

```
\tokenized ... \tokenized catcodetable (number) ...
```

The ε -T_EX command \tracingscantokens has been dropped in the process as that was interwoven with the old code.

Instead of:

\toks0\expandafter{\the\toks0 foo}

you can use:

\etoksapp0{foo}

The pre variants prepend instead of append, and the e variants expand the passed general text. The g and x variants are global.

5.6.3 \csstring, \begincsname and \lastnamedcs

These are somewhat special. The \csstring primitive is like \string but it omits the leading escape character. This can be somewhat more efficient than stripping it afterwards.

The \begincsname primitive is like \csname but doesn't create a relaxed equivalent when there is no such name. It is equivalent to

```
\ifcsname foo\endcsname
  \csname foo\endcsname
\fi
```



The advantage is that it saves a lookup (don't expect much speedup) but more important is that it avoids using the \if test. The \lastnamedcs is one that should be used with care. The above example could be written as:

```
\ifcsname foo\endcsname
  \lastnamedcs
\fi
```

This is slightly more efficient than constructing the string twice (deep down in $LuaT_EX$ this also involves some utf8 juggling), but probably more relevant is that it saves a few tokens and can make code a bit more readable.

5.6.4 \clearmarks

This primitive complements the ε -T_EX mark primitives and clears a mark class completely, resetting all three connected mark texts to empty. It is an immediate command (no synchronization node is used).

\clearmarks (16-bit number)

5.6.5 \alignmark and \aligntab

The primitive \alignmark duplicates the functionality of # inside alignment preambles, while \aligntab duplicates the functionality of &.

5.6.6 \letcharcode

This primitive can be used to assign a meaning to an active character, as in:

```
\def\foo\{bar\} \letcharcode123=\foo
```

This can be a bit nicer than using the uppercase tricks (using the property of \uppercase that it treats active characters special).

5.6.7 \lettonothing and \glettonothing

This primitive is equivalent to:

\protected\def\lettonothing#1{\def#1{}}

and although it might feel faster (only measurable with millions of calls) it's mostly there because it is easier on tracing (less clutter). An advantage over letting to an empty predefined macro is also that in tracing we keep seeing the name (relaxing would show the relax equivalent).

5.6.8 \glet

This primitive is similar to:



\protected\def\glet{\global\let}

but faster (only measurable with millions of calls) and probably more convenient (after all we also have \gdef).

5.6.9 \defcsname, \edefcsname, \edefcsname and \xdefcsname

Although we can implement these primitives easily using macros it makes sense, given the popularity of \csname to have these as primitives. It also saves some \expandafter usage and it looks a bit better in the source.

\def\qdefcsname foo\endcsname{oof}

5.6.10 \expanded

The \expanded primitive takes a token list and expands its content which can come in handy: it avoids a tricky mix of \expandafter and \noexpand. You can compare it with what happens inside the body of an \edef. The \immediateassignment and \immediateassigned commands are gone because we have the more powerful local control commands. They are a tad slower but this mechanism isn't used that much anyway. Inside an \edef you can use the \immediate prefix anyway, so if you really want these primitives back you can say:

\let\immediateassignment\immediate
\let\immediateassigned \localcontrolled

5.6.11 \ignorepars

This primitive is like \ignorespaces but also skips paragraph ending commands (normally \par and empty lines).

5.6.12 \futureexpand, \futureexpandis, \futureexpandisap

These commands are used as:

\futureexpand\sometoken\whenfound\whennotfound

When there is no match and a space was gobbled a space will be put back. The is variant doesn't do that while the isap even skips \pars, These characters stand for 'ignorespaces' and 'ignorespacesandpars'.

5.6.13 \aftergrouped

There is a new experimental feature that can inject multiple tokens to after the group ends. An example demonstrate its use:



{

```
\aftergroup A \aftergroup B \aftergroup C
test 1 : }
{
    \aftergrouped{What comes next 1}
    \aftergrouped{What comes next 2}
    \aftergrouped{What comes next 3}
test 2 : }
{
    \aftergroup A \aftergrouped{What comes next 1}
    \aftergroup B \aftergrouped{What comes next 2}
    \aftergroup C \aftergrouped{What comes next 3}
test 3 : }
{
    \aftergrouped{What comes next 1} \aftergroup A
    \aftergrouped{What comes next 2} \aftergroup B
    \aftergrouped{What comes next 3} \aftergroup C
test 4 : }
This gives:
test 1: ABC
test 2: What comes next 1What comes next 2What comes next 3
test 3: AWhat comes next 1BWhat comes next 2CWhat comes next 3
test 4: What comes next 1AWhat comes next 2BWhat comes next 3C
```

5.7 Conditions

5.7.1 \ifabsnum and \ifabsdim

There are two tests that we took from $pdfT_{E}X$:

```
\ifabsnum -10 = 10
    the same number
\fi
\ifabsdim -10pt = 10pt
    the same dimension
\fi
This gives
the same number the same dimension
```



5.7.2 \ifcmpnum, \ifcmpdim, \ifnumval, \ifdimval, \ifchknum and \ifchkdim

New are the ones that compare two numbers or dimensions:

```
\ifcmpnum 5 8 less \or equal \else more \fi
\ifcmpnum 5 5 less \or equal \else more \fi
\ifcmpnum 8 5 less \or equal \else more \fi
less equal more
and
\ifcmpdim 5pt 8pt less \or equal \else more \fi
\ifcmpdim 5pt 5pt less \or equal \else more \fi
\ifcmpdim 8pt 5pt less \or equal \else more \fi
\ifcmpdim 8pt 5pt less \or equal \else more \fi
less equal more
```

There are also some number and dimension tests. All four expose the \else branch when there is an error, but two also report if the number is less, equal or more than zero.

```
\ifnumval
                                                                      0 \setminus or < \setminus or = \setminus or > \setminus or ! \setminus else ? \setminus fi
\ifnumval
                                                             123 \langle or < \langle or = \langle or > \langle or ! \rangle ? \fi
\ifnumval
                                                             \left| -123pt \right| < \left| -
\ifdimval
                                                                 \ifdimval abcpt \or < \or = \or > \or ! \else ? \fi
< = > !
< = > !
\ifchknum -123 \or okay \else bad \fi
\ifchknum
                                                                     0 \or okay \else bad \fi
                                                             123 \or okay \else bad \fi
\ifchknum
\ifchknum
                                                           abc \or okay \else bad \fi
\ifchkdim -123pt \or okay \else bad \fi
\ifchkdim
                                                                Opt \or okay \else bad \fi
\ifchkdim 123pt \or okay \else bad \fi
\ifchkdim abcpt \or okay \else bad \fi
okay okay bad
okay okay okay bad
```



The last checked values are available in \lastchknum and \lastchkdim. These don't obey grouping.

5.7.3 \ifmathstyle and \ifmathparameter

These two are variants on \ifcase where the first one operates with values in ranging from zero (display style) to seven (cramped script style) and the second one can have three values: a parameter is zero, has a value or is unset. The \ifmathparameter primitive takes a proper parameter name and a valid style identifier (a primitive identifier or number). The \ifmathstyle primitive is equivalent to \ifcase \mathstyle.

5.7.4 \ifempty

This primitive tests for the following token (control sequence) having no content. Assuming that \empty is indeed empty, the following two are equivalent:

```
\ifempty\whatever
\ifx\whatever\empty
```

There is no real performance gain here, it's more one of these extensions that lead to less clutter in tracing.

5.7.5 \ifrelax

This primitive complements \ifdefined, \ifempty and \ifcsname so that we have all reasonable tests directly available.

5.7.6 \ifboolean

This primitive tests for non-zero, so the next variants are similar

```
\ifcase <integer>.F.\else .T.\fi
\unless\ifcase <integer>.T.\else .F.\fi
\ifboolean<integer>.T.\else .F.\fi
```

5.7.7 \iftok and \ifcstok

Comparing tokens and macros can be done with ∞ . Two extra test are provided in LuaMeta T_EX :

```
\def\ABC{abc} \def\DEF{def} \def\PQR{abc} \newtoks\XYZ \XYZ {abc}
\iftok{abc}{def}\relax (same) \else [different] \fi
\iftok{abc}{abc}\relax [same] \else (different) \fi
\iftok\XYZ {abc}\relax [same] \else (different) \fi
```



```
\ifcstok\ABC \DEF\relax (same) \else [different] \fi
\ifcstok\ABC \PQR\relax [same] \else (different) \fi
\ifcstok{abc}\ABC\relax [same] \else (different) \fi
[different][same][same]
[different][same][same]
```

You can check if a macro is defined as protected with \ifprotected while frozen macros can be tested with \iffrozen. A provisional \ifusercmd tests will check if a command is defined at the user level (and this one might evolve).

5.7.8 \ifarguments, \ifparameters and \ifparameter

These are part of the extended macro argument parsing features. The \ifarguments condition is like an \ifcase where the number is the picked up number of arguments. The number reflects the *last* count, so successive macro expansions will adapt the value. The \ifparameters counts till the first empty parameter and the \ifparameter (singular) takes a parameter reference (like #2) and again is an \ifcase where zero means a bad reference, one a non-empty argument and two an empty one. A typical usage is:

```
\def\foo#1#2%
{\ifparameter#1\or one\fi
  \ifparameter#2\or two\fi}
```

No expansion of arguments takes place here but you can use a test like this:

```
\def\foo#1#2%
{\iftok{#1}{}\else one\fi
  \iftok{#2}{}\else two\fi}
```

5.7.9 \ifcondition

This is a somewhat special one. When you write macros conditions need to be properly balanced in order to let T_EX 's fast branch skipping work well. This new primitive is basically a no-op flagged as a condition so that the scanner can recognize it as an if-test. However, when a real test takes place the work is done by what follows, in the next example \something.

```
\unexpanded\def\something#1#2%
  {\edef\tempa{#1}%
   \edef\tempb{#2}
  \ifx\tempa\tempb}

\ifcondition\something{a}{b}%
   \ifcondition\something{a}{a}%
        true 1
   \else
        false 1
```



```
\fi
\else
  \ifcondition\something{a}{a}%
      true 2
  \else
      false 2
  \fi
```

If you are familiar with MetaPost, this is a bit like vardef where the macro has a return value. Here the return value is a test.

Experiments with something \ifdef actually worked ok but were rejected because in the end it gave no advantage so this generic one has to do. The \ifcondition test is basically is a no-op except when branches are skipped. However, when a test is expected, the scanner gobbles it and the next test result is used. Here is an other example:

```
\def\mytest#1%
    {\ifabsdim#1>0pt\else
      \expandafter \unless
    \fi
    \iftrue}

\ifcondition\mytest{10pt}\relax non-zero \else zero \fi
\ifcondition\mytest {0pt}\relax non-zero \else zero \fi
non-zero zero
```

The last expansion in a macro like \mytest has to be a condition and here we use \unless to negate the result.

5.7.10 \orelse and \orunless

Sometimes you have successive tests that, when laid out in the source lead to deep trees. The \ifcase test is an exception. Experiments with \ifcasex worked out fine but eventually were rejected because we have many tests so it would add a lot. As LuaMetaTEX permitted more experiments, eventually an alternative was cooked up, one that has some restrictions but is relative lightweight. It goes like this:

```
\ifnum\count0<10
    less
\orelse\ifnum\count0=10
    equal
\else
    more
\fi</pre>
```

The \orelse has to be followed by one of the if test commands, except \ifcondition, and there



can be an \unless in front of such a command. These restrictions make it possible to stay in the current condition (read: at the same level). If you need something more complex, using \orelse is probably unwise anyway. In case you wonder about performance, there is a little more checking needed when skipping branches but that can be neglected. There is some gain due to staying at the same level but that is only measurable when you runs tens of millions of complex tests and in that case it is very likely to drown in the real action. It's a convenience mechanism, in the sense that it can make your code look a bit easier to follow.

There is a nice side effect of this mechanism. When you define:

```
\def\quitcondition{\orelse\iffalse}
you can do this:
\ifnum\count0<10
    less
\orelse\ifnum\count0=10
    equal
    \quitcondition
    indeed
\else
    more
\fi
Of course it is only useful at the right level, so you might end up with cases like
\ifnum\count0<10
    less
\orelse\ifnum\count0=10
    equal
    \ifnum\count2=30
        \expandafter\quitcondition
    \fi
    indeed
\else
    more
```

The $\orname{}$ variant negates the next test, just like \unless . In some cases these commands look at the next token to see if it is an if-test so a following negation will not work (read: making that work would complicate the code and hurt efficiency too). Side note: interesting is that in $ConT_EXt$ we hardly use this kind of negation.

5.7.11 \ifprotected, \frozen, \iffrozen and \ifusercmd

These checkers deal with control sequences. You can check if a command is a protected one, that is, defined with the \protected prefix. A command is frozen when it has been defined with the \frozen prefix. Beware: only macros can be frozen. A user command is a command that is



\fi

not part of the predefined set of commands. This is an experimental command.

5.8 Boxes, rules and leaders

5.8.1 \outputbox

This integer parameter allows you to alter the number of the box that will be used to store the page sent to the output routine. Its default value is 255, and the acceptable range is from 0 to 65535.

 $\langle outputbox = 12345 \rangle$

5.8.2 \hrule, \vrule, \nohrule and \novrule

Both rule drawing commands take an optional xoffset and yoffset parameter. The displacement is virtual and not taken into account when the dimensions are calculated.

Two new primitives were introduced: \nohrule and \novrule. These can be used to reserve space. This is often more efficient than creating an empty box with fake dimensions. Of course this assumes that the backend implements them being invisible but still taking space.

5.8.3 \vsplit

The \vsplit primitive has to be followed by a specification of the required height. As alternative for the to keyword you can use upto to get a split of the given size but result has the natural dimensions then.

5.8.4 Images and reused box objects

In original T_EX image support is dealt with via specials. It's not a native feature of the engine. All that T_EX cares about is dimensions, so in practice that meant: using a box with known dimensions that wraps a special that instructs the backend to include an image. The wrapping is needed because a special itself is a whatsit and as such has no dimensions.

In pdfTEX a special whatsit for images was introduced and that one *has* dimensions. As a consequence, in several places where the engine deals with the dimensions of nodes, it now has to check the details of whatsits. By inheriting code from pdfTEX, the LuaTEX engine also had that property. However, at some point this approach was abandoned and a more natural trick was used: images (and box resources) became a special kind of rules, and as rules already have dimensions, the code could be simplified.

When direction nodes and (formerly local) par nodes also became first class nodes, whatsits again became just that: nodes representing whatever you want, but without dimensions, and therefore they could again be ignored when dimensions mattered. And, because images were disguised as rules, as mentioned, their dimensions automatically were taken into account. This separation between front and backend cleaned up the code base already quite a bit.



In LuaMetaTEX we still have the image specific subtypes for rules, but the engine never looks at subtypes of rules. That was up to the backend. This means that image support is not present in LuaMetaTEX. When an image specification was parsed the special properties, like the filename, or additional attributes, were stored in the backend and all that LuaTEX does is registering a reference to an image's specification in the rule node. But, having no backend means nothing is stored, which in turn would make the image inclusion primitives kind of weird.

Therefore you need to realize that contrary to LuaT_EX, in LuaMetaT_EX support for images and box reuse is not built in! However, we can assume that an implementation uses rules in a similar fashion as LuaT_EX does. So, you can still consider images and box reuse to be core concepts. Here we just mention the primitives that LuaT_EX provides. They are not available in the engine but can of course be implemented in Lua.

| COMMAND | EXPLANATION |
|------------------------------|--|
| \saveboxresource | save the box as an object to be included later |
| \saveimageresource | save the image as an object to be included later |
| \useboxresource | include the saved box object here (by index) |
| \useimageresource | include the saved image object here (by index) |
| \lastsavedboxresourceindex | the index of the last saved box object |
| \lastsavedimageresourceindex | the index of the last saved image object |
| \lastsavedimageresourcepages | the number of pages in the last saved image object |

An implementation probably should accept the usual optional dimension parameters for \use...resource in the same format as for rules. With images, these dimensions are then used instead of the ones given to \useimageresource but the original dimensions are not overwritten, so that a \useimageresource without dimensions still provides the image with dimensions defined by \saveimageresource. These optional parameters are not implemented for \saveboxresource.

\useimageresource width 20mm height 10mm depth 5mm \lastsavedimageresourceindex \useboxresource width 20mm height 10mm depth 5mm \lastsavedboxresourceindex

Examples or optional entries are attr and resources that accept a token list, and the type key. When set to non-zero the /Type entry is omitted. A value of 1 or 3 still writes a /BBox, while 2 or 3 will write a /Matrix. But, as said: this is entirely up to the backend. Generic macro packages (like tikz) can use these assumed primitives so one can best provide them. It is probably, for historic reasons, the only more or less standardized image inclusion interface one can expect to work in all macro packages.

5.8.5 \hpack, \vpack and \tpack

These three primitives are the equivalents of \hbox, \vbox and \vtop but they don't trigger the packaging related callbacks. Of course one never know if content needs a treatment so using them should be done with care. Apart from accepting more keywords (and therefore options) the normal box behave the same as before. The \vcenter builder also works in text mode.



5.8.6 \gleaders

This type of leaders is anchored to the origin of the box to be shipped out. So they are like normal \leaders in that they align nicely, except that the alignment is based on the *largest* enclosing box instead of the *smallest*. The g stresses this global nature.

5.9 Languages

5.9.1 \hyphenationmin

This primitive can be used to set the minimal word length, so setting it to a value of 5 means that only words of 6 characters and more will be hyphenated, of course within the constraints of the \lefthyphenmin and \righthyphenmin values (as stored in the glyph node). This primitive accepts a number and stores the value with the language.

5.9.2 \boundary, \noboundary, \protrusionboundary and \wordboundary

The \noboundary command is used to inject a whatsit node but now injects a normal node with type boundary and subtype 0. In addition you can say:

x\boundary 123\relax y

This has the same effect but the subtype is now 1 and the value 123 is stored. The traditional ligature builder still sees this as a cancel boundary directive but at the Lua end you can implement different behaviour. The added benefit of passing this value is a side effect of the generalization. The subtypes 2 and 3 are used to control protrusion and word boundaries in hyphenation and have related primitives.

5.10 Control and debugging

5.10.1 Tracing

If \tracingonline is larger than 2, the node list display will also print the node number of the nodes as well as set attributes (these can be made verbose by a callback). We have only a generic whatsit but again a callback can be used to provide detail. So, when a box is shown in ConTEXt you will see quite a lot more than in other engines. Because nodes have more fields, more is shown anyway, and for nodes that have sublists (like discretionaries) these are also shown. All that could have been delegated to Lua but it felt wrong to not made that a core engine feature.

When bit 1 of \tracinglevels is set the current level is prepended to tracing lines in the log and when bit 2 is set the input level is prepended. You can set both bits and get both numbers prepended. In ConTEXt we default to the value 3, so you get prefixes like 3:4: followed by a space.

When \tracingcommands is larger than 3 the mode switch will be not be prefixed to the {com-



mand} but get its own [line].

When \tracinglevels variable is set to 3 the group and input level are shown, a value of 1 or 2 shows only one of them (in ConTFXt we default to 3).

When \tracinghyphenation is set to 1 duplicate patterns are reported (in $ConT_EXt$ we default to that) and higher values will also show details about the Lua hyphenation (exception) feedback loop discussed elsewhere.

When set to 1 the \tracingmath variable triggers the reporting of the mode (inline or display) an mlist is processed.

Because in LuaT_EX the saving and restoring of locally redefined macros and set variables is optimized a bit in order to prevent redundant stack usage, there will be less tracing visible.

Also, because we have a more extensive macro argument parser, a fast path (and less storage demands) for macros with no arguments, and flags that can be set for macros the way macros are traced can be different in details (we therefore have for instance \meaningfull and \meaningless as variants of \meaning).

5.10.2 \lastnodetype, \lastnodesubtype, \currentiftype

The ε -TeX command \lastnodetype returns the node codes as used in the engine. You can query the numbers at the Lua end if you need the actual values. The parameter \internalcodesmode is no longer provided as compatibility switch because LuaTeX has more cq. some different nodes and it makes no sense to be incompatible with the Lua end of the engine. The same is true for \currentiftype, as we have more conditionals and also use a different order. The \lastnodesubtype is a bonus and again reports the codes used internally. During development these might occasionally change, but eventually they will be stable.

5.11 Files

5.11.1 File syntax

 $LuaMetaT_{E}X$ will accept a braced argument as a file name:

\input {plain}
\openin 0 {plain}

This allows for embedded spaces, without the need for double quotes. Macro expansion takes place inside the argument. Keep in mind that as side effect of delegating io to Lua the \openin primitive is nor provided by the engine and has to be implemented by the macro package. This also means that the limit on the number of open files is not enforced by the engine.

The \tracingfonts primitive that has been inherited from pdfTEX has been adapted to support variants in reporting the font. The reason for this extension is that a csname not always makes sense. The zero case is the default.

VALUE REPORTED 0 \foo xyz



```
1 \foo (bar)
2 <bar> xyz
3 <bar @ ..pt> xyz
4 <id>
5 <id: bar>
6 <id: bar @ ..pt> xyz
```

5.11.2 Writing to file

Writing to a file in $T_E X$ has two forms: delayed and immediate. Delayed writing means that the to be written text is anchored in the node list and flushed by the backend. As all io is delegated to Lua, this also means that it has to deal with distinction. In Lua $T_E X$ the number of open files was already bumped to 127, but in LuaMeta $T_E X$ it depends on the macro package. The special meaning of channel 18 was already dropped in Lua $T_E X$ because we have os.execute.

5.12 Math

We will cover math extensions in its own chapter because not only the font subsystem and spacing model have been enhanced (thereby introducing many new primitives) but also because some more control has been added to existing functionality. Much of this relates to the different approaches of traditional T_FX fonts and OpenType math.

5.13 Fonts

Like math, we will cover fonts extensions in its own chapter. Here we stick to mentioning that loading fonts is different in LuaMetaTeX. As in LuaTeX we have the extra primitives \fontid and \setfontid, \noligs and \nokerns, and \nospaces. The other new primitives in LuaTeX have been dropped.

5.14 Directions

5.14.1 Two directions

The directional model in LuaMetaT_EX is a simplified version the the model used in LuaT_EX. In fact, not much is happening at all: we only register a change in direction.

5.14.2 How it works

The approach is that we try to make node lists balanced but also try to avoid some side effects. What happens is quite intuitive if we forget about spaces (turned into glue) but even there what happens makes sense if you look at it in detail. However that logic makes in-group switching kind of useless when no properly nested grouping is used: switching from right to left several times nested, results in spacing ending up after each other due to nested mirroring. Of course



a sane macro package will manage this for the user but here we are discussing the low level injection of directional information.

This is what happens:

```
\textdirection 1 nur {\textdirection 0 run \textdirection 1 NUR} nur
```

This becomes stepwise:

```
injected: [push 1]nur {[push 0]run [push 1]NUR} nur
balanced: [push 1]nur {[push 0]run [pop 0][push 1]NUR[pop 1]} nur[pop 0]
result : run {RUNrun } run
```

And this:

\textdirection 1 nur {nur \textdirection 0 run \textdirection 1 NUR} nur

becomes:

```
injected: [+TRT]nur {nur [+TLT]run [+TRT]NUR} nur
balanced: [+TRT]nur {nur [+TLT]run [-TLT][+TRT]NUR[-TRT]} nur[-TRT]
result : run {run RUNrun } run
```

Now, in the following examples watch where we put the braces:

```
\textdirection 1 nur {{\textdirection 0 run} {\textdirection 1 NUR}} nur
```

This becomes:

run RUN run run

Compare this to:

```
\textdirection 1 nur {{\textdirection 0 run }{\textdirection 1 NUR}} nur
```

Which renders as:

```
run RUNrun run
```

So how do we deal with the next?

```
\def\ltr{\textdirection 0\relax}
\def\rtl{\textdirection 1\relax}

run {\rtl nur {\ltr run \rtl NUR \ltr run \rtl NUR} nur}
run {\ltr run {\rtl nur \ltr RUN \rtl nur \ltr RUN} run}
```

It gets typeset as:

```
run run RUNrun RUNrun run run run runRUN runRUN run
```

We could define the two helpers to look back, pick up a skip, remove it and inject it after the dir node. But that way we loose the subtype information that for some applications can be handy to



be kept as-is. This is why we now have a variant of \textdirection which injects the balanced node before the skip. Instead of the previous definition we can use:

```
\def\ltr{\linedirection 0\relax}
\def\rtl{\linedirection 1\relax}
and this time:

run {\rtl nur {\ltr run \rtl NUR \ltr run \rtl NUR} nur}
run {\ltr run {\rtl nur \ltr RUN \rtl nur \ltr RUN} run}
comes out as a properly spaced:
```

run run

Anything more complex that this, like combination of skips and penalties, or kerns, should be handled in the input or macro package because there is no way we can predict the expected behaviour. In fact, the \linedir is just a convenience extra which could also have been implemented using node list parsing.

5.14.3 Normalizing lines

The original TEX machinery was never meant to be opened up. As a consequence a constructed line can have different layouts. There can be left- and/or right skips and hanging indentation or parshape can result in a shift and adapted width. In LuaTEX glue got subtypes so we can recognize the left-, right and parfill skips, but still there is no hundred percent certainty about the shape.

In LuaMetaTEX lines can be normalized. This is optional because we want to preserve the original (for comparison) and is controlled by \normalizelinemode. That variable actually drives some more. An earlier version provided a few more granular options (for instance: does a leftskip comes before or after a left hanging indentation) but in the end that was dropped. Because this normalization only is seen at the Lua end there is no need to go into much detail here.

At this moment a line has this pattern: left parfill, left hang, left skip, indentation, content, right hang, right skip, right parfill. Of course the indentation and fill skips are not present in every line.

Control over normalization happens via the mentioned mode variable and here is what the engine provides right now. We use a bitmap:

| VALUE | REPORTED |
|--------|---|
| 0×0001 | normalize line as described above |
| 0x0002 | use a skip for parindent instead of a box |
| 0x0004 | swap hangindent in l2r mode |
| 8000x0 | swap parshape in l2r mode |
| 0×0010 | put breaks after dir in l2r mode |



Setting the bit enables the related normalization. More features might be added in future releases.

5.14.4 Orientations

As mentioned, the difference with $LuaT_EX$ is that we only have numeric directions and that there are only two: left-to-right (0) and right-to-left (1). The direction of a box is set with direction.

In addition to that boxes can now have an orientation keyword followed by optional xoffset and/or yoffset keywords. The offsets don't have consequences for the dimensions. The alternatives xmove and ymove on the contrary are reflected in the dimensions. Just play with them. The offsets and moves only are accepted when there is also an orientation, so no time is wasted on testing for these rarely used keywords. There are related primitives \box... that set these properties.

As these are experimental it will not be explained here (yet). They are covered in the descriptions of the development of LuaMetaTeX: articles and/or documents in the ConTeXt distribution. For now it is enough to know that the orientation can be up, down, left or right (rotated) and that it has some anchoring variants. Combined with the offsets this permits macro writers to provide solutions for top-down and bottom-up writing directions, something that is rather macro package specific and used for scripts that need manipulations anyway. The 'old' vertical directions were never okay and therefore not used.

There are a couple of properties in boxes that you can set and query but that only really take effect when the backend supports them. When usage on $ConT_EXt$ shows that is't okay, they will become official, so we just mention them: \boxdirection, \boxattr, \boxorientation, \boxxoffset, \boxyoffset, \boxxmove, \boxymove and \boxtotal.

This is still somewhat experimental and will be documented in more detail when I've used it more in ConT_FXt and the specification is frozen. This might take some time (and user input).

5.15 Keywords

Some primitives accept one or more keywords and LuaMeta T_EX adds some more. In order to deal with this efficiently the keyword scanner has been optimized, where even the context was taken into account. As a result the scanner was quite a bit faster. This kind of optimization was a graduate process the eventually ended up in what we have now. In traditional T_EX (and also Lua T_EX) the order of keywords is sometimes mixed and sometimes prescribed. In most cases only one occurrence is permitted. So, for instance, this is valid in Lua T_EX :

```
\hbox attr 123 456 attr 123 456 spread 10cm { }
\hrule width 10cm depth 3mm
\hskip 3pt plus 2pt minus 1pt
```

The attr comes before the spread, rules can have multiple mixed dimension specifiers, and in glue the optional minus part always comes last. The last two commands are famous for look



ahead side effects which is why macro packages will end them with something not keyword, like \relax, when needed.

In LuaMetaT_EX the following is okay. Watch the few more keywords in box and rule specifications.

```
\hbox reverse to 10cm attr 123 456 orientation 4 xoffset 10pt spread 10cm { } \hrule xoffset 10pt width 10cm depth 3mm \hskip 3pt minus 1pt plus 2pt
```

Here the order is not prescribed and, as demonstrated with the box specifier, for instance dimensions (specified by to or spread can be overloaded by later settings. In case you wonder if that breaks compatibility: in some way it does but bad or sloppy keyword usage breaks a run anyway. For instance minuscule results in minus with no dimension being seen. So, in the end the user should not noticed it and when a user does, the macro package already had an issue that had to be fixed

5.16 Expressions and \numericscale

The *expr parsers now accept: as operator for integer division (the / operators does rounding. This can be used for division compatible with \divide. I'm still wondering if adding a couple of bit operators makes sense (for integers).

The \numericscale parser is kind of special (and might evolve). For now it converts a following number in a scale value as often used in T_EX , where 1000 means scaling by 1.0. The trick is in the presence of a digit (or comma): 1.234 becomes 1234 but 1234 stays 1234 and from this you can deduce that 12.34 becomes 123400. Internally T_EX calculates with integers, but this permits the macro package to provide an efficient mix.

5.17 Macro arguments

Again this is experimental and (used and) discussed in document that come with the $ConT_EXt$ distribution. When defining a macro you can do this:

```
\def\foo(#1)#2{...}
```

Here the first argument between parentheses is mandate. But the magic prefix \tolerant makes that limitation go away:

```
\tolerant\def\foo(\#1)\#2\{...\}
```

A variant is this:

```
\tolerant\def\foo(#1)#*(#2){...}
```

Here we have two optional arguments, possibly be separated by spaces. There are more parsing options:



| + | keep the braces |
|-----|--|
| - | discard and don't count the argument |
| / | remove leading an trailing spaces and pars |
| = | braces are mandate |
| _ | braces are mandate and kept |
| ^ | keep leading spaces |
| 1-9 | an argument |
| 0 | discard but count the argument |
| * | ignore spaces |
| i | ignore pars and spaces |
| , | push back space when no match |
| : | pick up scanning here |
| ; | quit scanning |

For the moment we leave it to your fantasy what these options do. Most probably only make sense when you write a bit more complex macros. Just try to imagine what this does:

```
\permanent\tolerant\global\protected\def\foo(#1)#*#;[#2]#:#3{...}
```

Of course complex combinations can be confusing because after all $T_E X$ is parsing for (multitoken) delimiters and will happily gobble the whole file if you are not careful. You can quit scanning if you want:

```
\mymacro 123\ignorearguments
```

which of course only makes sense when used in a nested call where an already picked up arguments is processed further. A not (yet) discussed feature of the parser is that it will happily skip tokens that have the (probably seldom used) ignored characters property.

When you use tracing or see error messages arguments defined using for instance #= will have their usual number in the macro body, so you need to keep track of the numbers.

All this is rather easy on the engine and although it might have a little impact on performance this has been compensated by some more efficiency in the macro parser and engine in general and of course you can gain back some by using these features.

5.18 Overload protection

There is an experimental overload protection mechanism that we will test for a while before declaring it stable. The reason for that is that we need to adapt the ConTEXt code base in order to test its usefulness. Protection is achieved via prefixes. Depending on the value of the \overloadmode variable warnings or errors will be triggered. Examples of usage can be found in some documents that come with ConTEXt, so here we just stick to the basics.

```
\mutable \def\foo{...}
\immutable\def\foo{...}
\permanent\def\foo{...}
```



```
\frozen \def\foo{...}
\aliased \def\foo{...}
```

A \mutable macro can always be changed contrary to an \immutable one. For instance a macro that acts as a variable is normally \mutable, while a constant can best be immutable. It makes sense to define a public core macro as \permanent. Primives start out a \permanent ones but with a primitive property instead.

```
\let\relaxone \relax 1: \meaningfull\relaxone
\aliased \let\relaxtwo \relax 2: \meaningfull\relaxtwo
\permanent\let\relaxthree\relax 3: \meaningfull\relaxthree
```

The \meaningfull primitive is like \meaning but report the properties too. The \meaningless companion reports the body of a macro. Anyway, this typesets:

- 1: \relax
- 2: primitive \relax
- 3: permanent \relax

So, the \aliased prefix copies the properties. Keep in mind that a macro package can redefine primitives, but \relax is an unlikely candidate.

There is an extra prefix \noaligned that flags a macro as being valid for \noalign compatible usage (which means that the body must contain that one. The idea is that we then can do this:

\permanent\protected\noaligned\def\foo{\noalign{...}} % \foo is unexpandable

that is: we can have protected macros that don't trigger an error in the parser where there is a look ahead for \noalign which is why normally protection doesn't work well. So: we have macro flagged as permanent (overload protection), being protected (that is, not expandable by default) and a valid equivalent of the noalign primitive. Of course we can also apply the \global and \tolerant prefixes here. The complete repertoire of extra prefixes is:

| frozen | a macro that has to be redefined in a managed way | | |
|------------|--|--|--|
| permanent | a macro that had better not be redefined | | |
| primitive | a primitive that normally will not be adapted | | |
| immutable | a macro or quantity that cannot be changed, it is a constant | | |
| mutable | a macro that can be changed no matter how well protected it is | | |
| instance | a macro marked as (for instance) be generated by an interface | | |
| noaligned | the macro becomes acceptable as \noalign alias | | |
| overloaded | when permitted the flags will be adapted | | |
| enforced | all is permitted (but only in zero mode or ini mode) | | |
| aliased | the macro gets the same flags as the original | | |

The not yet discussed \instance is just a flag with no special meaning which can be used as classifier. The \frozen also protects against overload which brings amount of blockers to four.

To what extent the engine will complain when a property is changed in a way that violates the flags depends on the parameter \overloadmode. When this parameter is set to zero no checking



takes place. More interesting are values larger than zero. If that is the case, when a control sequence is flagged as mutable, it is always permitted to change. When it is set to immutable one can never change it. The other flags determine the kind of checking done. Currently the following overload values are used:

| immutable permanent pr | rimitive f | frozen | instance |
|------------------------|------------|--------|----------|
|------------------------|------------|--------|----------|

| 1 | warning | * | * | * | | |
|---|---------|---|---|---|---|---|
| 2 | error | * | * | * | | |
| 3 | warning | * | * | * | * | |
| 4 | error | * | * | * | * | |
| 5 | warning | * | * | * | * | * |
| 6 | error | * | * | * | * | * |

The even values (except zero) will abort the run. A value of 255 will freeze this parameter. At level five and above the \instance flag is also checked but no drastic action takes place. We use this to signal to the user that a specific instance is redefined (of course the definition macros can check for that too).

The \overloaded prefix can be used to overload a frozen macro. The \enforced is more powerful and forces an overload but that prefix is only effective in ini mode or when it's embedded in the body of a macro or token list at ini time unless of course at runtime the mode is zero.

So far for a short explanation. More details can be found in the ConT_EXt documentation where we can discuss it in a more relevant perspective. It must be noted that this feature only makes sense a controlled situation, that is: user modules or macros of unpredictable origin will probably suffer from warnings and errors when de mode is set to non zero. In ConT_EXt we're okay unless of course users redefine instances but there a warning or error is kind of welcome.

5.19 Constants with \integerdef and \dimendef

It is rather common to store constant values in a register or character definition.

```
\newcount\MyConstantA \MyConstantA 123
\newdimen\MyConstantB \MyConstantB 123pt
\chardef \MyConstantC \MyConstantC 123
```

But in LuaMetaT_FX we also can do this:

```
\integerdef\MyConstantC 456
\dimendef \MyConstantD 456pt
```

These two are stored as efficient as a register but don't occupy a register slot. They can be set as above, need \the for serializations and are seen as valid number or dimension when needed.

Experiments with constant strings made the engine source more complex than I wanted so that features was rejected. Of course we can use the prefixes mentioned in a previous section.



5.20 Serialization with \todimension, \toscaled and \tointeger

These three serializers take a verbose or symbolic quantity:

```
\todimension 10pt \todimension \scratchdimen % with unit
\toscaled 10pt \toscaled \scratchdimen % without unit
\tointeger 10 \tointeger \scratchcounter
```

This is particularly handy in cases where you don't know what you deal with, for instance when a value is stored in a macro. Using \the could fail there while:

\the\dimexpr10pt\relax

is often overkill and gives more noise in a trace.

5.21 Nodes

The ε -TEX primitive \lastnodetype is not honest in reporting the internal numbers as it uses its own values. But you can set \internalcodesmode to a non-zero value to get the real id's instead. In addition there is \lastnodesubtype.

Another last one is \lastnamedcs which holds the last match but this one should be used with care because one never knows if in the meantime something else 'last' has been seen.





6 Fonts

6.1 Introduction

Only traditional font support is built in, anything more needs to be implemented in Lua. This conforms to the LuaTEX philosophy. When you pass a font to the frontend only the dimensions matter, as these are used in typesetting, and optionally ligatures and kerns when you rely on the built-in font handler. For math some extra data is needed, like information about extensibles and next in size glyphs. You can of course put more information in your Lua tables because when such a table is passed to TEX only that what is needed is filtered from it.

Because there is no built-in backend, virtual font information is not used. If you want to be compatible you'd better make sure that your tables are okay, and in that case you can best consult the LuaTEX manual. For instance, parameters like extend are backend related and the standard LuaTEX backend sets the standard here.

6.2 Defining fonts

All TEX fonts are represented to Lua code as tables, and internally as C structures. All keys in the table below are saved in the internal font structure if they are present in the table passed to font.define. When the callback is set, which is needed for \font to work, its function gets the name and size passed, and it has to return a valid font identifier (a positive number).

For the engine to work well, the following information has to be present at the font level:

| KEY | VALUE TYPE | DESCRIPTION |
|------------|------------|--|
| name | string | metric (file) name |
| characters | table | the defined glyphs of this font |
| designsize | number | expected size (default: $655360 == 10pt$) |
| fonts | table | locally used fonts |
| hyphenchar | number | default: TEX's \hyphenchar |
| parameters | hash | default: 7 parameters, all zero |
| size | number | the required scaling (by default the same as designsize) |
| skewchar | number | default: T _E X's \skewchar |
| stretch | number | the 'stretch' |
| shrink | number | the 'shrink' |
| step | number | the 'step' |
| nomath | boolean | this key allows a minor speedup for text fonts; if it is present and |
| | | true, then LuaTEX will not check the character entries for math- |
| | | specific keys |
| oldmath | boolean | this key flags a font as representing an old school $T_{E\!X}$ math font |
| | | and disables the OpenType code path |

The parameters is a hash with mixed key types. There are seven possible string keys, as well as a number of integer indices (these start from 8 up). The seven strings are actually used instead of the bottom seven indices, because that gives a nicer user interface.

The names and their internal remapping are:

| NAME | REMAPPING |
|---------------|-----------|
| slant | 1 |
| space | 2 |
| space_stretch | 3 |
| space_shrink | 4 |
| x_height | 5 |
| quad | 6 |
| extra_space | 7 |

The characters table is a Lua hash table where the keys are integers. When a character in the input is turned into a glyph node, it gets a character code that normally refers to an entry in that table. For proper paragraph building and math rendering the following fields can be present in an entry in the characters table. You can of course add all kind of extra fields. The engine only uses those that it needs for typesetting a paragraph or formula. The subtables that define ligatures and kerns are also hashes with integer keys, and these indices should point to entries in the main characters table.

Providing ligatures and kerns this way permits T_EX to construct ligatures and add inter-character kerning. However, normally you will use an OpenType font in combination with Lua code that does this. In ConT_EXt we have base mode that uses the engine, and node mode that uses Lua. A monospaced font normally has no ligatures and kerns and is normally not processed at all.

| KEY | TYPE | DESCRIPTION |
|------------------|--------|---|
| width | number | width in sp (default 0) |
| height | number | height in sp (default 0) |
| depth | number | depth in sp (default 0) |
| italic | number | italic correction in sp (default 0) |
| top_accent | number | top accent alignment place in sp (default zero) |
| bot_accent | number | bottom accent alignment place, in sp (default zero) |
| left_protruding | number | left protruding factor (\lpcode) |
| right_protruding | number | right protruding factor (\rpcode) |
| expansion_factor | number | expansion factor (\efcode) |
| next | number | 'next larger' character index |
| extensible | table | constituent parts of an extensible recipe |
| vert_variants | table | constituent parts of a vertical variant set |
| horiz_variants | table | constituent parts of a horizontal variant set |
| kerns | table | kerning information |
| ligatures | table | ligaturing information |
| mathkern | table | math cut-in specifications |

For example, here is the character 'f' (decimal 102) in the font cmr10 at 10pt. The numbers that represent dimensions are in scaled points.

```
[102] = {
    ["width"] = 200250,
```



```
["height"] = 455111,
    ["depth"] = 0,
    ["italic"] = 50973,
    ["kerns"] = {
        [63] = 50973,
        [93] = 50973,
        [39] = 50973,
        [33] = 50973,
        [41] = 50973
    },
    ["ligatures"] = {
        [102] = \{ ["char"] = 11, ["type"] = 0 \},
        [108] = \{ ["char"] = 13, ["type"] = 0 \},
        [105] = \{ ["char"] = 12, ["type"] = 0 \}
    }
}
```

Two very special string indexes can be used also: left_boundary is a virtual character whose ligatures and kerns are used to handle word boundary processing. right_boundary is similar but not actually used for anything (yet).

The values of top_accent, bot_accent and mathkern are used only for math accent and superscript placement, see page 101 in this manual for details. The values of left_protruding and right_protruding are used only when \protrudechars is non-zero. Whether or not expansion_factor is used depends on the font's global expansion settings, as well as on the value of \adjustspacing.

A math character can have a next field that points to a next larger shape. However, the presence of extensible will overrule next, if that is also present. The extensible field in turn can be overruled by vert_variants, the OpenType version. The extensible table is very simple:

| KEY | TYPE | DESCRIPTION |
|-----|--------|----------------------------|
| top | number | top character index |
| mid | number | middle character index |
| bot | number | bottom character index |
| rep | number | repeatable character index |

The horiz_variants and vert_variants are arrays of components. Each of those components is itself a hash of up to five keys:

| KEY | TYPE | EXPLANATION |
|----------|--------|---|
| glyph | number | The character index. Note that this is an encoding number, not a name. |
| extender | number | One (1) if this part is repeatable, zero (0) otherwise. |
| start | number | The maximum overlap at the starting side (in scaled points). |
| end | number | The maximum overlap at the ending side (in scaled points). |
| advance | number | The total advance width of this item. It can be zero or missing, then the |
| | | natural size of the glyph for character component is used. |

The kerns table is a hash indexed by character index (and 'character index' is defined as either a non-negative integer or the string value right_boundary), with the values of the kerning to be applied, in scaled points.

The ligatures table is a hash indexed by character index (and 'character index' is defined as either a non-negative integer or the string value right_boundary), with the values being yet another small hash, with two fields:

| KEY | TYPE | DESCRIPTION |
|------|--------|---|
| type | number | the type of this ligature command, default 0 |
| char | number | the character index of the resultant ligature |

The char field in a ligature is required. The type field inside a ligature is the numerical or string value of one of the eight possible ligature types supported by TEX. When TEX inserts a new ligature, it puts the new glyph in the middle of the left and right glyphs. The original left and right glyphs can optionally be retained, and when at least one of them is kept, it is also possible to move the new 'insertion point' forward one or two places. The glyph that ends up to the right of the insertion point will become the next 'left'.

| TEXTUAL (KNUTH) | NUMBER | STRING | RESULT |
|-----------------|--------|--------|--------|
| l + r =: n | 0 | =: | n |
| l + r =: n | 1 | =: | nr |
| l + r =: n | 2 | =: | ln |
| l + r =: n | 3 | =: | lnr |
| l + r =: > n | 5 | =: > | n r |
| l + r =:> n | 6 | =:> | l n |
| l + r =: > n | 7 | =: > | l nr |
| l + r =: >> n | 11 | =: >> | ln r |

The default value is 0, and can be left out. That signifies a 'normal' ligature where the ligature replaces both original glyphs. In this table the | indicates the final insertion point.

6.3 Virtual fonts

Virtual fonts have been introduced to overcome limitations of good old T_EX . They were mostly used for providing a direct mapping from for instance accented characters onto a glyph. The backend was responsible for turning a reference to a character slot into a real glyph, possibly constructed from other glyphs. In our case there is no backend so there is also no need to pass this information through T_EX . But it can of course be part of the font information and because it is a kind of standard, we describe it here.

A character is virtual when it has a commands array as part of the data. A virtual character can itself point to virtual characters but be careful with nesting as you can create loops and overflow the stack (which often indicates an error anyway).

At the font level there can be a an (indexed) fonts table. The values are one- or two-key hashes themselves, each entry indicating one of the base fonts in a virtual font. In case your font is referring to itself in for instance a virtual font, you can use the slot command with a zero font



reference, which indicates that the font itself is used. So, a table looks like this:

```
fonts = {
    { name = "ptmr8a", size = 655360 },
    { name = "psyr", size = 600000 },
    { id = 38 }
}
```

The first referenced font (at index 1) in this virtual font is ptrmr8a loaded at 10pt, and the second is psyr loaded at a little over 9pt. The third one is a previously defined font that is known to LuaTEX as font id 38. The array index numbers are used by the character command definitions that are part of each character.

The commands array is a hash where each item is another small array, with the first entry representing a command and the extra items being the parameters to that command. The frontend is only interested in the dimensions, ligatures and kerns of a font, which is the reason why the TEX engine didn't have to be extended when virtual fonts showed up: dealing with it is up to the driver that comes after the backend. In pdfTEX and LuaTEX that driver is integrated so there the backend also deals with virtual fonts. The first block in the next table is what the standard mentions. The special command is indeed special because it is an extension container. The mentioned engines only support pseudo standards where the content starts with pdf:. The last block is LuaTEX specific and will not be found in native fonts. These entries can be used in virtual fonts that are constructed in Lua.

But ... in LuaMetaTEX there is no backend built in but we might assume that the one provided deals with these entries. However, a provided backend can provide more and that is indeed what happens in ConTEXt. There, because we no longer have compacting (of passed tables) and unpacking (when embedding) of these tables going on we stay in the Lua domain. None of the virtual specification is ever seen in the engine.

| COMMAND | ARGUMENTS | ТҮРЕ | DESCRIPTION |
|---------|-----------|-----------|---|
| font | 1 | number | select a new font from the local fonts table |
| char | 1 | number | typeset this character number from the current font, and move right by the character's width |
| push | 0 | | save current position |
| pop | 0 | | pop position |
| rule | 2 | 2 numbers | output a rule $ht * wd$, and move right. |
| down | 1 | number | move down on the page |
| right | 1 | number | move right on the page |
| special | 1 | string | output a \special command |
| nop | 0 | | do nothing |
| slot | 2 | 2 numbers | a shortcut for the combination of a font and char command |
| node | 1 | node | output this node (list), and move right by the width of this list |
| pdf | 2 | 2 strings | output a pdf literal, the first string is one of origin, page, text, font, direct or raw; if you have one string only origin is assumed |

| lua | 1 | string, function | execute a Lua script when the glyph is embedded; in |
|---------|-----|------------------|--|
| | | | case of a function it gets the font id and character |
| | | | code passed |
| image | 1 | image | output an image (the argument can be either an <im-< td=""></im-<> |
| | | | <pre>age> variable or an image_spec table)</pre> |
| comment | any | any | the arguments of this command are ignored |

When a font id is set to 0 then it will be replaced by the currently assigned font id. This prevents the need for hackery with future id's.

The pdf option also accepts a mode keyword in which case the third argument sets the mode. That option will change the mode in an efficient way (passing an empty string would result in an extra empty lines in the pdf file. This option only makes sense for virtual fonts. The font mode only makes sense in virtual fonts. Modes are somewhat fuzzy and partially inherited from $pdfT_{F}X$.

| MODE | DESCRIPTION |
|--------|--|
| origin | enter page mode and set the position |
| page | enter page mode |
| text | enter text mode |
| font | enter font mode (kind of text mode, only in virtual fonts) |
| always | finish the current string and force a transform if needed |
| raw | finish the current string |

You always need to check what pdf code is generated because there can be all kind of interferences with optimization in the backend and fonts are complicated anyway. Here is a rather elaborate glyph commands example using such keys:

```
commands = {
    { "push" },
                                    -- remember where we are
    { "right", 5000 },
                                    -- move right about 0.08pt
   { "font", 3 },
                                    -- select the fonts[3] entry
    { "char", 97 },
                                    -- place character 97 (ASCII 'a')
 -- { "slot", 2, 97 },
                                    -- an alternative for the previous two
   { "pop" },
                                    -- go all the way back
   { "down", -200000 },
                                    -- move upwards by about 3pt
    { "special", "pdf: 1 0 0 rg" } -- switch to red color
 -- { "pdf", "origin", "1 0 0 rg" } -- switch to red color (alternative)
   { "rule", 500000, 20000 }
                                    -- draw a bar
    { "special", "pdf: 0 g" }
                                    -- back to black
 -- { "pdf", "origin", "0 g" }
                                    -- back to black (alternative)
}
```

The default value for font is always 1 at the start of the commands array. Therefore, if the virtual font is essentially only a re-encoding, then you do usually not have created an explicit 'font' command in the array.



Rules inside of commands arrays are built up using only two dimensions: they do not have depth. For correct vertical placement, an extra down command may be needed.

Regardless of the amount of movement you create within the commands, the output pointer will always move by exactly the width that was given in the width key of the character hash. Any movements that take place inside the commands array are ignored on the upper level.

The special can have a pdf:, pdf:origin:, pdf:page:, pdf:direct: or pdf:raw: prefix. When you have to concatenate strings using the pdf command might be more efficient.

6.4 Additional T_FX commands

6.4.1 Font syntax

LuaT_FX will accept a braced argument as a font name:

 $font\mbox{myfont} = \{cmr10\}$

This allows for embedded spaces, without the need for double quotes. Macro expansion takes place inside the argument.

6.4.2 \fontid and \setfontid

\fontid\font

This primitive expands into a number. The currently used font id is 14. Here are some more:³

| STYLE | COMMAND | FONT ID |
|-------------|---------|-----------|
| normal | \tf | 14 |
| bold | \bf | 18 |
| italic | \it | 23 |
| bold italic | \bi | 24 |

These numbers depend on the macro package used because each one has its own way of dealing with fonts. They can also differ per run, as they can depend on the order of loading fonts. For instance, when in ConTEXt virtual math Unicode fonts are used, we can easily get over a hundred ids in use. Not all ids have to be bound to a real font, after all it's just a number.

The primitive \setfontid can be used to enable a font with the given id, which of course needs to be a valid one.

6.4.3 \glyphoptions

In Lua T_EX the \noligs and \nokerns primitives suppress these features but in LuaMeta T_EX these primitives are gone. They are replace by a more generic control primitive \glyphoptions. This

³ Contrary to LuaT_EX this is now a number so you need to use \number or \the. The same is true for some other numbers and dimensions that for some reason ended up in the serializer that produced a sequence of tokens.



numerical parameter is a bitset with the following fields:

| VALUE | EFFECT |
|-------|-----------------------------------|
| 0×01 | prevent left ligature |
| 0x02 | prevent right ligature |
| 0×04 | block left kern |
| 80x0 | block right kern |
| 0×10 | don't apply expansion |
| 0x20 | don't apply protrusion |
| 0×40 | apply xoffset to width |
| 0×80 | apply yoffset to height and depth |

The effects speak for themselves. They provide detailed control over individual glyph, this because the current value of this option is stored with glyphs.

6.4.4 \glyphxscale, \glyphyscale and \scaledfontdimen

The two scale parameters control the current scaling. They are traditional T_EX integer parameters that operate independent of each other. The scaling is reflected in the dimensions of glyphs as well as in the related font dimensions, which means that units like ex and em work as expected. If you query a font dimensions with \fontdimen you get the raw value but with \scaledfontdimen you get the useable value.

6.4.5 \glyphxoffset, \glyphyoffset

These two parameters control the horizontal and vertical shift of glyphs with, when applied to a stretch of them, the horizontal offset probably being the least useful.

6.4.6 \glyph

This command is a variation in \char that takes keywords:

| KEYWORD | EFFECT | type |
|---------|----------------------------|------------|
| xoffset | (virtual) horizontal shift | dimension |
| yoffset | (virtual) vertical shift | dimension |
| xscale | horizontal scaling | integer |
| yscale | vertical scaling | integer |
| options | glyph options | bitset |
| font | font | identifier |
| id | font | integer |

The values default to the currently set values. Here is a ConT_EXt example:

```
\ruledhbox{
  \ruledhbox{\glyph yoffset 1ex options 0 123}
  \ruledhbox{\glyph xoffset .5em yoffset 1ex options "C0 125}
```



\ruledhbox{baseline\glyphyoffset 1ex \glyphxscale 800 \glyphyscale\glyphxscale raised}
}

Visualized:

\[\] \] \] \] \] \] \] \[\] \] \] \[\] \] \[\] \] \[\] \] \[\] \[\] \] \[\] \] \[\] \[\] \] \[\] \] \[\] \[\] \[\] \] \[\] \[\] \[\] \] \[\] \[\] \[\] \] \[\] \[\] \[\] \[\] \] \[\] \[\] \[\] \] \[\] \[\] \[\] \[\] \] \[

6.4.7 \nospaces

This new primitive can be used to overrule the usual \spaceskip related heuristics when a space character is seen in a text flow. The value 1 triggers no injection while 2 results in injection of a zero skip. In figure 6.1 we see the results for four characters separated by a space.

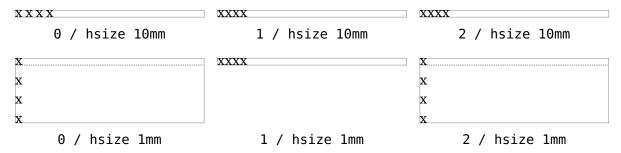


Figure 6.1 The \nospaces options.

6.4.8 \protrusionboundary

The protrusion detection mechanism is enhanced a bit to enable a bit more complex situations. When protrusion characters are identified some nodes are skipped:

- zero glue
- penalties
- empty discretionaries
- normal zero kerns
- rules with zero dimensions
- math nodes with a surround of zero
- dir nodes
- empty horizontal lists
- local par nodes
- inserts, marks and adjusts
- boundaries
- whatsits

Because this can not be enough, you can also use a protrusion boundary node to make the next node being ignored. When the value is 1 or 3, the next node will be ignored in the test when locating a left boundary condition. When the value is 2 or 3, the previous node will be ignored when locating a right boundary condition (the search goes from right to left). This permits protrusion combined with for instance content moved into the margin:

\protrusionboundary1\llap{!\quad}«Who needs protrusion?»

6.5 The Lua font library

6.5.1 Introduction

The Lua font library is reduced to a few commands. Contrary to $LuaT_EX$ there is no loading of tfm or vf files. The explanation of the following commands is in the $LuaT_EX$ manual.

| FUNCTION | DESCRIPTION |
|---------------|---|
| current | returns the id of the currently active font |
| max | returns the last assigned font identifier |
| setfont | enables a font setfont (sets the current font id) |
| addcharacters | adds characters to a font |
| define | defined a font |
| id | returns the id that relates to a command name |

For practical reasons the management of font identifiers is still done by T_EX but it can become an experiment to delegate that to Lua as well.

6.5.2 Defining a font with define, addcharacters and setfont

Normally you will use a callback to define a font but there's also a Lua function that does the job.

```
id = font.define( f)
```

Within reasonable bounds you can extend a font after it has been defined. Because some properties are best left unchanged this is limited to adding characters.

```
font.addcharacters(<number n>,  f)
```

The table passed can have the fields characters which is a (sub)table like the one used in define, and for virtual fonts a fonts table can be added. The characters defined in the characters table are added (when not yet present) or replace an existing entry. Keep in mind that replacing can have side effects because a character already can have been used. Instead of posing restrictions we expect the user to be careful. The setfont helper is a more drastic replacer and only works when a font has not been used yet.

6.5.3 Font ids: id, max and current

```
<number> i = font.id(<string> csname)
```

This returns the font id associated with csname, or -1 if csname is not defined.

```
<number> i = font.max()
```

This is the largest used index so far. The currently active font id can be queried or set with:



```
<number> i = font.current()
font.current(<number> i)
```

6.5.4 Glyph data: \glyphdata, \glyphscript, \glyphstate

These primitives can be used to set an additional glyph properties. Of course it's very macro package dependant what is done with that. It started with just the first one as experiment, simply because we had some room left in the glyph data structure. It's basically an single attribute. Then, when we got rid of the ligature pointer we could either drop it or use that extra field for some more, and because $ConT_EXt$ already used the data field, that is what happened. The script and state fields are shorts, that is, they run from zero to 0xFFFF where we assume that zero means 'unset'. Although they can be used for whatever purpose their use in $ConT_EXt$ is fixed.



7 Languages, characters, fonts and glyphs

7.1 Introduction

LuaTEX's internal handling of the characters and glyphs that eventually become typeset is quite different from the way TEX82 handles those same objects. The easiest way to explain the difference is to focus on unrestricted horizontal mode (i.e. paragraphs) and hyphenation first. Later on, it will be easy to deal with the differences that occur in horizontal and math modes.

In TEX82, the characters you type are converted into char node records when they are encountered by the main control loop. TEX attaches and processes the font information while creating those records, so that the resulting 'horizontal list' contains the final forms of ligatures and implicit kerning. This packaging is needed because we may want to get the effective width of for instance a horizontal box.

When it becomes necessary to hyphenate words in a paragraph, TEX converts (one word at time) the char node records into a string by replacing ligatures with their components and ignoring the kerning. Then it runs the hyphenation algorithm on this string, and converts the hyphenated result back into a 'horizontal list' that is consecutively spliced back into the paragraph stream. Keep in mind that the paragraph may contain unboxed horizontal material, which then already contains ligatures and kerns and the words therein are part of the hyphenation process.

Those char node records are somewhat misnamed, as they are glyph positions in specific fonts, and therefore not really 'characters' in the linguistic sense. There is no language information inside the char node records at all. Instead, language information is passed along using language whatsit nodes inside the horizontal list.

In LuaTEX, the situation is quite different. The characters you type are always converted into glyph node records with a special subtype to identify them as being intended as linguistic characters. LuaTEX stores the needed language information in those records, but does not do any font-related processing at the time of node creation. It only stores the index of the current font and a reference to a character in that font.

When it becomes necessary to typeset a paragraph, LuaTEX first inserts all hyphenation points right into the whole node list. Next, it processes all the font information in the whole list (creating ligatures and adjusting kerning), and finally it adjusts all the subtype identifiers so that the records are 'glyph nodes' from now on.

7.2 Characters, glyphs and discretionaries

 T_EX82 (including pdf T_EX) differentiates between char nodes and lig nodes. The former are simple items that contained nothing but a 'character' and a 'font' field, and they lived in the same memory as tokens did. The latter also contained a list of components, and a subtype indicating whether this ligature was the result of a word boundary, and it was stored in the same place as other nodes like boxes and kerns and glues. In LuaMeta T_EX we no longer keep the list of components with the glyph node.



In LuaT_EX, these two types are merged into one, somewhat larger structure called a glyph node. Besides having the old character, font, and component fields there are a few more, like 'attr' that we will see in section 9.2.12, these nodes also contain a subtype, that codes four main types and two additional ghost types. For ligatures, multiple bits can be set at the same time (in case of a single-glyph word).

- character, for characters to be hyphenated: the lowest bit (bit 0) is set to 1.
- glyph, for specific font glyphs: the lowest bit (bit 0) is not set.
- ▶ ligature, for constructed ligatures bit 1 is set.

The glyph nodes also contain language data, split into four items that were current when the node was created: the \setlanguage (15 bits), \lefthyphenmin (8 bits), \righthyphenmin (8 bits), and \uchyph (1 bit).

Incidentally, LuaT_EX allows 16383 separate languages, and words can be 256 characters long. The language is stored with each character. You can set \firstvalidlanguage to for instance 1 and make thereby language 0 an ignored hyphenation language.

The new primitive \hyphenationmin can be used to signal the minimal length of a word. This value is stored with the (current) language.

Because the $\uberrule uchyph$ value is saved in the actual nodes, its handling is subtly different from T_EX82 : changes to $\uberrule uchyph$ become effective immediately, not at the end of the current partial paragraph.

Typeset boxes now always have their language information embedded in the nodes themselves, so there is no longer a possible dependency on the surrounding language settings. In T_EX82 , a mid-paragraph statement like \unhbox0 would process the box using the current paragraph language unless there was a \setlanguage issued inside the box. In Lua T_EX , all language variables are already frozen.

In traditional T_EX the process of hyphenation is driven by lccodes. In LuaT_EX we made this dependency less strong. There are several strategies possible. When you do nothing, the currently used lccodes are used, when loading patterns, setting exceptions or hyphenating a list.

When you set \savinghyphcodes to a value greater than zero the current set of lccodes will be saved with the language. In that case changing a lccode afterwards has no effect. However, you can adapt the set with:

\hjcode`a=`a

This change is global which makes sense if you keep in mind that the moment that hyphenation happens is (normally) when the paragraph or a horizontal box is constructed. When \savinghy-phcodes was zero when the language got initialized you start out with nothing, otherwise you already have a set.

When a $\$ is indicates the to be used length. In the following example we map a character (x) onto another one in the patterns and tell the engine that α counts as two characters. Because traditionally zero itself is reserved for inhibiting hyphenation, a value of 32 counts as zero.

Here are some examples (we assume that French patterns are used):



```
foobar foo-bar hjcode `x=`o fxxbar fxx-bar fxx-bar dipus dip
```

Carrying all this information with each glyph would give too much overhead and also make the process of setting up these codes more complex. A solution with hjcode sets was considered but rejected because in practice the current approach is sufficient and it would not be compatible anyway.

Beware: the values are always saved in the format, independent of the setting of \savinghyph-codes at the moment the format is dumped.

A boundary node normally would mark the end of a word which interferes with for instance discretionary injection. For this you can use the \wordboundary as a trigger. Here are a few examples of usage:

```
discrete---discrete
  dis-
  crete-
  dis-
  crete
discrete\discretionary{}{}{---}discrete
  discrete
  discrete
discrete\wordboundary\discretionary{}{}{---}discrete
  dis-
  crete
  discrete
discrete\wordboundary\discretionary{}{}{---}\wordboundary discrete
  dis-
  crete
  dis-
  crete
discrete\wordboundary\discretionary{---}{}{}\wordboundary discrete
  dis-
  crete-
  dis-
  crete
```



We only accept an explicit hyphen when there is a preceding glyph and we skip a sequence of explicit hyphens since that normally indicates a -- or --- ligature in which case we can in a worse case usage get bad node lists later on due to messed up ligature building as these dashes are ligatures in base fonts. This is a side effect of separating the hyphenation, ligaturing and kerning steps.

The start and end of a sequence of characters is signalled by a glue, penalty, kern or boundary node. But by default also a hlist, vlist, rule, dir, whatsit, insert, and adjust node indicate a start or end. You can omit the last set from the test by setting flags in \hyphenationmode:

| VALUE | BEHAVIOUR | |
|-------|-----------------------------|--|
| | not strict | |
| 64 | strict start | |
| 128 | strict end | |
| 192 | strict start and strict end | |

The word start is determined as follows:

| NODE | BEHAVIOUR |
|-----------|---|
| boundary | yes when wordboundary |
| hlist | when the start bit is set |
| vlist | when the start bit is set |
| rule | when the start bit is set |
| dir | when the start bit is set |
| whatsit | when the start bit is set |
| glue | yes |
| math | skipped |
| glyph | exhyphenchar (one only) : yes (so no - —) |
| otherwise | yes |

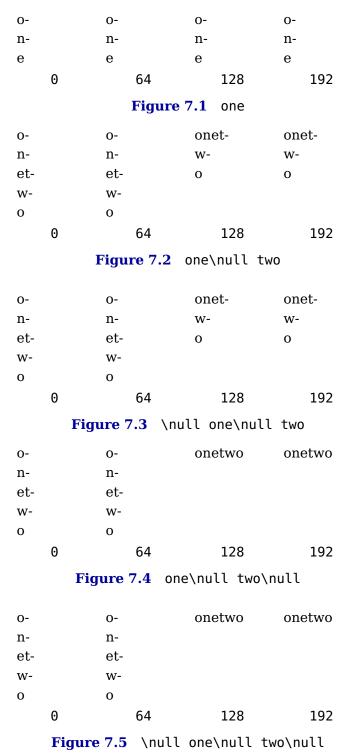
The word end is determined as follows:

| NODE | BEHAVIOUR |
|----------|--|
| boundary | yes |
| glyph | yes when different language |
| glue | yes |
| penalty | yes |
| kern | yes when not italic (for some historic reason) |
| hlist | when the end bit is set |
| vlist | when the end bit is set |
| rule | when the end bit is set |
| dir | when the end bit is set |
| whatsit | when the end bit is set |
| ins | when the end bit is set |
| adjust | when the end bit is set |

Figures 7.1 upto 7.5 show some examples. In all cases we set the \min values to 1 and \max sure



that the words hyphenate at each character.



In traditional T_EX ligature building and hyphenation are interwoven with the line break mechanism. In Lua T_EX these phases are isolated. As a consequence we deal differently with (a sequence of) explicit hyphens. We already have added some control over aspects of the hyphen-

Hyphenation and discretionary injection is driven by a mode parameter which is a bitset made

ation and yet another one concerns automatic hyphens (e.g. - characters in the input).



from the following values, some of which we saw in the previous examples.

- honour (normal) \discretionary's
 turn into (automatic) discretionaries
 turn \- into (explicit) discretionaries
- 8 hyphenate (syllable) according to language
- 16 hyphenate uppercase characters too (replaces \uchyph
- 32 permit break at an explicit hyphen (border cases)
- traditional T_EX compatibility wrt the start of a word
- 128 traditional T_FX compatibility wrt the end of a word
- 256 use \automatichyphenpenalty
- use \explicithyphenpenalty
- 1024 turn glue in discretionaries into kerns
- 2048 okay, let's be even more tolerant in discretionaries
- 4096 and again we're more permissive
- 16384 controls how successive explicit discretionaries are handled in base mode
- 8192 treat all discretionaries equal when breaking lines (in all three passes)
- 32768 kick in the handler (experiment)
- 65536 feedback compound snippets

Some of these options are still experimental, simply because not all aspects and side effects have been explored. You can find some experimental use cases in ConT_FXt.

7.3 The main control loop

In LuaT_EX's main loop, almost all input characters that are to be typeset are converted into glyph node records with subtype 'character', but there are a few exceptions.

- 1. The \accent primitive creates nodes with subtype 'glyph' instead of 'character': one for the actual accent and one for the accentee. The primary reason for this is that \accent in TEX82 is explicitly dependent on the current font encoding, so it would not make much sense to attach a new meaning to the primitive's name, as that would invalidate many old documents and macro packages. A secondary reason is that in TEX82, \accent prohibits hyphenation of the current word. Since in LuaTEX hyphenation only takes place on 'character' nodes, it is possible to achieve the same effect. Of course, modern Unicode aware macro packages will not use the \accent primitive at all but try to map directly on composed characters.
 - This change of meaning did happen with \char, that now generates 'glyph' nodes with a character subtype. In traditional TEX there was a strong relationship between the 8-bit input encoding, hyphenation and glyphs taken from a font. In LuaTEX we have utf input, and in most cases this maps directly to a character in a font, apart from glyph replacement in the font engine. If you want to access arbitrary glyphs in a font directly you can always use Lua to do so, because fonts are available as Lua table.
- 2. All the results of processing in math mode eventually become nodes with 'glyph' subtypes. In fact, the result of processing math is just a regular list of glyphs, kerns, glue, penalties, boxes etc.
- 3. Automatic discretionaries are handled differently. TFX82 inserts an empty discretionary after



sensing an input character that matches the \hyphenchar in the current font. This test is wrong in our opinion: whether or not hyphenation takes place should not depend on the current font, it is a language property.⁴

In LuaT_EX, it works like this: if LuaT_EX senses a string of input characters that matches the value of the new integer parameter \exhyphenchar, it will insert an explicit discretionary after that series of nodes. Initially T_EX sets the \exhyphenchar=`\-. Incidentally, this is a global parameter instead of a language-specific one because it may be useful to change the value depending on the document structure instead of the text language.

The insertion of discretionaries after a sequence of explicit hyphens happens at the same time as the other hyphenation processing, *not* inside the main control loop.

The only use LuaTEX has for \hyphenchar is at the check whether a word should be considered for hyphenation at all. If the \hyphenchar of the font attached to the first character node in a word is negative, then hyphenation of that word is abandoned immediately. This behaviour is added for backward compatibility only, and the use of \hyphenchar=-1 as a means of preventing hyphenation should not be used in new LuaTEX documents.

- 4. The \setlanguage command no longer creates whatsits. The meaning of \setlanguage is changed so that it is now an integer parameter like all others. That integer parameter is used in \glyph_node creation to add language information to the glyph nodes. In conjunction, the \language primitive is extended so that it always also updates the value of \setlanguage.
- 5. The \noboundary command (that prohibits word boundary processing where that would normally take place) now does create nodes. These nodes are needed because the exact place of the \noboundary command in the input stream has to be retained until after the ligature and font processing stages.
- 6. There is no longer a main_loop label in the code. Remember that TEX82 did quite a lot of processing while adding char_nodes to the horizontal list? For speed reasons, it handled that processing code outside of the 'main control' loop, and only the first character of any 'word' was handled by that 'main control' loop. In LuaTEX, there is no longer a need for that (all hard work is done later), and the (now very small) bits of character-handling code have been moved back inline. When \tracingcommands is on, this is visible because the full word is reported, instead of just the initial character.

Because we tend to make hard coded behaviour configurable a few new primitives have been added:

\hyphenpenaltymode
\automatichyphenpenalty
\explicithyphenpenalty

The usage of these penalties is controlled by the \hyphenationmode flags 256 and 512 and when these are not set \exhyphenpenalty is used.

You can use the \tracinghyphenation variable to get a bit more information about what happens.

⁴ When T_EX showed up we didn't have Unicode yet and being limited to eight bits meant that one sometimes had to compromise between supporting character input, glyph rendering, hyphenation.



| VALUE | EFFECT |
|-------|---|
| 1 | report redundant pattern (happens by default in LuaTEX) |
| 2 | report words that reach the hyphenator and got treated |
| 3 | show the result of a hyphenated word (a node list) |

7.4 Loading patterns and exceptions

Although we keep the traditional approach towards hyphenation (which is still superior) the implementation of the hyphenation algorithm in LuaTeX is quite different from the one in TeX82.

After expansion, the argument for \patterns has to be proper utf8 with individual patterns separated by spaces, no \char or \chardefd commands are allowed. The current implementation is quite strict and will reject all non-Unicode characters. Likewise, the expanded argument for \hyphenation also has to be proper utf8, but here a bit of extra syntax is provided:

- 1. Three sets of arguments in curly braces ({}{}{) indicate a desired complex discretionary, with arguments as in \discretionary's command in normal document input.
- 2. A indicates a desired simple discretionary, cf. \- and \discretionary{-}{}{} in normal document input.
- 3. Internal command names are ignored. This rule is provided especially for \discretionary, but it also helps to deal with \relax commands that may sneak in.
- 4. An = indicates a (non-discretionary) hyphen in the document input.

The expanded argument is first converted back to a space-separated string while dropping the internal command names. This string is then converted into a dictionary by a routine that creates key-value pairs by converting the other listed items. It is important to note that the keys in an exception dictionary can always be generated from the values. Here are a few examples:

| VALUE | IMPLIED KEY (INPUT) | EFFECT |
|------------------------|---------------------|---|
| ta-ble | table | <pre>ta\-ble (= ta\discretionary{-}{}{}ble)</pre> |
| $ba\{k-\}\{\}\{c\}ken$ | backen | <pre>ba\discretionary{k-}{}{c}ken</pre> |

The resultant patterns and exception dictionary will be stored under the language code that is the present value of \language.

In the last line of the table, you see there is no \discretionary command in the value: the command is optional in the T_EX -based input syntax. The underlying reason for that is that it is conceivable that a whole dictionary of words is stored as a plain text file and loaded into $LuaT_EX$ using one of the functions in the Lua language library. This loading method is quite a bit faster than going through the T_EX language primitives, but some (most?) of that speed gain would be lost if it had to interpret command sequences while doing so.

It is possible to specify extra hyphenation points in compound words by using {-}{}{-} for the explicit hyphen character (replace - by the actual explicit hyphen character if needed). For example, this matches the word 'multi-word-boundaries' and allows an extra break inbetween 'boun' and 'daries':

\hyphenation{multi{-}{}{-}word{-}{}{-}boun-daries}



The motivation behind the ε -T_EX extension \savinghyphcodes was that hyphenation heavily depended on font encodings. This is no longer true in LuaT_EX, and the corresponding primitive is basically ignored. Because we now have \hjcode, the case related codes can be used exclusively for \uppercase and \lowercase.

The three curly brace pair pattern in an exception can be somewhat unexpected so we will try to explain it by example. The pattern $foo\{\}\{\}\{x\}$ pattern creates a lookup fooxbar and the pattern $foo\{\}\{\}\}$ bar creates foobar. Then, when a hit happens there is a replacement text (x) or none. Because we introduced penalties in discretionary nodes, the exception syntax now also can take a penalty specification. The value between square brackets is a multiplier for \exceptionpenalty. Here we have set it to 10000 so effectively we get 30000 in the example.

| x{a-}{-b}{}x{a-}{-b}{}x{a-}{-b}{}xx | | | |
|-------------------------------------|-------|-------|-------------|
| 10em | 3em | 0em | 6em |
| 123 xxxxxx 123 | 123 | 123 | 123 xxxxxx |
| | xxa- | xa- | xxxxxx xxa- |
| | -bxa- | -bxa- | -bxxxx xxa- |
| | -bxa- | -bxa- | -bxxxx 123 |
| | -bxx | -bxa- | |
| | 123 | -bxx | |
| | | 123 | |

| x{a-}{-b}{}x{a-}{-b}{}[3]x{a-}{-b}{}[1]x{a-}{-b}{}xx | | | |
|--|---------|---------|-------------|
| 10em | 3em | 0em | 6em |
| 123 xxxxxx 123 | 123 | 123 | 123 xxxxa- |
| | xa- | xa- | -bxx xxxxxx |
| | -bxxxa- | -bxxxa- | xxxxxx xa- |
| | -bxx | -bxx | -bxxxxx 123 |
| | 123 | 123 | |

| z{a-}{-b}{z}{a-}{-b}{z}{a-}{-b}{z}{a-}{-b}{z}z | | | |
|--|-------|-------|--------------|
| 10em | 3em | 0em | 6em |
| 123 zzzzzz 123 | 123 | 123 | 123 zzzzzz |
| | za- | za- | zzzzzz zzza- |
| | -bza- | -bza- | -bzz zzzzzz |
| | -bza- | -bza- | 123 |
| | - b | - b | |
| | 123 | a- | |
| | | -b23 | |

| z{a-}{-b}{z}{a-}{-b}{z}[3]{a-}{-b}{z}[1]{a-}{-b}{z}z | | | |
|--|--------|--------|-------------|
| 10em | 3em | 0em | 6em |
| 123 zzzzzz 123 | 123 | 123 | 123 zzzzzz |
| | za- | za- | zzzzzz za- |
| | -bzzzz | -bzzzz | -bzzzz a- |
| | 123 | a- | -bzzzzz 123 |
| | | -b23 | |

7.5 Applying hyphenation

The internal structures Lua T_EX uses for the insertion of discretionaries in words is very different from the ones in T_EX82 , and that means there are some noticeable differences in handling as well.

First and foremost, there is no 'compressed trie' involved in hyphenation. The algorithm still reads pattern files generated by Patgen, but $LuaT_EX$ uses a finite state hash to match the patterns against the word to be hyphenated. This algorithm is based on the 'libhnj' library used by OpenOffice, which in turn is inspired by T_EX .

There are a few differences between LuaT_EX and T_EX82 that are a direct result of the implementation:

- ► LuaT_EX happily hyphenates the full Unicode character range.
- ▶ Pattern and exception dictionary size is limited by the available memory only, all allocations are done dynamically. The trie-related settings in texmf.cnf are ignored.
- ▶ Because there is no 'trie preparation' stage, language patterns never become frozen. This means that the primitive \patterns (and its Lua counterpart language.patterns) can be used at any time, not only in iniT_FX.
- Only the string representation of \patterns and \hyphenation is stored in the format file. At format load time, they are simply re-evaluated. It follows that there is no real reason to preload languages in the format file. In fact, it is usually not a good idea to do so. It is much smarter to load patterns no sooner than the first time they are actually needed.
- LuaT_EX uses the language-specific variables \prehyphenchar and \posthyphenchar in the creation of implicit discretionaries, instead of T_EX82's \hyphenchar, and the values of the language-specific variables \preexhyphenchar and \postexhyphenchar for explicit discretionaries (instead of T_EX82's empty discretionary).
- ▶ The value of the two counters related to hyphenation, \hyphenpenalty and \exhyphenpenalty, are now stored in the discretionary nodes. This permits a local overload for explicit \discretionary commands. The value current when the hyphenation pass is applied is used. When no callbacks are used this is compatible with traditional TeX. When you apply the Lua language.hyphenate function the current values are used.
- The hyphenation exception dictionary is maintained as key-value hash, and that is also dynamic, so the hyph size setting is not used either.

Because we store penalties in the disc node the \discretionary command has been extended to accept an optional penalty specification, so you can do the following:



\hsize1mm

- 1: foo $\ \$ 10000 \ discretionary {}{}} bar \ par
- 2:foo\discretionary penalty 10000 {}{}bar\par
- 3:foo\discretionary{}{}{bar\par

This results in:

- 1:foobar
- 2:foobar
- 3:foo
- bar

Inserted characters and ligatures inherit their attributes from the nearest glyph node item (usually the preceding one, but the following one for the items inserted at the left-hand side of a word).

Word boundaries are no longer implied by font switches, but by language switches. One word can have two separate fonts and still be hyphenated correctly (but it can not have two different languages, the \setlanguage command forces a word boundary).

All languages start out with \prehyphenchar=`\-, \posthyphenchar=0, \preexhyphenchar=0 and \postexhyphenchar=0. When you assign the values of one of these four parameters, you are actually changing the settings for the current \language, this behaviour is compatible with \patterns and \hyphenation.

LuaT_EX also hyphenates the first word in a paragraph. Words can be up to 256 characters long (up from 64 in T_EX82). Longer words are ignored right now, but eventually either the limitation will be removed or perhaps it will become possible to silently ignore the excess characters (this is what happens in T_EX82, but there the behaviour cannot be controlled).

If you are using the Lua function language.hyphenate, you should be aware that this function expects to receive a list of 'character' nodes. It will not operate properly in the presence of 'glyph', 'ligature', or 'ghost' nodes, nor does it know how to deal with kerning.

7.6 Applying ligatures and kerning

After all possible hyphenation points have been inserted in the list, LuaTEX will process the list to convert the 'character' nodes into 'glyph' and 'ligature' nodes. This is actually done in two stages: first all ligatures are processed, then all kerning information is applied to the result list. But those two stages are somewhat dependent on each other: If the used font makes it possible to do so, the ligaturing stage adds virtual 'character' nodes to the word boundaries in the list. While doing so, it removes and interprets \noboundary nodes. The kerning stage deletes those word boundary items after it is done with them, and it does the same for 'ghost' nodes. Finally, at the end of the kerning stage, all remaining 'character' nodes are converted to 'glyph' nodes.

This separation is worth mentioning because, if you overrule from Lua only one of the two callbacks related to font handling, then you have to make sure you perform the tasks normally done by LuaTEX itself in order to make sure that the other, non-overruled, routine continues to function properly.



Although we could improve the situation the reality is that in modern OpenType fonts ligatures can be constructed in many ways: by replacing a sequence of characters by one glyph, or by selectively replacing individual glyphs, or by kerning, or any combination of this. Add to that contextual analysis and it will be clear that we have to let Lua do that job instead. The generic font handler that we provide (which is part of ConTEXt) distinguishes between base mode (which essentially is what we describe here and which delegates the task to TEX) and node mode (which deals with more complex fonts.

In so called base mode, where TEX does the work, the ligature construction (normally) goes in small steps. An f followed by an f becomes an ff ligatures and that one followed by an i can become a ffi ligature. The situation can be complicated by hyphenation points between these characters. When there are several in a ligature collapsing happens. Flag "4000 in the hyphenationmode variable determines if this happens lazy or greedy, i.e. the first hyphen wins or the last one does. In practice a ConTEXt user won't have to deal with this because most fonts are processed in node mode.

7.7 Breaking paragraphs into lines

This code is almost unchanged, but because of the above-mentioned changes with respect to discretionaries and ligatures, line breaking will potentially be different from traditional T_EX . The actual line breaking code is still based on the T_EX82 algorithms, and there can be no discretionaries inside of discretionaries. But, as patterns evolve and font handling can influence discretionaries, you need to be aware of the fact that long term consistency is not an engine matter only.

But that situation is now fairly common in LuaTeX, due to the changes to the ligaturing mechanism. And also, the LuaTeX discretionary nodes are implemented slightly different from the TeX82 nodes: the no_break text is now embedded inside the disc node, where previously these nodes kept their place in the horizontal list. In traditional TeX the discretionary node contains a counter indicating how many nodes to skip, but in LuaTeX we store the pre, post and replace text in the discretionary node.

The combined effect of these two differences is that LuaTEX does not always use all of the potential breakpoints in a paragraph, especially when fonts with many ligatures are used. Of course kerning also complicates matters here.

7.8 The language library

7.8.1 new and id

This library provides the interface to $LuaT_EX$'s structure representing a language, and the associated functions.

```
<language> l = language.new()
<language> l = language.new(<number> id)
```

This function creates a new userdata object. An object of type <language> is the first argument



to most of the other functions in the language library. These functions can also be used as if they were object methods, using the colon syntax. Without an argument, the next available internal id number will be assigned to this object. With argument, an object will be created that links to the internal language with that id number.

```
<number> n = language.id(<language> l)
```

The number returned is the internal \language id number this object refers to.

7.8.2 hyphenation

You can load exceptions with:

```
<string> n = language.hyphenation(<language> l)
language.hyphenation(<language> l, <string> n)
```

When no string is given (the first example) a string with all exceptions is returned.

7.8.3 clearhyphenation and clean

This either returns the current hyphenation exceptions for this language, or adds new ones. The syntax of the string is explained in section 7.4.

```
language.clearhyphenation(<language> l)
```

This call clears the exception dictionary (string) for this language.

```
<string> n = language.clean(<language> l, <string> o)
<string> n = language.clean(<string> o)
```

This function creates a hyphenation key from the supplied hyphenation value. The syntax of the argument string is explained in section 7.4. This function is useful if you want to do something else based on the words in a dictionary file, like spell-checking.

7.8.4 patterns and clearpatterns

```
<string> n = language.patterns(<language> l)
language.patterns(<language> l, <string> n)
```

This adds additional patterns for this language object, or returns the current set. The syntax of this string is explained in section 7.4.

```
language.clearpatterns(<language> l)
```

This can be used to clear the pattern dictionary for a language.



7.8.5 hyphenationmin

This function sets (or gets) the value of the T_EX parameter \hyphenationmin.

```
n = language.hyphenationmin(<language> l)
language.hyphenationmin(<language> l, <number> n)
```

7.8.6 [pre|post][ex|]hyphenchar

```
<number> n = language.prehyphenchar(<language> l)
language.prehyphenchar(<language> l, <number> n)
<number> n = language.posthyphenchar(<language> l)
language.posthyphenchar(<language> l, <number> n)
```

These two are used to get or set the 'pre-break' and 'post-break' hyphen characters for implicit hyphenation in this language. The intial values are decimal 45 (hyphen) and decimal 0 (indicating emptiness).

```
<number> n = language.preexhyphenchar(<language> l)
language.preexhyphenchar(<language> l, <number> n)
<number> n = language.postexhyphenchar(<language> l)
language.postexhyphenchar(<language> l, <number> n)
```

These gets or set the 'pre-break' and 'post-break' hyphen characters for explicit hyphenation in this language. Both are initially decimal 0 (indicating emptiness).

7.8.7 hyphenate

The next call inserts hyphenation points (discretionary nodes) in a node list. If tail is given as argument, processing stops on that node. Currently, success is always true if head (and tail, if specified) are proper nodes, regardless of possible other errors.

```
<boolean> success = language.hyphenate(<node> head)
<boolean> success = language.hyphenate(<node> head, <node> tail)
```

Hyphenation works only on 'characters', a special subtype of all the glyph nodes with the node subtype having the value 1. Glyph modes with different subtypes are not processed. See section 7.2 for more details.

7.8.8 [set|get]hjcode

The following two commands can be used to set or query hj codes:

```
language.sethjcode(<language> l, <number> char, <number> usedchar)
<number> usedchar = language.gethjcode(<language> l, <number> char)
```



When you set a hjcode the current sets get initialized unless the set was already initialized due to \savinghyphcodes being larger than zero.





8 Math

8.1 Traditional alongside OpenType

At this point there is no difference between LuaMetaTEX and LuaTEX with respect to math. The handling of mathematics in LuaTEX differs quite a bit from how TEX82 (and therefore pdfTEX) handles math. First, LuaTEX adds primitives and extends some others so that Unicode input can be used easily. Second, all of TEX82's internal special values (for example for operator spacing) have been made accessible and changeable via control sequences. Third, there are extensions that make it easier to use OpenType math fonts. And finally, there are some extensions that have been proposed or considered in the past that are now added to the engine.

8.2 Unicode math characters

Character handling is now extended up to the full Unicode range (the \U prefix), which is compatible with $X_{\overline{H}}T_{\overline{E}}X$.

The math primitives from T_EX are kept as they are, except for the ones that convert from input to math commands: mathcode, and delcode. These two now allow for a 21-bit character argument on the left hand side of the equals sign.

Some of the new $LuaT_EX$ primitives read more than one separate value. This is shown in the tables below by a plus sign.

The input for such primitives would look like this:

\def\overbrace{\Umathaccent 0 1 "23DE }

The altered T_EX82 primitives are:

| PRIMITIVE | MIN | MAX | | MIN | MAX |
|-----------|-----|--------|---|-----|--------|
| \mathcode | 0 | 10FFFF | = | 0 | 8000 |
| \delcode | 0 | 10FFFF | = | 0 | FFFFFF |

The unaltered ones are:

| PRIMITIVE | MIN | MAX |
|--------------|-----|---------|
| \mathchardef | 0 | 8000 |
| \mathchar | 0 | 7FFF |
| \mathaccent | 0 | 7FFF |
| \delimiter | 0 | 7FFFFFF |
| \radical | 0 | 7FFFFFF |

For practical reasons \mathchardef will silently accept values larger that 0x8000 and interpret it as \Umathcharnumdef. This is needed to satisfy older macro packages.

The following new primitives are compatible with X_TT_FX:

| PRIMITIVE | MIN | MAX | | MIN | MAX |
|---|-----------|-------------|---|-----------|-------------|
| \Umathchardef | 0+0+0 | 7+FF+10FFFF | | | |
| $\$ $\$ $\$ $\$ $\$ $\$ $\$ $\$ $\$ $\$ | -80000000 | 7FFFFFF | | | |
| \Umathcode | 0 | 10FFFF | = | 0+0+0 | 7+FF+10FFFF |
| \Udelcode | 0 | 10FFFF | = | 0+0 | FF+10FFFF |
| \Umathchar | 0+0+0 | 7+FF+10FFFF | | | |
| \Umathaccent | 0+0+0 | 7+FF+10FFFF | | | |
| \Udelimiter | 0+0+0 | 7+FF+10FFFF | | | |
| \Uradical | 0+0 | FF+10FFFF | | | |
| \Umathcharnum | -80000000 | 7FFFFFF | | | |
| \Umathcodenum | 0 | 10FFFF | = | -80000000 | 7FFFFFF |
| \Udelcodenum | 0 | 10FFFF | = | -80000000 | 7FFFFFFF |

Specifications typically look like:

```
\Umathchardef\xx="1"0"456
\Umathcode 123="1"0"789
```

The new primitives that deal with delimiter-style objects do not set up a 'large family'. Selecting a suitable size for display purposes is expected to be dealt with by the font via the \Umathoperatorsize parameter.

For some of these primitives, all information is packed into a single signed integer. For the first two (\Umathcharnum and \Umathcodenum), the lowest 21 bits are the character code, the 3 bits above that represent the math class, and the family data is kept in the topmost bits. This means that the values for math families 128–255 are actually negative. For \Udelcodenum there is no math class. The math family information is stored in the bits directly on top of the character code. Using these three commands is not as natural as using the two- and three-value commands, so unless you know exactly what you are doing and absolutely require the speedup resulting from the faster input scanning, it is better to use the verbose commands instead.

The \Umathaccent command accepts optional keywords to control various details regarding math accents. See section 8.6.2 below for details.

There are more new primitives and all of these will be explained in following sections:

| PRIMITIVE | VALUE RANGE (IN HEX) |
|------------------|----------------------|
| \Uroot | 0 + 0-FF + 10 FFFF |
| \Uoverdelimiter | 0 + 0-FF + 10 FFFF |
| \Uunderdelimiter | 0 + 0-FF + 10 FFFF |
| \Udelimiterover | 0 + 0-FF + 10 FFFF |
| \Udelimiterunder | 0 + 0-FF + 10 FFFF |



8.3 Math styles

8.3.1 \mathstyle

It is possible to discover the math style that will be used for a formula in an expandable fashion (while the math list is still being read). To make this possible, $LuaT_EX$ adds the new primitive: \mathstyle. This is a 'convert command' like e.g. \romannumeral: its value can only be read, not set. Beware that contrary to $LuaT_EX$ this is now a proper number so you need to use \number o r\the in order to serialize it.

The returned value is between 0 and 7 (in math mode), or -1 (all other modes). For easy testing, the eight math style commands have been altered so that they can be used as numeric values, so you can write code like this:

```
\ifnum\mathstyle=\textstyle
   \message{normal text style}
\else \ifnum\mathstyle=\crampedtextstyle
   \message{cramped text style}
\fi \fi
```

Sometimes you won't get what you expect so a bit of explanation might help to understand what happens. When math is parsed and expanded it gets turned into a linked list. In a second pass the formula will be build. This has to do with the fact that in order to determine the automatically chosen sizes (in for instance fractions) following content can influence preceding sizes. A side effect of this is for instance that one cannot change the definition of a font family (and thereby reusing numbers) because the number that got used is stored and used in the second pass (so changing \fam 12 mid-formula spoils over to preceding use of that family).

The style switching primitives like \textstyle are turned into nodes so the styles set there are frozen. The \mathchoice primitive results in four lists being constructed of which one is used in the second pass. The fact that some automatic styles are not yet known also means that the \mathstyle primitive expands to the current style which can of course be different from the one really used. It's a snapshot of the first pass state. As a consequence in the following example you get a style number (first pass) typeset that can actually differ from the used style (second pass). In the case of a math choice used ungrouped, the chosen style is used after the choice too, unless you group.

```
{\bf \scriptscriptstyle (y:t :\number\mathstyle)}
    {\bf \scriptscriptstyle (y:s :\number\mathstyle)}
    {\bf \scriptscriptstyle (y:ss:\number\mathstyle)}
\quad[c:\number\mathstyle]\quad
\baroup
\mathchoice
    {\bf \scriptstyle
                              (z:d :\number\mathstyle)}
    {\bf \scriptscriptstyle (z:t :\number\mathstyle)}
    {\bf \scriptscriptstyle (z:s :\number\mathstyle)}
    {\bf \scriptscriptstyle (z:ss:\number\mathstyle)}
\earoup
\quad[d:\number\mathstyle]
This gives:
[a:0] (x:d:4) [b:0] (y:d:4) [c:0] (z:s:6) [d:0]
[a:2] (x:t:6) [b:2] (y:t:6) [c:2] (z:ss:6) [d:2]
Using \begingroup ... \endgroup instead gives:
[a:0] (x:d:4) [b:0] (y:s:6) [c:0] (z:ss:6) [d:0]
[a:2] (x:t:6) [b:2] (y:ss:6) [c:2] (z:ss:6) [d:2]
```

This might look wrong but it's just a side effect of \mathstyle expanding to the current (first pass) style and the number being injected in the list that gets converted in the second pass. It all makes sense and it illustrates the importance of grouping. In fact, the math choice style being effective afterwards has advantages. It would be hard to get it otherwise.

8.3.2 \Ustack

There are a few math commands in T_EX where the style that will be used is not known straight from the start. These commands (\over, \atop, \overwithdelims, \atopwithdelims) would therefore normally return wrong values for \mathstyle. To fix this, Lua T_EX introduces a special prefix command: \Ustack:

```
$\Ustack {a \over b}$
```

The \Ustack command will scan the next brace and start a new math group with the correct (numerator) math style.

8.3.3 The new \cramped ...style commands

LuaT_FX has four new primitives to set the cramped math styles directly:

\crampeddisplaystyle
\crampedtextstyle



\crampedscriptstyle
\crampedscriptscriptstyle

These additional commands are not all that valuable on their own, but they come in handy as arguments to the math parameter settings that will be added shortly.

In Eijkhouts "TFX by Topic" the rules for handling styles in scripts are described as follows:

- In any style superscripts and subscripts are taken from the next smaller style. Exception: in display style they are in script style.
- Subscripts are always in the cramped variant of the style; superscripts are only cramped if the original style was cramped.
- In an ..\over.. formula in any style the numerator and denominator are taken from the next smaller style.
- ► The denominator is always in cramped style; the numerator is only in cramped style if the original style was cramped.
- Formulas under a \sqrt or \overline are in cramped style.

In Lua T_EX one can set the styles in more detail which means that you sometimes have to set both normal and cramped styles to get the effect you want. (Even) if we force styles in the script using \scriptstyle and \crampedscriptstyle we get this:

| STYLE | EXAMPLE |
|----------------|-----------------------------------|
| default | $b_{x=xx}^{x=x}$ |
| script | $b_{x=xx}^{\tilde{x}=\tilde{x}x}$ |
| cramped script | $b_{x=xx}^{x=xx}$ |

Now we set the following parameters

\Umathordrelspacing\scriptstyle=30mu \Umathordordspacing\scriptstyle=30mu

This gives a different result:

| STYLE | EXAMPLE | |
|----------------|------------------|--------|
| default | $b_{x=xx}^{x=x}$ | x |
| script | $b_x^{x} = x$ | X X |
| cramped script | | |

But, as this is not what is expected (visually) we should say:

\Umathordrelspacing\scriptstyle=30mu
\Umathordordspacing\scriptstyle=30mu
\Umathordrelspacing\scriptstyle=30mu
\Umathordordspacing\scriptstyle=30mu

Now we get:

| STYLE | EXA | MPLE | |
|----------------|-----------------|---------|--------|
| default | b_{x}^{x} | | X X |
| script | $b_x^{\hat{x}}$ | =x $=x$ | X |
| cramped script | $b_x^{\hat{x}}$ | | X X |

8.4 Math parameter settings

8.4.1 Many new \Umath* primitives

In Lua T_EX , the font dimension parameters that T_EX used in math typesetting are now accessible via primitive commands. In fact, refactoring of the math engine has resulted in turning some hard codes properties into parameters.

| PRIMITIVE NAME | DESCRIPTION |
|----------------------------|--|
| \Umathquad | the width of 18 mu's |
| \Umathaxis | height of the vertical center axis of the math formula above the |
| | baseline |
| \Umathoperatorsize | minimum size of large operators in display mode |
| \Umathoverbarkern | vertical clearance above the rule |
| \Umathoverbarrule | the width of the rule |
| \Umathoverbarvgap | vertical clearance below the rule |
| \Umathunderbarkern | vertical clearance below the rule |
| \Umathunderbarrule | the width of the rule |
| \Umathunderbarvgap | vertical clearance above the rule |
| \Umathradicalkern | vertical clearance above the rule |
| \Umathradicalrule | the width of the rule |
| \Umathradicalvgap | vertical clearance below the rule |
| \Umathradicaldegreebefore | the forward kern that takes place before placement of the rad- |
| | ical degree |
| \Umathradicaldegreeafter | the backward kern that takes place after placement of the radical degree |
| \Umathradicaldegreeraise | this is the percentage of the total height and depth of the radical |
| (omatin auteatuegi eeratse | sign that the degree is raised by; it is expressed in percents, |
| | so 60% is expressed as the integer 60 |
| \Umathstackvgap | vertical clearance between the two elements in an \atop stack |
| \Umathstacknumup | numerator shift upward in \atop stack |
| \Umathstackdenomdown | denominator shift downward in \atop stack |
| \Umathfractionrule | the width of the rule in a \over |
| \Umathfractionnumvgap | vertical clearance between the numerator and the rule |
| \Umathfractionnumup | numerator shift upward in \over |
| \Umathfractiondenomvgap | vertical clearance between the denominator and the rule |
| \Umathfractiondenomdown | denominator shift downward in \over |
| \Umathfractiondelsize | minimum delimiter size for \withdelims |
| \Umathlimitabovevgap | vertical clearance for limits above operators |



\Umathlimitabovebgap vertical baseline clearance for limits above operators \Umathlimitabovekern space reserved at the top of the limit \Umathlimitbelowvgap vertical clearance for limits below operators vertical baseline clearance for limits below operators \Umathlimitbelowbgap \Umathlimitbelowkern space reserved at the bottom of the limit \Umathoverdelimitervgap vertical clearance for limits above delimiters **\Umathoverdelimiterbgap** vertical baseline clearance for limits above delimiters \Umathunderdelimitervgap vertical clearance for limits below delimiters \Umathunderdelimiterbgap vertical baseline clearance for limits below delimiters \Umathsubshiftdrop subscript drop for boxes and subformulas **\Umathsubshiftdown** subscript drop for characters superscript drop (raise, actually) for boxes and subformulas \Umathsupshiftdrop **\Umathsupshiftup** superscript raise for characters \Umathsubsupshiftdown subscript drop in the presence of a superscript the top of standalone subscripts cannot be higher than this **\Umathsubtopmax** above the baseline **\Umathsupbottommin** the bottom of standalone superscripts cannot be less than this above the baseline the bottom of the superscript of a combined super- and sub-**\Umathsupsubbottommax** script be at least as high as this above the baseline **\Umathsubsupvgap** vertical clearance between super- and subscript \Umathspacebeforescript additional space added before a super- or subprescript (bonus setting) \Umathspaceafterscript additional space added after a super- or subscript

Each of the parameters in this section can be set by a command like this:

\Umathquad\displaystyle=1em

they obey grouping, and you can use \the\Umathquad\displaystyle if needed.

\Umathconnectoroverlapmin minimum overlap between parts in an extensible recipe

8.4.2 Font-based math parameters

While it is nice to have these math parameters available for tweaking, it would be tedious to have to set each of them by hand. For this reason, LuaTEX initializes a bunch of these parameters whenever you assign a font identifier to a math family based on either the traditional math font dimensions in the font (for assignments to math family 2 and 3 using tfm-based fonts like cmsy and cmex), or based on the named values in a potential MathConstants table when the font is loaded via Lua. If there is a MathConstants table, this takes precedence over font dimensions, and in that case no attention is paid to which family is being assigned to: the MathConstants tables in the last assigned family sets all parameters.

In the table below, the one-letter style abbreviations and symbolic tfm font dimension names match those used in the T_EX book. Assignments to \textfont set the values for the cramped and uncramped display and text styles, \scriptfont sets the script styles, and \scriptscriptfont sets the scriptscript styles, so we have eight parameters for three font sizes. In the tfm case,



assignments only happen in family 2 and family 3 (and of course only for the parameters for which there are font dimensions).

Besides the parameters below, $LuaT_EX$ also looks at the 'space' font dimension parameter. For math fonts, this should be set to zero.

| VARIABLE / STYLE | TFM / OPENTYPE |
|--|--|
| \Umathaxis | axis height |
| | AxisHeight |
| 6 \Umathoperatorsize | _ |
| D, D' | DisplayOperatorMinHeight |
| 9 \Umathfractiondelsize | delim1 |
| D, D' | FractionDelimiterDisplayStyleSize |
| ⁹ \Umathfractiondelsize | delim2 |
| T, T', S, S', SS, SS' | FractionDelimiterSize |
| \Umathfractiondenomdown | <pre>denom1 FractionDenominatorDisplayStyleShiftDown</pre> |
| D, D' \Umathfractiondenomdown | denom2 |
| T, T', S, S', SS, SS' | FractionDenominatorShiftDown |
| \Umathfractiondenomvgap | 3*default rule thickness |
| D, D' | FractionDenominatorDisplayStyleGapMin |
| \Umathfractiondenomvgap | default_rule_thickness |
| T, T', S, S', SS, SS' | FractionDenominatorGapMin |
| \Umathfractionnumup | num1 |
| D, D' | FractionNumeratorDisplayStyleShiftUp |
| \Umathfractionnumup | num2 |
| T, T', S, S', SS, SS' | FractionNumeratorShiftUp |
| \Umathfractionnumvgap | 3*default_rule_thickness |
| D, D' | FractionNumeratorDisplayStyleGapMin |
| \Umathfractionnumvgap T, T', S, S', SS, SS' | <pre>default_rule_thickness FractionNumeratorGapMin</pre> |
| \Umathfractionrule | default rule thickness |
| (omatiiii de exoiii dee | FractionRuleThickness |
| \Umathskewedfractionhgap | math quad/2 |
| | SkewedFractionHorizontalGap |
| ackslashUmathskewedfractionvgap | math_x_height |
| | SkewedFractionVerticalGap |
| \Umathlimitabovebgap | big_op_spacing3 |
| | UpperLimitBaselineRiseMin |
| ¹ \Umathlimitabovekern | big_op_spacing5 |
| \ | 0 hig on one sing 1 |
| \Umathlimitabovevgap | big_op_spacing1 UpperLimitGapMin |
| \Umathlimitbelowbgap | big op spacing4 |
| , Janua ell exilit enc company | 0+9_0P_0P0C+119+ |



LowerLimitBaselineDropMin

¹ \Umathlimitbelowkern big_op_spacing5

0

\Umathlimitbelowvgap big_op_spacing2

LowerLimitGapMin

\Umathoverdelimitervgap big_op_spacing1

StretchStackGapBelowMin

\Umathoverdelimiterbgap big_op_spacing3

StretchStackTopShiftUp

\Umathunderdelimitervgap big_op_spacing2

 ${\tt StretchStackGapAboveMin}$

\Umathunderdelimiterbgap big_op_spacing4

 ${\it StretchStackBottomShiftDown}$

\Umathoverbarkern default_rule_thickness

OverbarExtraAscender

\Umathoverbarrule default_rule_thickness

OverbarRuleThickness

\Umathoverbarvgap 3*default_rule_thickness

OverbarVerticalGap

¹ \Umathquad math quad

<font_size(f)>

\Umathradicalkern default rule thickness

RadicalExtraAscender

² \Umathradicalrule <not set>

 ${\tt RadicalRuleThickness}$

³ \Umathradicalvgap default rule thickness+abs(math x height)/4

D, D' RadicalDisplayStyleVerticalGap

³ \Umathradicalvgap default rule thickness+abs(default rule thickness)/4

T, T', S, S', SS, SS' RadicalVerticalGap

² \Umathradicaldegreebefore <not set>

RadicalKernBeforeDegree

² \Umathradicaldegreeafter <not set>

RadicalKernAfterDegree

^{2,7} \Umathradicaldegreeraise <not set>

 ${\tt RadicalDegreeBottomRaisePercent}$

⁴ \Umathspaceafterscript script space

SpaceAfterScript

\Umathstackdenomdown denom1

D, D' StackBottomDisplayStyleShiftDown

\Umathstackdenomdown denom2

T, T', S, S', SS, SS' StackBottomShiftDown

\Umathstacknumup num1

D, D' StackTopDisplayStyleShiftUp

Umathstacknumup num3

T, T', S, S', SS, SS' StackTopShiftUp

\Umathstackvgap 7*default_rule_thickness
D, D' StackDisplayStyleGapMin
\Umathstackvgap 3*default rule thickness

T, T', S, S', SS, SS' StackGapMin

\Umathsubshiftdown sub1

SubscriptShiftDown

\Umathsubshiftdrop sub_drop

SubscriptBaselineDropMin

⁸ \Umathsubsupshiftdown —

SubscriptShiftDownWithSuperscript

\Umathsubtopmax abs(math_x_height*4)/5

SubscriptTopMax

\Umathsubsupvgap 4*default_rule_thickness

SubSuperscriptGapMin

\Umathsupbottommin abs(math x height/4)

SuperscriptBottomMin

\Umathsupshiftdrop sup_drop

SuperscriptBaselineDropMax

\Umathsupshiftup sup1

D SuperscriptShiftUp

\Umathsupshiftup sup2

T, S, SS, SuperscriptShiftUp

Umathsupshiftup sup3

D', T', S', SS' SuperscriptShiftUpCramped abs(math x height*4)/5

SuperscriptBottomMaxWithSubscript

\Umathunderbarkern default rule thickness

UnderbarExtraDescender

\Umathunderbarrule default rule thickness

UnderbarRuleThickness

\Umathunderbarvgap 3*default rule thickness

UnderbarVerticalGap

⁵ \Umathconnectoroverlapmin 0

MinConnectorOverlap

Note 1: OpenType fonts set \Umathlimitabovekern and \Umathlimitbelowkern to zero and set \Umathquad to the font size of the used font, because these are not supported in the MATH table,

Note 2: Traditional tfm fonts do not set \Umathradicalrule because T_EX82 uses the height of the radical instead. When this parameter is indeed not set when $LuaT_EX$ has to typeset a radical, a backward compatibility mode will kick in that assumes that an oldstyle T_EX font is used.



Also, they do not set \Umathradicaldegreebefore, \Umathradicaldegreeafter, and \Umathradicaldegreeraise. These are then automatically initialized to 5/18quad, -10/18quad, and 60.

Note 3: If tfm fonts are used, then the $\mbox{Umathradicalvgap}$ is not set until the first time LuaTeX has to typeset a formula because this needs parameters from both family 2 and family 3. This provides a partial backward compatibility with TeX82, but that compatibility is only partial: once the $\mbox{Umathradicalvgap}$ is set, it will not be recalculated any more.

Note 4: When tfm fonts are used a similar situation arises with respect to \Umathspaceafterscript : it is not set until the first time $LuaT_EX$ has to typeset a formula. This provides some backward compatibility with T_EX82 . But once the \Umathspaceafterscript is set, \script -space will never be looked at again.

Note 5: Traditional tfm fonts set $\Umathconnectoroverlapmin$ to zero because T_EX82 always stacks extensibles without any overlap.

Note 6: The \Umathoperatorsize is only used in \displaystyle, and is only set in OpenType fonts. In tfm font mode, it is artificially set to one scaled point more than the initial attempt's size, so that always the 'first next' will be tried, just like in T_EX82 .

Note 7: The \Umathradicaldegreeraise is a special case because it is the only parameter that is expressed in a percentage instead of a number of scaled points.

Note 8: SubscriptShiftDownWithSuperscript does not actually exist in the 'standard' Open-Type math font Cambria, but it is useful enough to be added.

Note 9: FractionDelimiterDisplayStyleSize and FractionDelimiterSize do not actually exist in the 'standard' OpenType math font Cambria, but were useful enough to be added.

8.5 Math spacing

8.5.1 Setting inline surrounding space with \mathsurround[skip]\mathsurround[skip]

Inline math is surrounded by (optional) \mathsurround spacing but that is a fixed dimension. There is now an additional parameter \mathsurroundskip. When set to a non-zero value (or zero with some stretch or shrink) this parameter will replace \mathsurround. By using an additional parameter instead of changing the nature of \mathsurround, we can remain compatible. In the meantime a bit more control has been added via \mathsurroundmode. This directive can take 6 values with zero being the default behaviour.

\mathsurround 10pt
\mathsurroundskip20pt

| MODE | X\$X\$X | X \$X\$ X | EFFECT |
|------|--|--|--|
| Θ | \mathbf{x} \mathbf{x} \mathbf{x} | x x x | obey \mathsurround when \mathsurroundskip is Opt |
| 1 | x xx | $\mathbf{x} \mathbf{x} \mathbf{x}$ | only add skip to the left |
| 2 | $\mathbf{x}\mathbf{x}$ \mathbf{x} | $\mathbf{x} \; \mathbf{x} \qquad \mathbf{x}$ | only add skip to the right |
| 3 | \mathbf{x} \mathbf{x} \mathbf{x} | \mathbf{x} \mathbf{x} \mathbf{x} | add skip to the left and right |

| 4 | $\mathbf{x} \mathbf{x} \mathbf{x}$ | $\mathbf{x} \mathbf{x} \mathbf{x}$ | ignore the skip setting, obey \mathsurround |
|---|--|--|--|
| 5 | XXX | $\mathbf{x} \ \mathbf{x} \ \mathbf{x}$ | disable all spacing around math |
| 6 | \mathbf{x} \mathbf{x} \mathbf{x} | $\mathbf{x} \mathbf{x} \mathbf{x}$ | only apply \mathsurroundskip when also spacing |
| 7 | $\mathbf{x} \mathbf{x} \mathbf{x}$ | $\mathbf{x} \mathbf{x} \mathbf{x}$ | only apply \mathsurroundskip when no spacing |

Anything more fancy, like checking the beginning or end of a paragraph (or edges of a box) would not be robust anyway. If you want that you can write a callback that runs over a list and analyzes a paragraph. Actually, in that case you could also inject glue (or set the properties of a math node) explicitly. So, these modes are in practice mostly useful for special purposes and experiments (they originate in a tracker item). Keep in mind that this glue is part of the math node and not always treated as normal glue: it travels with the begin and end math nodes. Also, method 6 and 7 will zero the skip related fields in a node when applicable in the first occasion that checks them (linebreaking or packaging).

8.5.2 Pairwise spacing and \Umath...spacing commands

Besides the parameters mentioned in the previous sections, there are also 64 new primitives to control the math spacing table (as explained in Chapter 18 of the TEXbook). The primitive names are a simple matter of combining two math atom types, but for completeness' sake, here is the whole list:

\Umathordordspacing \Umathordopspacing \Umathordbinspacing \Umathordrelspacing \Umathordopenspacing **\Umathordclosespacing \Umathordpunctspacing** \Umathordinnerspacing \Umathopordspacing \Umathopopspacing **\Umathopbinspacing \Umathoprelspacing \Umathopopenspacing \Umathopclosespacing \Umathoppunctspacing** \Umathopinnerspacing **\Umathbinordspacing \Umathbinopspacing** \Umathbinbinspacing **\Umathbinrelspacing \Umathbinopenspacing** \Umathbinclosespacing **\Umathbinpunctspacing** \Umathbininnerspacing **\Umathrelordspacing**

\Umathrelbinspacing \Umathrelrelspacing \Umathrelopenspacing \Umathrelclosespacing \Umathrelpunctspacing \Umathrelinnerspacing \Umathopenordspacing \Umathopenopspacing \Umathopenbinspacing \Umathopenrelspacing \Umathopenopenspacing \Umathopenclosespacing \Umathopenpunctspacing \Umathopeninnerspacing \Umathcloseordspacing **\Umathcloseopspacing** \Umathclosebinspacing \Umathcloserelspacing \Umathcloseopenspacing \Umathcloseclosespacing \Umathclosepunctspacing \Umathcloseinnerspacing \Umathpunctordspacing \Umathpunctopspacing

\Umathrelopspacing



| \Umathpunctbinspacing | \Umathinneropspacing |
|--------------------------------|------------------------------|
| \Umathpunctrelspacing | \Umathinnerbinspacing |
| \Umathpunctopenspacing | \Umathinnerrelspacing |
| \Umathpunctclosespacing | \Umathinneropenspacing |
| \Umathpunctpunctspacing | \Umathinnerclosespacing |
| \Umathpunctinnerspacing | \Umathinnerpunctspacing |
| \Umathinnerordspacing | \Umathinnerinnerspacing |

These parameters are of type \muskip, so setting a parameter can be done like this:

\Umathopordspacing\displaystyle=4mu plus 2mu

They are all initialized by initex to the values mentioned in the table in Chapter 18 of the $T_{E}Xbook$.

Note 1: For ease of use as well as for backward compatibility, \thinmuskip, \medmuskip and \thickmuskip are treated specially. In their case a pointer to the corresponding internal parameter is saved, not the actual \muskip value. This means that any later changes to one of these three parameters will be taken into account.

Note 2: Careful readers will realise that there are also primitives for the items marked * in the T_EX book. These will not actually be used as those combinations of atoms cannot actually happen, but it seemed better not to break orthogonality. They are initialized to zero.

8.5.3 Local \frozen settings with

Math is processed in two passes. The first pass is needed to intercept for instance \over, one of the few T_EX commands that actually has a preceding argument. There are often lots of curly braces used in math and these can result in a nested run of the math sub engine. However, you need to be aware of the fact that some properties are kind of global to a formula and the last setting (for instance a family switch) wins. This also means that a change (or again, the last one) in math parameters affects the whole formula. In LuaMeta T_EX we have changed this model a bit. One can argue that this introduces an incompatibility but it's hard to imagine a reason for setting the parameters at the end of a formula run and assume that they also influence what goes in front.

```
$
                                        x \Usubscript
                                                    {-}
    \frozen\Umathsubshiftdown\textstyle
                                   Opt x \Usubscript
                                                    {0}
   {\frozen\Umathsubshiftdown\textstyle
                                   5pt x \Usubscript
                                                    {5}}
                                        x \Usubscript {0}
   {\r 15}
                                        x \Usubscript {0}
   {\frozen\Umathsubshiftdown\textstyle 20pt
                                       x \Usubscript {20}}
                                        x \Usubscript {0}
    \frozen\Umathsubshiftdown\textstyle 10pt
                                       x \Usubscript {10}
                                        x \Usubscript {0}
```

The \frozen prefix does the magic: it injects information in the math list about the set parameter.

In Lua T_EX 1.10+ the last setting, the 10pt drop wins, but in LuaMeta T_EX you will see each local setting taking effect. The implementation uses a new node type, parameters nodes, so you might encounter these in an unprocessed math list. The result looks as follows:

$$x_{-}x_{0}x_{5}x_{0}x$$
 $x_{0}x$ $x_{0}x_{10}$ x_{10}

8.5.4 Checking a state with \ifmathparameter

When you adapt math parameters it might make sense to see if they are set at all. When a parameter is unset its value has the maximum dimension value and you might for instance mistakenly multiply that value to open up things a bit, which gives unexpected side effects. For that reason there is a convenient checker: \ifmathparameter. This test primitive behaves like an \ifcase, with:

| VALUE | MEANING |
|-------|-----------------------------|
| 0 | the parameter value is zero |
| 1 | the parameter is set |
| 2 | the parameter is unset |

8.5.5 Skips around display math and \mathdisplayskipmode

The injection of \abovedisplayskip and \belowdisplayskip is not symmetrical. An above one is always inserted, also when zero, but the below is only inserted when larger than zero. Especially the latter makes it sometimes hard to fully control spacing. Therefore LuaTeX comes with a new directive: \mathdisplayskipmode. The following values apply:

| VALUE | MEANING |
|-------|-----------------------------------|
| 0 | normal T _E X behaviour |
| 1 | always (same as 0) |
| 2 | only when not zero |
| 3 | never, not even when not zero |

8.5.6 Nolimit correction with \mathnolimitsmode

There are two extra math parameters \Umathnolimitsupfactor and \Umathnolimitsubfactor that were added to provide some control over how limits are spaced (for example the position of super and subscripts after integral operators). They relate to an extra parameter \mathnolimitsmode. The half corrections are what happens when scripts are placed above and below. The problem with italic corrections is that officially that correction italic is used for above/below placement while advanced kerns are used for placement at the right end. The question is: how often is this implemented, and if so, do the kerns assume correction too. Anyway, with this parameter one can control it.

| | \int_{1}^{0} | \int_1^0 | \int_{1}^{0} | \int_{1}^{0} | \int_{1}^{0} | $_{1}\int^{0}$ |
|-------------|----------------|------------|----------------|----------------|----------------|----------------|
| mode | 0 | 1 | 2 | 3 | 4 | 8000 |
| superscript | 0 | font | 0 | 0 | +ic/2 | 0 |
| subscript | -ic | font | 0 | -ic/2 | -ic/2 | 8000ic/1000 |

When the mode is set to one, the math parameters are used. This way a macro package writer can decide what looks best. Given the current state of fonts in $ConT_EXt$ we currently use mode 1 with factor 0 for the superscript and 750 for the subscripts. Positive values are used for both parameters but the subscript shifts to the left. A \mathnolimitsmode larger that 15 is considered to be a factor for the subscript correction. This feature can be handy when experimenting.

8.5.7 Controlling math italic mess with \mathitalicsmode

The \mathitalicsmode parameter can be set to 1 to force italic correction before noads that represent some more complex structure (read: everything that is not an ord, bin, rel, open, close, punct or inner). We show a Cambria example.

\mathitalicsmode = 0
$$T^1$$
 T $T+1$ $T\frac{1}{2}$ $T\sqrt{1}$ \mathitalicsmode = 1 T^1 T $T+1$ $T\frac{1}{2}$ $T\sqrt{1}$

This kind of parameters relate to the fact that italic correction in OpenType math is bound to fuzzy rules. So, control is the solution.

8.5.8 Influencing script kerning with \mathscriptboxmode

If you want to typeset text in math macro packages often provide something \text which obeys the script sizes. As the definition can be anything there is a good chance that the kerning doesn't come out well when used in a script. Given that the first glyph ends up in an \hbox we have some control over this. And, as a bonus we also added control over the normal sublist kerning. The \mathscriptboxmode parameter defaults to 1.

| VALUE | MEANING |
|-------|---|
| 0 | forget about kerning |
| 1 | kern math sub lists with a valid glyph |
| 2 | also kern math sub boxes that have a valid glyph |
| 3 | only kern math sub boxes with a boundary node present |

Here we show some examples. Of course this doesn't solve all our problems, if only because some fonts have characters with bounding boxes that compensate for italics, while other fonts can lack kerns.

| | \$T_{\tf fluff}\$ | \$T_{\tf fluff}\$ | \$T_{\text{fluff}}\$ | \$T_{\text{fluff}}\$ | <pre>\$T_{\text{\boundary1 fluff}}\$</pre> |
|----------|-------------------|-------------------|----------------------|----------------------|--|
| | mode 0 | mode 1 | mode 1 | mode 2 | mode 3 |
| modern | $T_{ m fluff}$ | $T_{ m filuff}$ | $T_{ m fluff}$ | $T_{ m fluff}$ | $T_{ m fluff}$ |
| lucidaot | $T_{ m fluff}$ | $T_{ m fluff}$ | $T_{ m fluff}$ | $T_{ m fluff}$ | $T_{ m fluff}$ |
| pagella | $T_{ m fluff}$ | $T_{ m fluff}$ | $T_{ m fluff}$ | $T_{ m fluff}$ | $T_{ m fluff}$ |

| cambria | $T_{ m fluff}$ |
|---------|----------------|----------------|----------------|----------------|----------------|
| dejavu | $T_{ m fluff}$ |

Kerning between a character subscript is controlled by \mathscriptcharmode which also defaults to 1.

Here is another example. Internally we tag kerns as italic kerns or font kerns where font kerns result from the staircase kern tables. In 2018 fonts like Latin Modern and Pagella rely on cheats with the boundingbox, Cambria uses staircase kerns and Lucida a mixture. Depending on how fonts evolve we might add some more control over what one can turn on and off.

| normal | modern | T_f | γ_e | γ_{ee} | $T_{\rm fluff}$ |
|--------|----------|-------|-----------------|--------------------------------|----------------------|
| | pagella | T_f | | $\gamma_{ee}^{0.166}$ | T_{fluff} |
| | cambria | T_f | γ_e | γ_e e.277 | $T_{ m fluff}$ |
| | lucidaot | T_f | γ_e | γ_{ee} | $T_{ m fluff}$ |
| bold | modern | T_f | $\gamma_{m{e}}$ | γ_{ee} | $T_{ m fluff}$ |
| | pagella | T_f | γ_e | $\gamma_{e^{\frac{0.191}{e}}}$ | Tfluff |
| | cambria | T_f | γ_e | Y ee 0.319 | $T_{ m fluff}$ |
| | lucidaot | | | | Tfluff [®] |

8.5.9 Forcing fixed scripts with \mathscriptsmode

We have three parameters that are used for this fixed anchoring:

| PARAMETER | REGISTER |
|-----------|-----------------------|
| d | \Umathsubshiftdown |
| u | \Umathsupshiftup |
| S | \Umathsubsupshiftdown |

When we set \mathscriptsmode to a value other than zero these are used for calculating fixed positions. This is something that is needed for instance for chemistry. You can manipulate the mentioned variables to achieve different effects.

| MODE | DOWN | UP | EXAMPLE |
|------|---------------|-----------|--|
| 0 | dynamic | dynamic | $CH_2 + CH_2^+ + CH_2^2$ |
| 1 | d | | $CH_2 + CH_2^{\frac{1}{2}} + CH_2^{\frac{1}{2}}$ |
| 2 | s | u | $CH_2 + CH_2^+ + CH_2^2$ |
| 3 | S | | $CH_{2}^{-} + CH_{2}^{+} + CH_{2}^{2}$ |
| 4 | d + (s - d)/2 | | $CH_2 + CH_2^+ + CH_2^2$ |
| 5 | d | u + s - d | $CH_2 + CH_2^+ + CH_2^2$ |

The value of this parameter obeys grouping but applies to the whole current formula.



8.5.10 Penalties: \mathpenaltiesmode

Only in inline math penalties will be added in a math list. You can force penalties (also in display math) by setting:

```
\mbox{\mbox{\it mathpenalties} mode} = 1
```

This primnitive is not really needed in LuaTEX because you can use the callback mlist_to_hlist to force penalties by just calling the regular routine with forced penalties. However, as part of opening up and control this primitive makes sense. As a bonus we also provide two extra penalties:

```
\prebinoppenalty = -100 % example value
\prerelpenalty = 900 % example value
```

They default to inifinite which signals that they don't need to be inserted. When set they are injected before a binop or rel noad. This is an experimental feature.

8.5.11 Equation spacing: \matheqnogapstep

By default T_EX will add one quad between the equation and the number. This is hard coded. A new primitive can control this:

```
\mbox{matheqnogapstep} = 1000
```

Because a math quad from the math text font is used instead of a dimension, we use a step to control the size. A value of zero will suppress the gap. The step is divided by 1000 which is the usual way to mimmick floating point factors in $T_{E\!X}$.

8.6 Math constructs

8.6.1 Unscaled fences and \mathdelimitersmode

The \mathdelimitersmode primitive is experimental and deals with the following (potential) problems. Three bits can be set. The first bit prevents an unwanted shift when the fence symbol is not scaled (a cambria side effect). The second bit forces italic correction between a preceding character ordinal and the fenced subformula, while the third bit turns that subformula into an ordinary so that the same spacing applies as with unfenced variants. Here we show Cambria (with \mathitalicsmode enabled).

```
\mathdelimitersmode = 0 f(x) f(x) \mathdelimitersmode = 1 f(x) f(x) \mathdelimitersmode = 2 f(x) f(x) \mathdelimitersmode = 3 f(x) f(x) \mathdelimitersmode = 4 f(x) f(x) \mathdelimitersmode = 5 f(x) f(x) \mathdelimitersmode = 6 f(x) f(x) \mathdelimitersmode = 7 f(x) f(x)
```

So, when set to 7 fenced subformulas with unscaled delimiters come out the same as unfenced ones. This can be handy for cases where one is forced to use \left and \right always because of unpredictable content. As said, it's an experimental feature (which somehow fits in the exceptional way fences are dealt with in the engine). The full list of flags is given in the next table:

| VALUE | MEANING |
|-------|---------------------------------------|
| "01 | don't apply the usual shift |
| "02 | apply italic correction when possible |
| "04 | force an ordinary subformula |
| "08 | no shift when a base character |
| "10 | only shift when an extensible |

The effect can depend on the font (and for Cambria one can use for instance "16).

Sometimes you might want to act upon the size of a delimiter, something that is not really possible because of the fact that they are calculated *after* most has been typeset already. For this we have two keyword: phantom and void. In both cases the symbol is replaced by an empty rule, in the first case all three dimensions are preserved in the last case only the height and depth.

8.6.2 Accent handling with \Umathaccent

LuaTEX supports both top accents and bottom accents in math mode, and math accents stretch automatically (if this is supported by the font the accent comes from, of course). Bottom and combined accents as well as fixed-width math accents are controlled by optional keywords following \Umathaccent.

The keyword bottom after \Umathaccent signals that a bottom accent is needed, and the keyword both signals that both a top and a bottom accent are needed (in this case two accents need to be specified, of course).

Then the set of three integers defining the accent is read. This set of integers can be prefixed by the fixed keyword to indicate that a non-stretching variant is requested (in case of both accents, this step is repeated).

A simple example:



\Umathaccent both fixed 0 0 "20D7 fixed 0 0 "20D7 {example}

If a math top accent has to be placed and the accentee is a character and has a non-zero top_accent value, then this value will be used to place the accent instead of the \skewchar kern used by TFX82.

The top_accent value represents a vertical line somewhere in the accentee. The accent will be shifted horizontally such that its own top_accent line coincides with the one from the accentee. If the top_accent value of the accent is zero, then half the width of the accent followed by its italic correction is used instead.

The vertical placement of a top accent depends on the x_height of the font of the accentee (as explained in the T_EXbook), but if a value turns out to be zero and the font had a MathConstants table, then AccentBaseHeight is used instead.

The vertical placement of a bottom accent is straight below the accentee, no correction takes place.

Possible locations are top, bottom, both and center. When no location is given top is assumed. An additional parameter fraction can be specified followed by a number; a value of for instance 1200 means that the criterium is 1.2 times the width of the nucleus. The fraction only applies to the stepwise selected shapes and is mostly meant for the overlay location. It also works for the other locations but then it concerns the width.

8.6.3 Building radicals with \Uradical and \Uroot

The new primitive \Uroot allows the construction of a radical noad including a degree field. Its syntax is an extension of \Uradical:

The placement of the degree is controlled by the math parameters \Umathradicaldegreebefore, \Umathradicaldegreeafter, and \Umathradicaldegreeraise. The degree will be typeset in \scriptscriptstyle.

8.6.4 Super- and subscripts

The character fields in a Lua-loaded OpenType math font can have a 'mathkern' table. The format of this table is the same as the 'mathkern' table that is returned by the fontloader library, except that all height and kern values have to be specified in actual scaled points.

When a super- or subscript has to be placed next to a math item, Lua T_EX checks whether the super- or subscript and the nucleus are both simple character items. If they are, and if the fonts of both character items are OpenType fonts (as opposed to legacy T_EX fonts), then Lua T_EX will use the OpenType math algorithm for deciding on the horizontal placement of the super- or subscript.

This works as follows:

The vertical position of the script is calculated.

- The default horizontal position is flat next to the base character.
- For superscripts, the italic correction of the base character is added.
- For a superscript, two vertical values are calculated: the bottom of the script (after shifting up), and the top of the base. For a subscript, the two values are the top of the (shifted down) script, and the bottom of the base.
- For each of these two locations:
 - find the math kern value at this height for the base (for a subscript placement, this is the bottom right corner, for a superscript placement the top right corner)
 - find the math kern value at this height for the script (for a subscript placement, this is the top_left corner, for a superscript placement the bottom_left corner)
 - add the found values together to get a preliminary result.
- The horizontal kern to be applied is the smallest of the two results from previous step.

The math kern value at a specific height is the kern value that is specified by the next higher height and kern pair, or the highest one in the character (if there is no value high enough in the character), or simply zero (if the character has no math kern pairs at all).

8.6.5 Scripts on extensibles: \Uunderdelimiter, \Uoverdelimiter, \Udelimiterover, \Udelimiterunder and \Uhextensible

The primitives \Uunderdelimiter and \Uoverdelimiter allow the placement of a subscript or superscript on an automatically extensible item and \Udelimiterunder and \Udelimiterover allow the placement of an automatically extensible item as a subscript or superscript on a nucleus. The input:

```
$\Uoverdelimiter 0 "2194 {\hbox{\strut overdelimiter}}$
$\Uunderdelimiter 0 "2194 {\hbox{\strut underdelimiter}}$
$\Udelimiterover 0 "2194 {\hbox{\strut delimiterover}}$
$\Udelimiterunder 0 "2194 {\hbox{\strut delimiterunder}}$
will render this:
```

overdelimiter delimiterover delimiterunder underdelimiter

The vertical placements are controlled by \Umathunderdelimiterbgap, \Umathunderdelimitervgap, \Umathoverdelimiterbgap, and \Umathoverdelimitervgap in a similar way as limit placements on large operators. The superscript in \Uoverdelimiter is typeset in a suitable scripted style, the subscript in \Uunderdelimiter is cramped as well.

These primitives accepts an optional width specification. When used the also optional keywords left, middle and right will determine what happens when a requested size can't be met (which can happen when we step to successive larger variants).

An extra primitive \Uhextensible is available that can be used like this:

```
$\Uhextensible width 10cm 0 "2194$
```

This will render this:



Here you can also pass options, like:

\$\Uhextensible width 1pt middle 0 "2194\$

This gives:

 \leftarrow

LuaTEX internally uses a structure that supports OpenType 'MathVariants' as well as tfm 'extensible recipes'. In most cases where font metrics are involved we have a different code path for traditional fonts end OpenType fonts.

8.6.6 Fractions and the new \Uskewed and \Uskewedwithdelims

The \abovewithdelims command accepts a keyword exact. When issued the extra space relative to the rule thickness is not added. One can of course use the \Umathfraction..gap commands to influence the spacing. Also the rule is still positioned around the math axis.

```
$$ { {a} \abovewithdelims() exact 4pt {b} }$$
```

The math parameter table contains some parameters that specify a horizontal and vertical gap for skewed fractions. Of course some guessing is needed in order to implement something that uses them. And so we now provide a primitive similar to the other fraction related ones but with a few options so that one can influence the rendering. Of course a user can also mess around a bit with the parameters \Umathskewedfractionhgap and \Umathskewedfractionvgap.

The syntax used here is:

```
{ {1} \Uskewed / <options> {2} }
{ {1} \Uskewedwithdelims / () <options> {2} }
```

where the options can be noaxis and exact. By default we add half the axis to the shifts and by default we zero the width of the middle character. For Latin Modern the result looks as follows:

The \over and related primitives have the form:

```
{{top}\over{bottom}}
```

For convenience, which also avoids some of the trickery that makes this 'looking back' possible, the LuaMetaTEX also provides this variant:

```
\Uover{top}{bottom}
```

The optional arguments are also supported but we have one extra option: style. The style is



applied to the numerator and denominator.

```
\Uover style \scriptstyle {top} {bottom}
```

The complete list of these commands is: \Uabove, \Uatop, \Uover, \Uabovewithdelims, \Uatop-withdelims, \Uoverwithdelims, \UUskewed, \UUskewedwithdelims. As with other extensions we use a leading U and because we already had extra skew related primitives we end up with a UU there. This obscurity is not that big an issue because normally such primitives are wrapped in a macro. Here are a few examples:

```
$\Uover {
                               1234} {
                                                            5678} $\quad
$\Uover {\textstyle
                               1234} {\textstyle
                                                            5678} $\quad
$\Uover {\scriptstyle
                               1234} {\scriptstyle
                                                            5678} $\quad
$\Uover {\scriptscriptstyle 1234} {\scriptscriptstyle 5678} $\blank
$\Uover
                                     {1234} {5678} $\quad
$\Uover style \textstyle
                                     {1234} {5678} $\quad
$\Uover style \scriptstyle
                                     {1234} {5678} $\quad
$\Uover style \scriptscriptstyle {1234} {5678} $\blank
These render as: \frac{1234}{5678} \frac{1234}{5678} \frac{1234}{5678}
```

8.6.7 Math styles: \Ustyle

This primitive accepts a style identifier:

\Ustyle \displaystyle

This in itself is not spectacular because it is equivalent to

\displaystyle

Both commands inject a style node and change the current style. However, as in other places where LuaMetaTEX expects a style you can also pass a number in the range zero upto seven (like the ones reported by the primitive \mathstyle). So, the next few lines give identical results:

Like: 07 07 07. Values outside the valid range are ignored.

There is an extra option norule that can be used to suppress the rule while keeping the spacing compatible.

8.6.8 Delimiters: \Uleft, \Umiddle and \Uright

Normally you will force delimiters to certain sizes by putting an empty box or rule next to it. The resulting delimiter will either be a character from the stepwise size range or an extensible. The latter can be quite differently positioned than the characters as it depends on the fit as well as the fact whether the used characters in the font have depth or height. Commands like (plain



T_EXs) \big need to use this feature. In LuaT_EX we provide a bit more control by three variants that support optional parameters height, depth and axis. The following example uses this:

```
\Uleft height 30pt depth 10pt \Udelimiter "0 "0 "000028
\quad x\quad
\Umiddle height 40pt depth 15pt \Udelimiter "0 "0 "002016
\quad x\quad
\Uright height 30pt depth 10pt \Udelimiter "0 "0 "000029
\quad \quad \quad
\Uleft height 30pt depth 10pt axis \Udelimiter "0 "0 "000028
\quad x\quad
\Umiddle height 40pt depth 15pt axis \Udelimiter "0 "0 "002016
\quad x\quad
\Uright height 30pt depth 10pt axis \Udelimiter "0 "0 "000029
```



The keyword exact can be used as directive that the real dimensions should be applied when the criteria can't be met which can happen when we're still stepping through the successively larger variants. When no dimensions are given the noaxis command can be used to prevent shifting over the axis.

You can influence the final class with the keyword class which will influence the spacing. The numbers are the same as for character classes.

8.6.9 Accents: \mathlimitsmode

When you use \limits or \nolimits without scripts spacing might get messed up. This can be prevented by setting \mathlimitsmode to a non-zero value.

8.7 Extracting values

8.7.1 Codes and using \Umathcode, \Umathcharclass, \Umathcharfam and \Umathcharslot

You can extract the components of a math character. Say that we have defined:

\Umathcode 1 2 3 4

then

[\Umathcharclass1] [\Umathcharfam1] [\Umathcharslot1]

will return:

[2] [3] [4]

These commands are provided as convenience. Before they come available you could do the following:

```
\def\Umathcharclass{\numexpr
    \directlua{tex.print(tex.getmathcode(token.scan_int())[1])}
\relax}
\def\Umathcharfam{\numexpr
    \directlua{tex.print(tex.getmathcode(token.scan_int())[2])}
\relax}
\def\Umathcharslot{\numexpr
    \directlua{tex.print(tex.getmathcode(token.scan_int())[3])}
\relax}
```

8.7.2 Last lines and \predisplaygapfactor

There is a new primitive to control the overshoot in the calculation of the previous line in midparagraph display math. The default value is 2 times the em width of the current font:

```
\predisplaygapfactor=2000
```

If you want to have the length of the last line independent of math i.e. you don't want to revert to a hack where you insert a fake display math formula in order to get the length of the last line, the following will often work too:

8.8 Math mode

8.8.1 Verbose versions of single-character math commands like \Usuperscript and \Usubscript

LuaTFX defines six new primitives that have the same function as ^, , \$, and \$\$:

| PRIMITIVE | EXPLANATION |
|---------------|--|
| \Usuperscript | duplicates the functionality of ^ |
| \Usubscript | duplicates the functionality of _ |
| \Ustartmath | duplicates the functionality of \$, when used in non-math mode. |
| \Ustopmath | duplicates the functionality of \$, when used in inline math mode. |



\Ustartdisplaymath duplicates the functionality of \$\$, when used in non-math mode. \Ustopdisplaymath duplicates the functionality of \$\$, when used in display math mode.

The \Ustopmath and \Ustopdisplaymath primitives check if the current math mode is the correct one (inline vs. displayed), but you can freely intermix the four mathon/mathoff commands with explicit dollar sign(s).

8.8.2 Script commands \Unosuperscript and \Unosubscript

These two commands result in super- and subscripts but with the current style (at the time of rendering). So,

```
$ x\Usuperscript {1}\Usubscript {2} = x\Unosuperscript{1}\Unosubscript{2} = x\Usuperscript {1}\Unosubscript{2} = x\Unosuperscript {1}\Usubscript {2} = x\Unosuperscript{1}\Usubscript {2} $$ results in x_2^1 = x_2^1 = x_2^1 = x_2^1.
```

8.8.3 Allowed math commands in non-math modes

The commands \mathchar, and \Umathchar and control sequences that are the result of \mathchardef or \Umathchardef are also acceptable in the horizontal and vertical modes. In those cases, the \textfort from the requested math family is used.

8.9 Goodies

8.9.1 Flattening: \mathflattenmode

The $T_E\!X$ math engine collapses ord noads without sub- and superscripts and a character as nucleus, which has the side effect that in OpenType mode italic corrections are applied (given that they are enabled).

```
\ \switchtobodyfont[modern] $V \mathbin{\mathbin{v}} V$\par $V \mathord{\mathord{v}} V$\par This renders as: $Vv V$ VvV$
```

When we set \mathflattenmode to 31 we get:

V v V

VvV

When you see no difference, then the font probably has the proper character dimensions and no italic correction is needed. For Latin Modern (at least till 2018) there was a visual difference. In that respect this parameter is not always needed unless of course you want efficient math lists anyway.

You can influence flattening by adding the appropriate number to the value of the mode parameter. The default value is 1.

| MODE | CLASS |
|------|-------|
| 1 | ord |
| 2 | bin |
| 4 | rel |
| 8 | punct |
| 16 | inner |

8.9.2 Less Tracing

Because there are quite some math related parameters and values, it is possible to limit tracing. Only when tracingassigns and/or tracingrestores are set to 2 or more they will be traced.

8.10 Experiments

There are a couple of experimental features. They will stay but details might change, for instance more control over spacing. We just show some examples and let your imagination work it out. First we have prescripts:

8.10.1 Prescripts with \Usuperprescript and Usubprescript

The question is: are these double super and subscript triggers the way to go? Anyway, you need to have them either being active (which in $ConT_EXt$ then boils down to them being other characters), or say \supmarkmode = 1 to disable the normal multiple ^ treatment (a value larger than 1 will also disable that in text mode).

$${}^{3}_{4}X^{1}_{2}$$
 ${}^{3}X^{1}$ ${}_{4}X_{1}$ ${}^{3}X$ ${}_{4}X$ ${}^{3}_{4}X$



The more explicit commands are:

```
\hbox{$
{\tf X}\Usuperscript{1}
                                                                           \quad
{\tf X}
                       \Usubscript{2}
                                                                           \quad
{\tf X}\Usuperscript{1}\Usubscript{2}
                                                                           \quad
{\tf X}\Usuperscript{1}
                                      \Usuperprescript{3}
                                                                           \quad
                       \Usubscript{2}
{\tf X}
                                                         \Usubprescript{4}\quad
{\t X}\Usuperscript{1}\Usubscript{2}\Usuperprescript{3}\Usubprescript{4}\quad
{\tf X}
                                      \Usuperprescript{3}
{\tf X}
                                                         \Usubprescript{4}\quad
{\tf X}
                                      \Usuperprescript{3}\Usubprescript{4}
$}
```

These more verbose triggers can be used to build interfaces:

$$X^1 \quad X_2 \quad X_2^1 \quad {}^3X^1 \quad {}_4X_2 \quad {}^3_4X_2^1 \quad {}^3X \quad {}_4X \quad {}^3_4X$$

8.10.2 Prescripts with \Usuperprescript and Usubprescript

You can change the class of a math character on the fly:

```
$x\mathopen {!}+123+\mathclose {!}x$
$x\Umathclass4 ! +123+\Umathclass5 ! x$
$x         ! +123+         ! x$
$x\mathclose {!}+123+\mathopen {!}x$
$x\Umathclass5 ! +123+\Umathclass4 ! x$
```

Watch how the spacing changes:

```
x!+123+!x
x!+123+!x
x! + 123+!x
x! + 123 + !x
x! + 123 + !x
```



9 Nodes

9.1 Lua node representation

 T_EX 's nodes are represented in Lua as userdata objects with a variable set of fields or by a numeric identifier when requested. When you print a node userdata object you will see these numbers. In the following syntax tables the type of such a userdata object is represented as (node).

The return values of node.types are: hlist (0), vlist (1), rule (2), insert (3), mark (4), adjust (5), boundary (6), disc (7), whatsit (8), par (9), dir (10), math (11), glue (12), kern (13), penalty (14), style (15), choice (16), parameter (17), noad (18), radical (19), fraction (20), accent (21), fence (22), math_char (23), math_text_char (24), sub_box (25), sub_mlist (26), delimiter (27), glyph (28), unset (29), attribute_list (32), attribute (33), glue_spec (34), temp (35) and split (36)

In ε -T_EX the \lastnodetype primitive has been introduced. With this primitive the valid range of numbers is still [-1,15] and glyph nodes (formerly known as char nodes) have number 0. That way macro packages can use the same symbolic names as in traditional ε -T_EX. But you need to keep in mind that these ε -T_EX node numbers are different from the real internal ones. When you set \internalcodesmode to a non-zero value, the internal codes will be used in the ε -T_EX introspection commands \lastnodetype and \currentiftype.

You can ask for a list of fields with node.fields and for valid subtypes with node.subtypes. The node.values function reports some used values. Valid arguments are glue, style and math. Keep in mind that the setters normally expect a number, but this helper gives you a list of what numbers matter. For practical reason the pagestate values are also reported with this helper, but they are backend specific.

The return values of node.values("glue") are: normal (0), fi (1), fil (2), fill (3) and filll (4)

The return values of node.values("style") are: display (0), crampeddisplay (1), text (2), crampedtext (3), script (4), crampedscript (5), scriptscript (6) and crampedscriptscript (7)

The return values of node.values("math") are: quad (0), axis (1), accentbaseheight (2), spacingmode (3), operatorsize (4), overbarkern (5), overbarrule (6), overbarvgap (7), underbarkern (8), underbarrule (9), underbarvgap (10), radicalkern (11), radicalrule (12), radicalvgap (13), radicaldegreebefore (14), radicaldegreeafter (15), radicaldegreeraise (16), stackvgap (17), stacknumup (18), stackdenomdown (19), fractionrule (20), fractionnumvgap (21), fractionnumup (22), fractiondenomvgap (23), fractiondenomdown (24), fractiondelsize (25), skewedfractionhgap (26), skewedfractionvgap (27), limitabovevgap (28), limitabovebgap (29), limitabovekern (30), limitbelowvgap (31), limitbelowbgap (32), limitbelowkern (33), nolimitsubfactor (34), nolimitsupfactor (35), underdelimitervgap (36), underdelimiterbgap (37), overdelimitervgap (38), overdelimiterbgap (39), subshiftdrop (40),

supshiftdrop (41), subshiftdown (42), subsupshiftdown (43), subtopmax (44), supshiftup (45), supbottommin (46), supsubbottommax (47), subsupvgap (48), spacebeforescript (49), spaceafterscript (50), connectoroverlapmin (51), ordordspacing (52), ordopspacing (53), ordbinspacing (54), ordrelspacing (55), ordopenspacing (56), ordclosespacing (57), ordpunctspacing (58), ordinnerspacing (59), opordspacing (60), opopspacing (61), opbinspacing (62), oprelspacing (63), opopenspacing (64), opclosespacing (65), oppunctspacing (66), opinnerspacing (67), binordspacing (68), binopspacing (69), binbinspacing (70), binrelspacing (71), binopenspacing (72), binclosespacing (73), binpunctspacing (74), bininnerspacing (75), relordspacing (76), relopspacing (77), relbinspacing (78), relrelspacing (79), relopenspacing (80), relclosespacing (81), relpunctspacing (82), relinnerspacing (83), openordspacing (84), openopspacing (85), openbinspacing (86), openrelspacing (87), openopenspacing (88), openclosespacing (89), openpunctspacing (90), openinnerspacing (91), closeordspacing (92), closeopspacing (93), closebinspacing (94), closerelspacing (95), closeopenspacing (96), closeclosespacing (97), closepunctspacing (98), closeinnerspacing (99), punctordspacing (100), punctopspacing (101), punctbinspacing (102), punctrelspacing (103), punctopenspacing (104), punctclosespacing (105), punctpunctspacing (106), punctinnerspacing (107), innerordspacing (108), inneropspacing (109), innerbinspacing (110), innerrelspacing (111), inneropenspacing (112), innerclosespacing (113), innerpunctspacing (114), innerinnerspacing (115), overlinevariant (116), underlinevariant (117), overdelimitervariant (118), underdelimitervariant (119), delimiterovervariant (120), delimiterundervariant (121), hextensiblevariant (122), vextensiblevariant (123), fractionvariant (124), radicalvariant (125), accentvariant (126), degreevariant (127), topaccentvariant (128), botaccentvariant (129), overlayaccentvariant (130), numeratorvariant (131), denominatorvariant (132), superscriptvariant (133), subscriptvariant (134) and stackvariant (135)

The return values of node.values("pagestate") are:

9.2 Main text nodes

These are the nodes that comprise actual typesetting commands. A few fields are present in all nodes regardless of their type, these are:

| FIELD | TYPE | EXPLANATION |
|---------|--------|---------------------------------|
| next | node | the next node in a list, or nil |
| id | number | the node's type (id) number |
| subtype | number | the node subtype identifier |

The subtype is sometimes just a dummy entry because not all nodes actually use the subtype, but this way you can be sure that all nodes accept it as a valid field name, and that is often handy in node list traversal. In the following tables next and id are not explicitly mentioned.

Besides these three fields, almost all nodes also have an attr field, and there is a also a field called prev. That last field is always present, but only initialized on explicit request: when the function node.slide is called, it will set up the prev fields to be a backwards pointer in the argument node list. By now most of TEX's node processing makes sure that the prev nodes are valid but there can be exceptions, especially when the internal magic uses a leading temp nodes



to temporarily store a state.

The LuaMetaT_EX engine provides a lot of freedom and it is up to the user to make sure that the node lists remain sane. There are some safeguards but there can be cases where the engine just quits out of frustration. And, of course you can make the engine crash.

9.2.1 hlist and vlist nodes

These lists share fields and subtypes although some subtypes can only occur in horizontal lists while others are unique for vertical lists. The possible fields are attr, depth, direction, doff-set, glue_order, glue_set, glue_sign, height, hoffset, list, orientation, shift, state, width, woffset, xoffset and yoffset.

| FIELD | TYPE | EXPLANATION |
|------------|--------|--|
| subtype | number | accent, alignment, box, cell, container, degree, denominator, equation, equationnumber, fraction, hdelimiter, hextensible, indent, line, math, mathchar, modifier, nucleus, numerator, over, overdelimiter, radical, scripts, sub, sup, under, underdelimiter, unknown, vdelimiter and vextensible |
| attr | node | list of attributes |
| width | number | the width of the box |
| height | number | the height of the box |
| depth | number | the depth of the box |
| direction | number | the direction of this box, see 9.2.15 |
| shift | number | a displacement perpendicular to the character (hlist) or line (vlist) progression direction |
| glue_order | number | a number in the range $[0,4]$, indicating the glue order |
| glue_set | number | the calculated glue ratio |
| glue_sign | number | 0 = normal, 1 = stretching, 2 = shrinking |
| list | node | the first node of the body of this list |

The orientation, woffset, hoffset, doffset, xoffset and yoffset fields are special. They can be used to make the backend rotate and shift boxes which can be handy in for instance vertical typesetting. Because they relate to (and depend on the) the backend they are not discussed here (yet).

A warning: never assign a node list to the list field unless you are sure its internal link structure is correct, otherwise an error may result.

Note: the field name head and list are both valid. Sometimes it makes more sense to refer to a list by head, sometimes list makes more sense.

9.2.2 rule nodes

Contrary to traditional T_EX , Lua T_EX has more \rule subtypes because we also use rules to store reuseable objects and images. User nodes are invisible and can be intercepted by a callback. The supported fields are attr, data, depth, height, left, right, width, xoffset and yoffset.

| FIELD | TYPE | EXPLANATION |
|-----------|--------|---|
| subtype | number | box, empty, fraction, image, normal, outline, over, radical, under |
| | | and user |
| attr | node | list of attributes |
| width | number | the width of the rule where the special value -1073741824 is used for |
| | | 'running' glue dimensions |
| height | number | the height of the rule (can be negative) |
| depth | number | the depth of the rule (can be negative) |
| left | number | shift at the left end (also subtracted from width) |
| right | number | (subtracted from width) |
| dir | string | the direction of this rule, see 9.2.15 |
| index | number | an optional index that can be referred to |
| transform | number | an private variable (also used to specify outline width) |

The left and type right keys are somewhat special (and experimental). When rules are auto adapting to the surrounding box width you can enforce a shift to the right by setting left. The value is also subtracted from the width which can be a value set by the engine itself and is not entirely under user control. The right is also subtracted from the width. It all happens in the backend so these are not affecting the calculations in the frontend (actually the auto settings also happen in the backend). For a vertical rule left affects the height and right affects the depth. There is no matching interface at the TEX end (although we can have more keywords for rules it would complicate matters and introduce a speed penalty.) However, you can just construct a rule node with Lua and write it to the TEX input. The outline subtype is just a convenient variant and the transform field specifies the width of the outline.

The xoffset and yoffset fields are special. They can be used to shift rules. Because they relate to (and depend on the) the backend they are not discussed here (yet).

9.2.3 insert nodes

This node relates to the \insert primitive and support the fields: attr, cost, depth, height, list and spec.

| FIELD | TYPE | EXPLANATION |
|---------|--------|---|
| subtype | number | the insertion class |
| attr | node | list of attributes |
| cost | number | the penalty associated with this insert |
| height | number | height of the insert |
| depth | number | depth of the insert |
| list | node | the first node of the body of this insert |

There is a set of extra fields that concern the associated glue: width, stretch, stretch_order, shrink and shrink_order. These are all numbers.

A warning: never assign a node list to the head field unless you are sure its internal link structure is correct, otherwise an error may result. You can use list instead (often in functions you want to use local variable with similar names and both names are equally sensible).



9.2.4 mark nodes

This one relates to the \mark primitive and only has a few fields: attr, class and mark.

| FIELD | TYPE | EXPLANATION |
|---------|--------|-----------------------------------|
| subtype | number | unused |
| attr | node | list of attributes |
| class | number | the mark class |
| mark | table | a table representing a token list |

9.2.5 adjust nodes

This node comes from \vadjust primitive and has fields: attr and list.

| FIELD | TYPE | EXPLANATION |
|---------|--------|--------------------|
| subtype | number | normal and pre |
| attr | node | list of attributes |
| list | node | adjusted material |

A warning: never assign a node list to the head field unless you are sure its internal link structure is correct, otherwise an error may be the result.

9.2.6 disc nodes

The \discretionary and \-, the - character but also the hyphenation mechanism produces these nodes. The available fields are: attr, options, penalty, post, pre and replace.

| FIELD | TYPE | EXPLANATION |
|---------|--------|--|
| subtype | number | automatic, discretionary, explicit and regular |
| attr | node | list of attributes |
| pre | node | pointer to the pre-break text |
| post | node | pointer to the post-break text |
| replace | node | pointer to the no-break text |
| penalty | number | the penalty associated with the break, normally \hyphenpenalty or \ex- |
| | | hyphenpenalty |

The subtype numbers 4 and 5 belong to the 'of-f-ice' explanation given elsewhere. These disc nodes are kind of special as at some point they also keep information about breakpoints and nested ligatures.

The pre, post and replace fields at the Lua end are in fact indirectly accessed and have a prev pointer that is not nil. This means that when you mess around with the head of these (three) lists, you also need to reassign them because that will restore the proper prev pointer, so:

```
pre = d.pre
-- change the list starting with pre
d.pre = pre
```



Otherwise you can end up with an invalid internal perception of reality and LuaMetaTEX might even decide to crash on you. It also means that running forward over for instance pre is ok but backward you need to stop at pre. And you definitely must not mess with the node that prev points to, if only because it is not really a node but part of the disc data structure (so freeing it again might crash LuaMetaTEX).

9.2.7 math nodes

Math nodes represent the boundaries of a math formula, normally wrapped into \$ signs. The following fields are available: attr, shrink, shrink_order, stretch, stretch_order, surround and width.

| FIELD | TYPE | EXPLANATION |
|---------------|--------|---|
| subtype | number | beginmath and endmath |
| attr | node | list of attributes |
| surround | number | width of the \mathsurround kern |
| width | number | the horizontal or vertical displacement |
| stretch | number | extra (positive) displacement or stretch amount |
| stretch_order | number | factor applied to stretch amount |
| shrink | number | extra (negative) displacement or shrink amount |
| shrink_order | number | factor applied to shrink amount |

The glue fields only kick in when the surround fields is zero.

9.2.8 glue nodes

Skips are about the only type of data objects in traditional T_EX that are not a simple value. They are inserted when T_EX sees a space in the text flow but also by \hskip and \vskip. The structure that represents the glue components of a skip internally is called a glue_spec. In LuaMeta T_EX we don't use the spec itself but just its values. A glue node has the fields: attr, font, leader, shrink_order, stretch, stretch_order and width.

| FIELD | TYPE | EXPLANATION |
|---------------|--------|--|
| subtype | number | abovedisplayshortskip, abovedisplayskip, baselineskip, belowdisplayshortskip, belowdisplayskip, cleaders, conditionalmathskip, correctionskip, gleaders, indentskip, intermathskip, leaders, lefthangskip, leftskip, lineskip, mathskip, medmuskip, muglue, parfilleftskip, parfillskip, parskip, righthangskip, rightskip, spaceskip, splittopskip, tabskip, thickmuskip, thinmuskip, topskip, userskip, xleaders, xspaceskip and zerospaceskip |
| attr | node | list of attributes |
| leader | node | pointer to a box or rule for leaders |
| width | number | the horizontal or vertical displacement |
| stretch | number | extra (positive) displacement or stretch amount |
| stretch_order | number | factor applied to stretch amount |



| shrink | number | extra (negative) displacement or shrink amount |
|--------------|--------|--|
| shrink order | number | factor applied to shrink amount |

Note that we use the key width in both horizontal and vertical glue. This suits the TEX internals well so we decided to stick to that naming.

The effective width of some glue subtypes depends on the stretch or shrink needed to make the encapsulating box fit its dimensions. For instance, in a paragraph lines normally have glue representing spaces and these stretch or shrink to make the content fit in the available space. The effectiveglue function that takes a glue node and a parent (hlist or vlist) returns the effective width of that glue item. When you pass true as third argument the value will be rounded.

9.2.9 glue_spec nodes

Internally LuaMeta T_EX (like its ancestors) also uses nodes to store data that is not seen in node lists. For instance the state of expression scanning (\dimexpr etc.) and conditionals (\ifcase etc.) is also kept in lists of nodes. A glue, which has five components, is stored in a node as well, so, where most registers store just a number, a skip register (of internal quantity) uses a pointer to a glue spec node. It has similar fields as glue nodes: shrink, shrink_order, stretch, stretch_order and width, which is not surprising because in the past (and other engines than Lua T_EX) a glue node also has its values stored in a glue spec. This has some advantages because often the values are the same, so for instance spacing related skips were not resolved immediately but pointed to the current value of a space related internal register (like \spaceskip). But, in Lua T_EX we do resolve these quantities immediately and we put the current values in the glue nodes.

| FIELD | TYPE | EXPLANATION |
|---------------|--------|---|
| width | number | the horizontal or vertical displacement |
| stretch | number | extra (positive) displacement or stretch amount |
| stretch_order | number | factor applied to stretch amount |
| shrink | number | extra (negative) displacement or shrink amount |
| shrink_order | number | factor applied to shrink amount |

You will only find these nodes in a few places, for instance when you query an internal quantity. In principle we could do without them as we have interfaces that use the five numbers instead. For compatibility reasons we keep glue spec nodes exposed but this might change in the future.

9.2.10 kern nodes

The \kern command creates such nodes but for instance the font and math machinery can also add them. There are not that many fields: attr, expansion factor and kern.

| FIELD | TYPE | EXPLANATION |
|---------|--------|---|
| subtype | number | accentkern, fontkern, italiccorrection, leftmarginkern, math- |
| | | listkern, rightmarginkern and userkern |
| attr | node | list of attributes |

9.2.11 penalty nodes

The \penalty command is one that generates these nodes. It is one of the type of nodes often found in vertical lists. It has the fields: attr and penalty.

| FIELD | TYPE | EXPLANATION |
|---------|--------|---|
| subtype | number | $after {\tt displaypenalty}, \ {\tt before displaypenalty}, \ {\tt equation number penalty},$ |
| | | finalpenalty, linebreakpenalty, linepenalty, noadpenalty, userpenalt |
| | | and wordpenalty |
| attr | node | list of attributes |
| penalty | number | the penalty value |

The subtypes are just informative and T_EX itself doesn't use them. When you run into an line-breakpenalty you need to keep in mind that it's a accumulation of club, widow and other relevant penalties.

9.2.12 glyph nodes

These are probably the mostly used nodes and although you can push them in the current list with for instance \c range in put to be text. Glyph nodes are relatively large and have many fields: attr, char, data, depth, expansion_factor, font, height, hyphenate, language, left, lhmin, options, rhmin, right, script, state, total, uchyph, width, xoffset, xscale, yoffset and yscale.

| FIELD | TYPE | EXPLANATION |
|------------------|---------|--|
| subtype | number | bit field |
| attr | node | list of attributes |
| char | number | the character index in the font |
| font | number | the font identifier |
| language | number | the language identifier |
| left | number | the frozen \lefthyphenmnin value |
| right | number | the frozen \righthyphenmnin value |
| uchyph | boolean | the frozen \uchyph value |
| state | number | a user field (replaces the component list) |
| xoffset | number | a virtual displacement in horizontal direction |
| yoffset | number | a virtual displacement in vertical direction |
| width | number | the (original) width of the character |
| height | number | the (original) height of the character |
| depth | number | the (original) depth of the character |
| expansion_factor | number | the to be applied expansion_factor |
| data | number | a general purpose field for users (we had room for it) |



The width, height and depth values are read-only. The expansion_factor is assigned in the par builder and used in the backend. Valid bits for the subtype field are:

| BIT | MEANING |
|-----|-----------|
| 0 | character |
| 1 | ligature |
| 2 | ghost |
| 3 | left |
| 4 | right |

The expansion_factor has been introduced as part of the separation between front- and backend. It is the result of extensive experiments with a more efficient implementation of expansion. Early versions of LuaTEX already replaced multiple instances of fonts in the backend by scaling but contrary to pdfTEX in LuaTEX we now also got rid of font copies in the frontend and replaced them by expansion factors that travel with glyph nodes. Apart from a cleaner approach this is also a step towards a better separation between front- and backend.

The is_char function checks if a node is a glyph node with a subtype still less than 256. This function can be used to determine if applying font logic to a glyph node makes sense. The value nil gets returned when the node is not a glyph, a character number is returned if the node is still tagged as character and false gets returned otherwise. When nil is returned, the id is also returned. The is_glyph variant doesn't check for a subtype being less than 256, so it returns either the character value or nil plus the id. These helpers are not always faster than separate calls but they sometimes permit making more readable tests. The uses_font helpers takes a node and font id and returns true when a glyph or disc node references that font.

9.2.13 boundary nodes

This node relates to the \noboundary, \boundary, \protrusionboundary and \wordboundary primitives. These are small nodes: attr and data are the only fields.

| FIELD | TYPE | EXPLANATION |
|---------|--------|-----------------------------------|
| subtype | number | cancel, protrusion, user and word |
| attr | node | list of attributes |
| data | number | values 0-255 are reserved |

9.2.14 par nodes

This node is inserted at the start of a paragraph. You should not mess too much with this one. Valid fields are: attr, box_left, box_left_width, box_right, box_right_width, bro-kenpenalty, dir and interlinepenalty.

| FIELD | TYPE | EXPLANATION |
|------------|--------|--|
| attr | node | list of attributes |
| pen_inter | number | <pre>local interline penalty (from \localinterlinepenalty)</pre> |
| pen_broken | number | local broken penalty (from \localbrokenpenalty) |

dir string the direction of this par. see 9.2.15

box_left node the \localleftbox

box_left_width number width of the \localleftbox

box_right node the \localrightbox

box right width number width of the \localrightbox

A warning: never assign a node list to the box_left or box_right field unless you are sure its internal link structure is correct, otherwise an error may result.

9.2.15 dir nodes

Direction nodes mark parts of the running text that need a change of direction and the \textdir command generates them. Again this is a small node, we just have attr, dir and level.

| FIELD | TYPE | EXPLANATION | |
|---------|--------|------------------------------------|--|
| subtype | number | cancel and normal | |
| attr | node | list of attributes | |
| dir | string | the direction $(0 = 12r, 1 = r21)$ | |
| level | number | nesting level of this direction | |

There are only two directions: left-to-right (0) and right-to-left (1). This is different from LuaTeX that has four directions.

9.2.16 Whatsits

A whatsit node is a real simple one and it only has a subtype. It is even less than a user node (which it actually could be) and uses hardly any memory. What you do with it it entirely up to you: it's is real minimalistic. You can assign a subtype and it has attributes. It is all up to the user how they are handled.

9.2.17 Math noads

9.2.17.1 The concept

These are the so-called 'noad's and the nodes that are specifically associated with math processing. When you enter a formula, T_EX creates a node list with regular nodes and noads. Then it hands over the list the math processing engine. The result of that is a nodelist without noads. Most of the noads contain subnodes so that the list of possible fields is actually quite small. Math formulas are both a linked list and a tree. For instance in $e = mc^2$ there is a linked list e = mc but the c has a superscript branch that itself can be a list with branches.

First, there are the objects (the TEXbook calls them 'atoms') that are associated with the simple math objects: ord, op, bin, rel, open, close, punct, inner, over, under, vcenter. These all have the same fields, and they are combined into a single node type with separate subtypes for differentiation: attr, nucleus, options, sub and sup.

Many object fields in math mode are either simple characters in a specific family or math lists



or node lists: math_char, math_text_char, sub_box and sub_mlist and delimiter. These are endpoints and therefore the next and prev fields of these these subnodes are unused.

Some of the more elaborate noads have an option field. The values in this bitset are common:

| MEANING | BITS |
|----------------|-----------------------------|
| set | 0×08 |
| internal | $0 \times 00 + 0 \times 08$ |
| internal | $0 \times 01 + 0 \times 08$ |
| axis | 0x02 + 0x08 |
| no axis | $0 \times 04 + 0 \times 08$ |
| exact | $0 \times 10 + 0 \times 08$ |
| left | $0 \times 11 + 0 \times 08$ |
| middle | 0x12 + 0x08 |
| right | $0 \times 14 + 0 \times 08$ |
| no subscript | 0x21 + 0x08 |
| no superscript | 0x22 + 0x08 |
| no script | 0x23 + 0x08 |

9.2.17.2 math_char and math_text_char subnodes

These are the most common ones, as they represent characters, and they both have the same fields: attr, char, fam and options.

| FIELD | TYPE | EXPLANATION | | |
|-------|--------|---------------------|--|--|
| attr | node | list of attributes | | |
| char | number | the character index | | |
| fam | number | the family number | | |

The math_char is the simplest subnode field, it contains the character and family for a single glyph object. The family eventually resolves on a reference to a font. The math_text_char is a special case that you will not normally encounter, it arises temporarily during math list conversion (its sole function is to suppress a following italic correction).

9.2.17.3 sub_box and sub_mlist subnodes

These two subnode types are used for subsidiary list items. For sub_box, the list points to a 'normal' vbox or hbox. For sub_mlist, the list points to a math list that is yet to be converted. Their fields are: attr and list.

| FIELD | TYPE | EXPLANATION |
|-------|------|--------------------|
| attr | node | list of attributes |
| list | node | list of nodes |

A warning: never assign a node list to the list field unless you are sure its internal link structure is correct, otherwise an error is triggered.

9.2.17.4 delimiter subnodes

There is a fifth subnode type that is used exclusively for delimiter fields. As before, the next and prev fields are unused, but we do have: attr, large_char, large_fam, small_char and small_fam.

| FIELD | TYPE | EXPLANATION |
|---------------------|--------|--|
| attr | node | list of attributes |
| ${\sf small_char}$ | number | character index of base character |
| ${\sf small_fam}$ | number | family number of base character |
| large_char | number | character index of next larger character |
| large_fam | number | family number of next larger character |

The fields large_char and large_fam can be zero, in that case the font that is set for the small fam is expected to provide the large version as an extension to the small char.

9.2.17.5 simple noad nodes

In these noads, the nucleus, sub and sup fields can branch of. Its fields are: attr, nucleus, options, sub and sup.

| FIELD | ТҮРЕ | EXPLANATION |
|---------|-------------|---|
| subtype | number | bin, close, inner, opdisplaylimits, open, oplimits, opnolimits, ord, ordlimits, over, punct, rel, under and vcenter |
| attr | node | list of attributes |
| nucleus | kernel node | base |
| sub | kernel node | subscript |
| sup | kernel node | superscript |
| options | number | bitset of rendering options |

9.2.17.6 accent nodes

Accent nodes deal with stuff on top or below a math constructs. They support: accent, attr, bot_accent, fraction, nucleus, overlay_accent, sub, sup and top_accent.

| FIELD | TYPE | EXPLANATION |
|------------|-------------|---|
| subtype | number | bothflexible, fixedboth, fixedbottom and fixedtop |
| nucleus | kernel node | base |
| sub | kernel node | subscript |
| sup | kernel node | superscript |
| accent | kernel node | top accent |
| bot_accent | kernel node | bottom accent |
| fraction | number | larger step criterium (divided by 1000) |

9.2.17.7 style nodes

These nodes are signals to switch to another math style. They are quite simple: attr and style. Currently the subtype is actually used to store the style but don't rely on that for the future.



Fields are: attr and style.

| FIELD | TYPE | EXPLANATION |
|-------|--------|--------------------|
| style | string | contains the style |

Valid styles are: display (0), crampeddisplay (1), text (2), crampedtext (3), script (4), crampedscript (5), scriptscript (6) and crampedscriptscript (7).

9.2.17.8 parameter nodes

These nodes are used to (locally) set math parameters: list, name, style and value. Fields are: list, name, style and value.

| FIELD | TYPE | EXPLANATION |
|-------|--------|---|
| style | string | contains the style |
| name | string | defines the parameter |
| value | number | holds the value, in case of a muglue multiple |

9.2.17.9 choice nodes

Of its fields attr, display, script, scriptscript and text most are lists. Warning: never assign a node list unless you are sure its internal link structure is correct, otherwise an error can occur.

| FIELD | TYPE | EXPLANATION |
|--------------|------|---------------------------------------|
| attr | node | list of attributes |
| display | node | list of display size alternatives |
| text | node | list of text size alternatives |
| script | node | list of scriptsize alternatives |
| scriptscript | node | list of scriptscriptsize alternatives |

9.2.17.10 radical nodes

Radical nodes are the most complex as they deal with scripts as well as constructed large symbols. Many fields: attr, degree, left, nucleus, options, sub, sup and width. Warning: never assign a node list to the nucleus, sub, sup, left, or degree field unless you are sure its internal link structure is correct, otherwise an error can be triggered.

| FIELD | ТҮРЕ | EXPLANATION |
|---------|----------------|--|
| subtype | number | radical, udelimiterover, udelimiterunder, uhextensible, uoverde- |
| | | limiter, uradical, uroot and uunderdelimiter |
| attr | node | list of attributes |
| nucleus | kernel node | base |
| sub | kernel node | subscript |
| sup | kernel node | superscript |
| left | delimiter node | |
| degree | kernel node | only set by \Uroot |

| width | number | required width |
|---------|--------|-----------------------------|
| options | number | bitset of rendering options |

9.2.17.11 fraction nodes

Fraction nodes are also used for delimited cases, hence the left and right fields among: attr, denom, fam, left, middle, num, options, right and width.

| FIELD | ТҮРЕ | EXPLANATION |
|---------|----------------|----------------------------------|
| attr | node | list of attributes |
| width | number | (optional) width of the fraction |
| num | kernel node | numerator |
| denom | kernel node | denominator |
| left | delimiter node | left side symbol |
| right | delimiter node | right side symbol |
| middle | delimiter node | middle symbol |
| options | number | bitset of rendering options |

Warning: never assign a node list to the num, or denom field unless you are sure its internal link structure is correct, otherwise an error can result.

9.2.17.12 fence nodes

Fence nodes come in pairs but either one can be a dummy (this period driven empty fence). Fields are: attr, class, delimiter, depth, height, italic and options. Some of these fields are used by the renderer and might get adapted in the process.

| FIELD | TYPE | EXPLANATION |
|-----------|----------------|-----------------------------------|
| subtype | number | left, middle, no, right and unset |
| attr | node | list of attributes |
| delimiter | delimiter node | delimiter specification |
| italic | number | italic correction |
| height | number | required height |
| depth | number | required depth |
| options | number | bitset of rendering options |
| class | number | spacing related class |

9.3 The node library

9.3.1 Introduction

The node library provides methods that facilitate dealing with (lists of) nodes and their values. They allow you to create, alter, copy, delete, and insert node, the core objects within the typesetter. Nodes are represented in Lua as userdata. The various parts within a node can be accessed using named fields.



Each node has at least the three fields next, id, and subtype. The other available fields depend on the id.

- ► The next field returns the userdata object for the next node in a linked list of nodes, or nil, if there is no next node.
- ► The id indicates T_EX's 'node type'. The field id has a numeric value for efficiency reasons, but some of the library functions also accept a string value instead of id.
- The subtype is another number. It often gives further information about a node of a particular id.

Nodes can be compared to each other, but: you are actually comparing indices into the node memory. This means that equality tests can only be trusted under very limited conditions. It will not work correctly in any situation where one of the two nodes has been freed and/or reallocated: in that case, there will be false positives. The general approach to a node related callback is as follows:

- Assume that the node list that you get is okay and properly double linked. If for some reason the links are not right, you can apply node.slide to the list.
- When you insert a node, make sure you use a previously removed one, a new one or a copy. Don't simply inject the same node twice.
- When you remove a node, make sure that when this is permanent, you also free the node or list.
- ▶ Although you can fool the system, normally you will trigger an error when you try to copy a nonexisting node, or free an already freed node. There is some overhead involved in this checking but the current compromise is acceptable.
- When you're done, pass back (if needed) the result. It's your responsibility to make sure that the list is properly linked (you can play safe and again apply node.slide. In principle you can put nodes in a list that are not acceptable in the following up actions. Some nodes get ignored, others will trigger an error, and sometimes the engine will just crash.

So, from the above it will be clear then memory management of nodes has to be done explicitly by the user. Nodes are not 'seen' by the Lua garbage collector, so you have to call the node freeing functions yourself when you are no longer in need of a node (list). Nodes form linked lists without reference counting, so you have to be careful that when control returns back to LuaTEX itself, you have not deleted nodes that are still referenced from a next pointer elsewhere, and that you did not create nodes that are referenced more than once. Normally the setters and getters handle this for you.

A good example are discretionary nodes that themselves have three sublists. Internally they use special pointers, but the user never sees them because when you query them or set fields, this property is hidden and taken care of. You just see a list. But, when you mess with these sub lists it is your responsibility that it only contains nodes that are permitted in a discretionary.

There are statistics available with regards to the allocated node memory, which can be handy for tracing. Normally the amount of used nodes is not that large. Typesetting a page can involve thousands of them but most are freed when the page has been shipped out. Compared to other programs, node memory usage is not that excessive. So, if for some reason your application leaks nodes, if at the end of your run you lost as few hundred it's not a real problem. In fact, if you created boxes and made copies but not flushed them for good reason, your run will for sure

end with used nodes and the statistics will mention that. The same is true for attributes and skips (glue spec nodes): keeping the current state involves using nodes.

9.3.2 Housekeeping

9.3.2.1 types

This function returns an array that maps node id numbers to node type strings, providing an overview of the possible top-level id types.

```
 t = node.types()
```

When we issue this command, we get a table. The currently visible types are { [0] = "hlist", "vlist", "rule", "insert", "mark", "adjust", "boundary", "disc", "whatsit", "par", "dir", "math", "glue", "kern", "penalty", "style", "choice", "parameter", "noad", "radical", "fraction", "accent", "fence", "math_char", "math_text_char", "sub_box", "sub_mlist", "delimiter", "glyph", "unset", [32] = "attribute_list", [33] = "attribute", [34] = "glue_spec", [35] = "temp", [36] = "split", } where the numbers are the internal identifiers. Only those nodes are reported that make sense to users so there can be gaps in the range of numbers.

9.3.2.2 id and type

This converts a single type name to its internal numeric representation.

```
<number> id = node.id(<string> type)
```

The node.id("glyph") command returns the number 28 and node.id("hlist") returns 0 where the numbers don't relate to importance or some ordering; they just appear in the order that is handy for the engine. Commands like this are rather optimized so performance should be ok but you can of course always store the id in a Lua number.

The reverse operation is: node.type If the argument is a number, then the next function converts an internal numeric representation to an external string representation. Otherwise, it will return the string node if the object represents a node, and nil otherwise.

```
<string> type = node.type(<any> n)
```

The node.type(4) command returns the string mark and node.id(99) returns nil because there is no node with that id.

9.3.2.3 fields and hasfield

This function returns an indexed table with valid field names for a particular type of node.

```
 t = node.fields(<number|string> id)
```

```
The function accepts a string or number, so node.fields ("glyph") returns { [-1] = "prev", [0] = "next", "id", "subtype", "attr", "char", "font", "language", "lhmin", "rhmin", "uchyph", "state", "left", "right", "xoffset", "yoffset", "xscale", "yscale",
```



```
"width", "height", "depth", "total", "expansion_factor", "data", "script", "hyphenate", "options", } and node.fields (12) gives { [-1] = "prev", [0] = "next", "id", "subtype", "attr", "leader", "width", "stretch", "shrink", "stretch_order", "shrink_order", "font", }.
```

The hasfield function returns a boolean that is only true if n is actually a node, and it has the field.

```
<boolean> t = node.hasfield(<node> n, <string> field)
```

This function probably is not that useful but some nodes don't have a subtype, attr or prev field and this is a way to test for that.

9.3.2.4 is node

```
<boolean|integer> t = node.is_node(<any> item)
```

This function returns a number (the internal index of the node) if the argument is a userdata object of type <node> and false when no node is passed.

9.3.2.5 new

The new function creates a new node. All its fields are initialized to either zero or nil except for id and subtype. Instead of numbers you can also use strings (names). If you pass a second argument the subtype will be set too.

```
<node> n = node.new(<number|string> id)
<node> n = node.new(<number|string> id, <number|string> subtype)
```

As already has been mentioned, you are responsible for making sure that nodes created this way are used only once, and are freed when you don't pass them back somehow.

9.3.2.6 free, flushnode and flushlist

The next one frees node n from T_EX 's memory. Be careful: no checks are done on whether this node is still pointed to from a register or some next field: it is up to you to make sure that the internal data structures remain correct. Fields that point to nodes or lists are flushed too. So, when you used their content for something else you need to set them to nil first.

```
<node> next = node.free(<node> n)
flushnode(<node> n)
```

The free function returns the next field of the freed node, while the flushnode alternative returns nothing.

A list starting with node n can be flushed from $T_E X$'s memory too. Be careful: no checks are done on whether any of these nodes is still pointed to from a register or some next field: it is up to you to make sure that the internal data structures remain correct.

```
node.flushlist(<node> n)
```



When you free for instance a discretionary node, flushlist is applied to the pre, post, replace so you don't need to do that yourself. Assigning them nil won't free those lists!

9.3.2.7 copy and copylist

This creates a deep copy of node n, including all nested lists as in the case of a hlist or vlist node. Only the next field is not copied.

```
<node> m = node.copy(<node> n)
```

A deep copy of the node list that starts at n can be created too. If m is also given, the copy stops just before node m.

```
<node> m = node.copylist(<node> n)
<node> m = node.copylist(<node> n, <node> m)
```

Note that you cannot copy attribute lists this way. However, there is normally no need to copy attribute lists as when you do assignments to the attr field or make changes to specific attributes, the needed copying and freeing takes place automatically. When you change a value of an attribute *in* a list, it will affect all the nodes that share that list.

9.3.2.8 write

```
node.write(<node> n)
```

This function will append a node list to T_EX 's 'current list'. The node list is not deep-copied! There is no error checking either! You might need to enforce horizontal mode in order for this to work as expected.

9.3.3 Manipulating lists

9.3.3.1 slide

This helper makes sure that the node list is double linked and returns the found tail node.

```
<node> tail = node.slide(<node> n)
```

In most cases T_EX itself only uses next pointers but your other callbacks might expect proper prev pointers too. So, when you run into issues or are in doubt, apply the slide function before you return the list.

9.3.3.2 tail

```
<node> m = node.tail(<node> n)
```

Returns the last node of the node list that starts at n.

9.3.3.3 length and count

```
<number> i = node.length(<node> n)
```



```
<number> i = node.length(<node> n, <node> m)
```

Returns the number of nodes contained in the node list that starts at n. If m is also supplied it stops at m instead of at the end of the list. The node m is not counted.

```
<number> i = node.count(<number> id, <node> n)
<number> i = node.count(<number> id, <node> n, <node> m)
```

Returns the number of nodes contained in the node list that starts at n that have a matching id field. If m is also supplied, counting stops at m instead of at the end of the list. The node m is not counted. This function also accept string id's.

9.3.3.4 remove

```
<node> head, current, removed =
   node.remove(<node> head, <node> current)
<node> head, current =
   node.remove(<node> head, <node> current, <boolean> true)
```

This function removes the node current from the list following head. It is your responsibility to make sure it is really part of that list. The return values are the new head and current nodes. The returned current is the node following the current in the calling argument, and is only passed back as a convenience (or nil, if there is no such node). The returned head is more important, because if the function is called with current equal to head, it will be changed. When the third argument is passed, the node is freed.

9.3.3.5 insertbefore

```
<node> head, new = node.insertbefore(<node> head, <node> current, <node> new)
```

This function inserts the node new before current into the list following head. It is your responsibility to make sure that current is really part of that list. The return values are the (potentially mutated) head and the node new, set up to be part of the list (with correct next field). If head is initially nil, it will become new.

9.3.3.6 insertafter

```
<node> head, new = node.insertafter(<node> head, <node> current, <node> new)
```

This function inserts the node new after current into the list following head. It is your responsibility to make sure that current is really part of that list. The return values are the head and the node new, set up to be part of the list (with correct next field). If head is initially nil, it will become new.

9.3.3.7 lastnode

```
<node> n = node.lastnode()
```

This function pops the last node from T_EX 's 'current list'. It returns that node, or nil if the current list is empty.



9.3.3.8 traverse

```
<node> t, id, subtype = node.traverse(<node> n)
This is a Lua iterator that loops over the node list that starts at n. Typically code looks like this:
for n in node.traverse(head) do
end
is functionally equivalent to:
do
  local n
  local function f (head, var)
    local t
    if var == nil then
       t = head
    else
       t = var.next
    end
    return t
  end
  while true do
    n = f (head, n)
    if n == nil then break end
    . . .
  end
```

It should be clear from the definition of the function f that even though it is possible to add or remove nodes from the node list while traversing, you have to take great care to make sure all the next (and prev) pointers remain valid.

If the above is unclear to you, see the section 'For Statement' in the Lua Reference Manual.

9.3.3.9 traverse_id

end

```
<node> t, subtype = node.traverse id(<number> id, <node> n)
```

This is an iterator that loops over all the nodes in the list that starts at n that have a matching id field.

See the previous section for details. The change is in the local function f, which now does an extra while loop checking against the upvalue id:

```
local function f(head,var)
  local t
  if var == nil then
    t = head
```



```
else
    t = var.next
end
while not t.id == id do
    t = t.next
end
return t
end
```

9.3.3.10 traverse_char and traverse_glyph

The traverse_char iterator loops over the glyph nodes in a list. Only nodes with a subtype less than 256 are seen.

```
<direct> n, font, char = node.direct.traverse char(<direct> n)
```

The traverse glyph iterator loops over a list and returns the list and filters all glyphs:

```
<direct> n, font, char = node.traverse glyph(<direct> n)
```

These functions are only available for direct nodes.

9.3.3.11 traverse_list

This iterator loops over the hlist and vlist nodes in a list.

```
<direct> n, id, subtype, list = node.traverse list(<direct> n)
```

The four return values can save some time compared to fetching these fields but in practice you seldom need them all. This function is only available for direct nodes.

9.3.3.12 traverse_content

This iterator loops over nodes that have content: hlist, vlist, glue with leaders, glyphs, disc and rules nodes.

```
<direct> n, id, subtype[, list|leader] = node.traverse list(<direct> n)
```

The four return values can save some time compared to fetching these fields but in practice you seldom need them all. This function is only available for direct nodes.

9.3.3.13 Reverse traversing

The traversers also support backward traversal. An optional extra boolean triggers this. Yet another optional boolean will automatically start at the end of the given list.

```
\setbox0\hbox{1 2 3 4 5}
local l = tex.box[0].list
for n in node.traverse(l) do
```



```
print("1>",n)
end
for n in node.traverse(l,true) do
    print("2>",n)
end
for n in node.traverse(l,true,true) do
    print("3>",n)
end
for n in node.traverse id(nodes.nodecodes.glyph,l) do
    print("4>",n)
end
for n in node.traverse id(nodes.nodecodes.glyph,l,true) do
    print("5>",n)
end
for n in node.traverse id(nodes.nodecodes.glyph,l,true,true) do
    print("6>",n)
end
```

This produces something similar to this (the glyph subtype indicates that it has been processed by the font handlers):

```
<node :
                                        590 : glyph 32768>
1>
                   nil <=
                            1112 =>
                  1112 <=
1>
       <node :
                              590 =>
                                       1120 : glue spaceskip>
                                        849 : glyph 32768>
1>
       <node :
                   590 <=
                            1120 =>
1>
       <node :
                  1120 <=
                             849 =>
                                       1128 : glue spaceskip>
       <node :
                  849 <=
1>
                            1128 =>
                                        880 : glyph 32768>
1>
       <node :
                  1128 <=
                             880 =>
                                       1136 : glue spaceskip>
1>
       <node :
                   880 <=
                            1136 =>
                                       1020 : glyph 32768>
1>
       <node :
                  1136 <=
                            1020 =>
                                       1144 : glue spaceskip>
                  1020 <=
1>
       <node :
                            1144 =>
                                        nil : glyph 32768>
2>
       <node :
                   nil <=
                            1112 =>
                                        590 : glyph 32768>
       <node:
                  1020 <=
                            1144 =>
3>
                                        nil: glyph 32768>
3>
       <node :
                  1136 <=
                            1020 =>
                                       1144 : glue spaceskip>
3>
       <node :
                   880 <=
                            1136 =>
                                       1020 : glyph 32768>
3>
       <node :
                  1128 <=
                             880 =>
                                       1136 : glue spaceskip>
3>
       <node :
                   849 <=
                            1128 =>
                                        880 : glyph 32768>
3>
       <node :
                  1120 <=
                             849 =>
                                       1128 : glue spaceskip>
                            1120 =>
       <node :
                   590 <=
                                        849 : glyph 32768>
3>
3>
       <node:
                  1112 <=
                             590 =>
                                       1120 : glue spaceskip>
3>
       <node :
                   nil <=
                            1112 =>
                                        590 : glyph 32768>
4>
       <node :
                   nil <=
                            1112 =>
                                        590 : glyph 32768>
4>
       <node :
                   590 <=
                            1120 =>
                                        849 : glyph 32768>
4>
       <node :
                   849 <=
                            1128 =>
                                        880 : glyph 32768>
4>
       <node :
                   880 <=
                            1136 =>
                                       1020 : glyph 32768>
                  1020 <=
4>
       <node :
                            1144 =>
                                        nil : glyph 32768>
                            1112 =>
                                        590 : glyph 32768>
5>
       <node :
                   nil <=
       <node :
                  1020 <=
                            1144 =>
                                        nil: glyph 32768>
6>
```



```
880 <=
                                  1020 : glyph 32768>
6>
      <node :
                         1136 =>
                849 <=
      <node :
                                   880 : glyph 32768>
6>
                         1128 =>
6>
      <node :
                590 <= 1120 =>
                                   849 : glyph 32768>
                         1112 =>
6>
      <node :
                nil <=
                                   590 : glyph 32768>
```

9.3.3.14 find_node

This helper returns the location of the first match at or after node n:

```
<node> n = node.find_node(<node> n, <integer> subtype)
<node> n, subtype = node.find node(<node> n)
```

9.3.4 Glue handling

9.3.4.1 setglue

You can set the five properties of a glue in one go. If a non-numeric value is passed the property becomes zero.

```
node.setglue(<node> n)
node.setglue(<node> n,width,stretch,shrink,stretch order,shrink order)
```

When you pass values, only arguments that are numbers are assigned so

```
node.setglue(n,655360,false,65536)
```

will only adapt the width and shrink.

When a list node is passed, you set the glue, order and sign instead.

9.3.4.2 getglue

The next call will return 5 values or nothing when no glue is passed.

When the second argument is false, only the width is returned (this is consistent with tex.get).

When a list node is passed, you get back the glue that is set, the order of that glue and the sign.

9.3.4.3 iszeroglue

This function returns true when the width, stretch and shrink properties are zero.

```
<boolean> isglue = node.iszeroglue(<node> n)
```



9.3.5 Attribute handling

9.3.5.1 Attributes

Assignments to attributes registers result in assigning lists with set attributes to nodes and the implementation is non-trivial because the value that is attached to a node is essentially a (sorted) sparse array of key-value pairs. It is generally easiest to deal with attribute lists and attributes by using the dedicated functions in the node library.

9.3.5.2 attribute_list nodes

An attribute_list item is used as a head pointer for a list of attribute items. It has only one user-visible field:

| FIELD | TYPE | EXPLANATION |
|-------|------|--------------------------------|
| next | node | pointer to the first attribute |

9.3.5.3 attr nodes

A normal node's attribute field will point to an item of type attribute_list, and the next field in that item will point to the first defined 'attribute' item, whose next will point to the second 'attribute' item, etc.

| FIELD | TYPE | EXPLANATION |
|--------|--------|-------------------------------|
| next | node | pointer to the next attribute |
| number | number | the attribute type id |
| value | number | the attribute value |

As mentioned it's better to use the official helpers rather than edit these fields directly. For instance the prev field is used for other purposes and there is no double linked list.

9.3.5.4 currentattr

This returns the currently active list of attributes, if there is one.

```
<node> m = node.currentattr()
```

The intended usage of currentattr is as follows:

```
local x1 = node.new("glyph")
x1.attr = node.currentattr()
local x2 = node.new("glyph")
x2.attr = node.currentattr()
or:
local x1 = node.new("glyph")
local x2 = node.new("glyph")
local ca = node.currentattr()
```



```
x1.attr = ca
x2.attr = ca
```

The attribute lists are ref counted and the assignment takes care of incrementing the refcount. You cannot expect the value ca to be valid any more when you assign attributes (using tex.setattribute) or when control has been passed back to TFX.

9.3.5.5 hasattribute

```
<number> v = node.hasattribute(<node> n, <number> id)
<number> v = node.hasattribute(<node> n, <number> id, <number> val)
```

Tests if a node has the attribute with number id set. If val is also supplied, also tests if the value matches val. It returns the value, or, if no match is found, nil.

9.3.5.6 getattribute

```
<number> v = node.getattribute(<node> n, <number> id)
```

Tests if a node has an attribute with number id set. It returns the value, or, if no match is found, nil. If no id is given then the zero attributes is assumed.

9.3.5.7 findattribute

```
<number> v, <node> n = node.findattribute(<node> n, <number> id)
```

Finds the first node that has attribute with number id set. It returns the value and the node if there is a match and otherwise nothing.

9.3.5.8 setattribute

```
node.setattribute(<node> n, <number> id, <number> val)
```

Sets the attribute with number id to the value val. Duplicate assignments are ignored.

9.3.5.9 unsetattribute

```
<number> v =
   node.unsetattribute(<node> n, <number> id)
<number> v =
   node.unsetattribute(<node> n, <number> id, <number> val)
```

Unsets the attribute with number id. If val is also supplied, it will only perform this operation if the value matches val. Missing attributes or attribute-value pairs are ignored.

If the attribute was actually deleted, returns its old value. Otherwise, returns nil.



9.3.6 Glyph handling

9.3.6.1 firstglyph

```
<node> n = node.firstglyph(<node> n)
<node> n = node.firstglyph(<node> n, <node> m)
```

Returns the first node in the list starting at n that is a glyph node with a subtype indicating it is a glyph, or nil. If m is given, processing stops at (but including) that node, otherwise processing stops at the end of the list.

9.3.6.2 is char and is glyph

The subtype of a glyph node signals if the glyph is already turned into a character reference or not.

```
<boolean> b = node.is_char(<node> n)
<boolean> b = node.is_glyph(<node> n)
```

9.3.6.3 hasglyph

This function returns the first glyph or disc node in the given list:

```
<node> n = node.hasglyph(< node> n)
```

9.3.6.4 ligaturing

```
<node> h, <node> t, <boolean> success = node.ligaturing(<node> n)
<node> h, <node> t, <boolean> success = node.ligaturing(<node> n, <node> m)
```

Apply T_EX-style ligaturing to the specified nodelist. The tail node m is optional. The two returned nodes h and t are the new head and tail (both n and m can change into a new ligature).

9.3.6.5 kerning

```
<node> h, <node> t, <boolean> success = node.kerning(<node> n)
<node> h, <node> t, <boolean> success = node.kerning(<node> n, <node> m)
```

Apply T_EX -style kerning to the specified node list. The tail node m is optional. The two returned nodes h and t are the head and tail (either one of these can be an inserted kern node, because special kernings with word boundaries are possible).

9.3.6.6 unprotectglyph[s]

```
node.unprotectglyph(<node> n)
node.unprotectglyphs(<node> n,[<node> n])
```

Subtracts 256 from all glyph node subtypes. This and the next function are helpers to convert from characters to glyphs during node processing. The second argument is optional and indicates the end of a range.



9.3.6.7 protectglyph[s]

```
node.protectglyph(<node> n)
node.protectglyphs(<node> n,[<node> n])
```

Adds 256 to all glyph node subtypes in the node list starting at n, except that if the value is 1, it adds only 255. The special handling of 1 means that characters will become glyphs after subtraction of 256. A single character can be marked by the singular call. The second argument is optional and indicates the end of a range.

9.3.6.8 protrusionskippable

```
<boolean> skippable = node.protrusionskippable(<node> n)
```

Returns true if, for the purpose of line boundary discovery when character protrusion is active, this node can be skipped.

9.3.6.9 checkdiscretionary, checkdiscretionaries

When you fool around with disc nodes you need to be aware of the fact that they have a special internal data structure. As long as you reassign the fields when you have extended the lists it's ok because then the tail pointers get updated, but when you add to list without reassigning you might end up in trouble when the linebreak routine kicks in. You can call this function to check the list for issues with disc nodes.

```
node.checkdiscretionary(<node> n)
node.checkdiscretionaries(<node> head)
```

The plural variant runs over all disc nodes in a list, the singular variant checks one node only (it also checks if the node is a disc node).

9.3.6.10 flattendiscretionaries

This function will remove the discretionaries in the list and inject the replace field when set.

```
<node> head, count = node.flattendiscretionaries(<node> n)
```

9.3.7 Packaging

9.3.7.1 hpack

This function creates a new hlist by packaging the list that begins at node n into a horizontal box. With only a single argument, this box is created using the natural width of its components. In the three argument form, info must be either additional or exactly, and w is the additional (\hbox spread) or exact (\hbox to) width to be used. The second return value is the badness of the generated box.

```
<node> h, <number> b = node.hpack(<node> n)
```



```
<node> h, <number> b =
   node.hpack(<node> n, <number> w, <string> info)
<node> h, <number> b =
   node.hpack(<node> n, <number> w, <string> info, <string> dir)
```

Caveat: there can be unexpected side-effects to this function, like updating some of the \marks and \inserts. Also note that the content of h is the original node list n: if you call node.free(h) you will also free the node list itself, unless you explicitly set the list field to nil beforehand. And in a similar way, calling node.free(n) will invalidate h as well!

9.3.7.2 vpack

This function creates a new vlist by packaging the list that begins at node n into a vertical box. With only a single argument, this box is created using the natural height of its components. In the three argument form, info must be either additional or exactly, and w is the additional (\vbox spread) or exact (\vbox to) height to be used.

```
<node> h, <number> b =
   node.vpack(<node> n)
<node> h, <number> b =
   node.vpack(<node> n, <number> w, <string> info)
<node> h, <number> b =
   node.vpack(<node> n, <number> w, <string> info, <string> dir)
```

The second return value is the badness of the generated box. See the description of hpack for a few memory allocation caveats.

9.3.7.3 prepend_prevdepth

This function is somewhat special in the sense that it is an experimental helper that adds the interlinespace to a line keeping the baselineskip and lineskip into account.

```
<node> n, <number> delta =
  node.prepend prevdepth(<node> n,<number> prevdepth)
```

9.3.7.4 dimensions, rangedimensions, natural width

```
<number> w, <number> h, <number> d =
   node.dimensions(<node> n)
<number> w, <number> h, <number> d =
   node.dimensions(<node> n, <node> t)
```

This function calculates the natural in-line dimensions of the node list starting at node n and terminating just before node t (or the end of the list, if there is no second argument). The return values are scaled points. An alternative format that starts with glue parameters as the first three arguments is also possible:

```
<number> w, <number> h, <number> d =
   node.dimensions(<number> glue_set, <number> glue_sign, <number> glue_order,
```



```
<node> n)
<number> w, <number> h, <number> d =
  node.dimensions(<number> glue_set, <number> glue_sign, <number> glue_order,
  <node> n, <node> t)
```

This calling method takes glue settings into account and is especially useful for finding the actual width of a sublist of nodes that are already boxed, for example in code like this, which prints the width of the space in between the a and b as it would be if \box0 was used as-is:

```
\setbox0 = \hbox to 20pt {a b}

\directlua{print (node.dimensions(
    tex.box[0].glue_set,
    tex.box[0].glue_sign,
    tex.box[0].glue_order,
    tex.box[0].head.next,
    node.tail(tex.box[0].head)
)) }
```

You need to keep in mind that this is one of the few places in T_EX where floats are used, which means that you can get small differences in rounding when you compare the width reported by hpack with dimensions.

The second alternative saves a few lookups and can be more convenient in some cases:

```
<number> w, <number> h, <number> d =
   node.rangedimensions(<node> parent, <node> first)
<number> w, <number> h, <number> d =
   node.rangedimensions(<node> parent, <node> first, <node> last)
```

A simple and somewhat more efficient variant is this:

```
<number> w =
   node.naturalwidth(<node> start, <node> stop)
```

9.3.8 Math

9.3.8.1 mlisttohlist

```
<node> h =
   node.mlisttohlist(<node> n, <string> display type, <boolean> penalties)
```

This runs the internal mlist to hlist conversion, converting the math list in n into the horizontal list h. The interface is exactly the same as for the callback mlisttohlist.

```
9.3.8.2 end_of_math
```

```
<node> t = node.end_of_math(<node> start)
```



Looks for and returns the next math_node following the start. If the given node is a math end node this helper returns that node, else it follows the list and returns the next math endnote. If no such node is found nil is returned.

9.4 Two access models

Deep down in TEX a node has a number which is a numeric entry in a memory table. In fact, this model, where TEX manages memory is real fast and one of the reasons why plugging in callbacks that operate on nodes is quite fast too. Each node gets a number that is in fact an index in the memory table and that number often is reported when you print node related information. You go from userdata nodes and there numeric references and back with:

```
<integer> d = node.todirect(<node> n))
<node> n = node.tonode(<integer> d))
```

The userdata model is rather robust as it is a virtual interface with some additional checking while the more direct access which uses the node numbers directly. However, even with userdata you can get into troubles when you free nodes that are no longer allocated or mess up lists. if you apply tostring to a node you see its internal (direct) number and id.

The first model provides key based access while the second always accesses fields via functions:

```
nodeobject.char
getfield(nodenumber, "char")
```

If you use the direct model, even if you know that you deal with numbers, you should not depend on that property but treat it as an abstraction just like traditional nodes. In fact, the fact that we use a simple basic datatype has the penalty that less checking can be done, but less checking is also the reason why it's somewhat faster. An important aspect is that one cannot mix both methods, but you can cast both models. So, multiplying a node number makes no sense.

So our advice is: use the indexed (table) approach when possible and investigate the direct one when speed might be a real issue. For that reason LuaTEX also provide the get* and set* functions in the top level node namespace. There is a limited set of getters. When implementing this direct approach the regular index by key variant was also optimized, so direct access only makes sense when nodes are accessed millions of times (which happens in some font processing for instance).

We're talking mostly of getters because setters are less important. Documents have not that many content related nodes and setting many thousands of properties is hardly a burden contrary to millions of consultations.

Normally you will access nodes like this:

```
local next = current.next
if next then
    -- do something
end
```

Here next is not a real field, but a virtual one. Accessing it results in a metatable method being



called. In practice it boils down to looking up the node type and based on the node type checking for the field name. In a worst case you have a node type that sits at the end of the lookup list and a field that is last in the lookup chain. However, in successive versions of $LuaT_EX$ these lookups have been optimized and the most frequently accessed nodes and fields have a higher priority.

Because in practice the next accessor results in a function call, there is some overhead involved. The next code does the same and performs a tiny bit faster (but not that much because it is still a function call but one that knows what to look up).

```
local next = node.next(current)
if next then
    -- do something
end
```

In the direct namespace there are more helpers and most of them are accompanied by setters. The getters and setters are clever enough to see what node is meant. We don't deal with whatsit nodes: their fields are always accessed by name. It doesn't make sense to add getters for all fields, we just identifier the most likely candidates. In complex documents, many node and fields types never get seen, or seen only a few times, but for instance glyphs are candidates for such optimization. The node.direct interface has some more helpers.⁵

The setdisc helper takes three (optional) arguments plus an optional fourth indicating the subtype. Its getdisc takes an optional boolean; when its value is true the tail nodes will also be returned. The setfont helper takes an optional second argument, it being the character. The directmode setter setlink takes a list of nodes and will link them, thereby ignoring nil entries. The first valid node is returned (beware: for good reason it assumes single nodes). For rarely used fields no helpers are provided and there are a few that probably are used seldom too but were added for consistency. You can of course always define additional accessors using getfield and setfield with little overhead. When the second argument of setattributelist is true the current attribute list is assumed.

The reverse function reverses a given list. The exchange function swaps two nodes; it takes upto three arguments: a head node, and one or two to be swapped nodes. When there is no third argument, it will assume that the node following node is to be used. So we have:

```
head = node.direct.reverse(head)
head = node.direct.exchange(head,first,[second])
```

In ConTEXt some of the not performance-critical userdata variants are emulated in Lua and not in the engine, so we retain downward compatibility.

| FUNCTION | NODE | DIRECTEMU | ılated |
|----------------------|------|-----------|--------|
| checkdiscretionaries | _ | + | + |
| checkdiscretionary | _ | + | + |
| copylist | + | + | |
| сору | + | + | |
| count | _ | + | + |

⁵ We can define the helpers in the node namespace with getfield which is about as efficient, so at some point we might provide that as module.



| currentattributes | + | + | | |
|------------------------|---|----|---|--|
| dimensions | _ | + | + | |
| effectiveglue | _ | + | + | |
| endofmath | _ | + | + | |
| findattributerange | _ | + | | |
| findattribute | _ | + | + | |
| findnode | _ | + | | |
| firstglyph | _ | + | + | |
| flattendiscretionaries | _ | + | + | |
| flushlist | + | + | | |
| flushnode | + | + | | |
| free | + | + | | |
| getattributes | _ | + | | |
| getattribute | + | + | | |
| getpropertiestable | + | + | | |
| getsynctexfields | _ | + | | |
| getattributelist | _ | + | | |
| getboth | _ | + | | |
| getbox | _ | + | | |
| getchar | _ | + | | |
| getdata | _ | + | | |
| getdepth | _ | + | | |
| getdirection | _ | + | | |
| getdisc | _ | + | | |
| getexpansion | _ | + | | |
| getfam | _ | + | | |
| getfield | + | + | | |
| getfont | _ | + | | |
| getglue | _ | + | + | |
| getglyphdata | _ | + | | |
| getglyphdimensions | _ | + | + | |
| getglyphscript | _ | + | | |
| getglyphstate | _ | + | | |
| getheight | _ | + | | |
| getid | _ | + | | |
| getindex | _ | + | | |
| getkerndimension | _ | + | + | |
| getkern | _ | + | | |
| getlanguage | _ | + | | |
| getleader | _ | + | | |
| getlist | _ | + | | |
| getnext | _ | + | | |
| getnormalizedline | _ | + | | |
| getnucleus | _ | + | | |
| getoffsets | _ | + | | |
| getoptions | _ | + | | |
| getoperons | - | I. | | |



| getorientation | _ | + | |
|----------------|--------|---|---|
| getparstate | _ | + | |
| getpenalty | _ | + | |
| getpost | _ | + | |
| getprev | _ | + | |
| getpre | _ | + | |
| getproperty | + | + | |
| getreplace | _ | + | |
| getscales | _ | + | |
| getscript | _ | + | |
| getshift | _ | + | |
| getstate | _ | + | |
| getsubpre | _ | + | |
| getsubtype | _ | + | |
| getsub | _ | + | |
| getsuppre | _ | + | |
| getsup | _ | + | |
| gettotal | + | + | |
| getwhd | _ | + | |
| getwidth | _ | + | |
| getxscale | _ | + | |
| getxyscale | _ | + | |
| getyscale | _ | + | |
| hasattribute | + | + | |
| hasdimensions | · _ | + | |
| hasfield | + | + | |
| hasglyphoption | т | | |
| | _ | + | + |
| hasglyph | _ | + | + |
| hpack | _ | + | + |
| hyphenating | _ | + | + |
| ignoremathskip | | + | |
| insertafter | + | + | |
| insertbefore | + | + | |
| ischar | _ | + | |
| isdirect | _ | + | |
| isglyph | _ | + | |
| isnextchar | _ | + | |
| isnextglyph | _ | + | |
| isnode | + | + | |
| isprevchar | _ | + | |
| isprevglyph | _ | + | |
| isvalid | _ | + | |
| iszeroglue | _ | + | + |
| kerning | _ | + | + |
| lastnode | _ | + | + |
| length | _ | + | + |
| | | | |

| ligaturing | _ | + | |
|---------------------|---|---|--|
| makeextensible | _ | + | |
| migrate | _ | + | |
| mlisttohlist | _ | + | |
| naturalwidth | _ | + | |
| new | + | + | |
| protectglyphs | _ | + | |
| protectglyph | _ | + | |
| protrusionskippable | _ | + | |
| rangedimensions | _ | + | |
| remove | + | + | |
| setattributes | _ | + | |
| setattribute | + | + | |
| setsynctexfields | _ | + | |
| setattributelist | _ | + | |
| setboth | _ | + | |
| setbox | _ | + | |
| setchar | _ | + | |
| setdata | _ | + | |
| setdepth | _ | + | |
| setdirection | _ | + | |
| setdisc | _ | + | |
| setexpansion | _ | + | |
| setfam | _ | + | |
| setfield | + | + | |
| setfont | _ | + | |
| setglue | + | + | |
| setglyphdata | _ | + | |
| setglyphscript | _ | + | |
| setglyphstate | _ | + | |
| setheight | _ | + | |
| setindex | _ | + | |
| setkern | _ | + | |
| setlanguage | _ | + | |
| setleader | _ | + | |
| setlink | _ | + | |
| setlist | _ | + | |
| setnext | _ | + | |
| setnucleus | _ | + | |
| setoffsets | _ | + | |
| setoptions | _ | + | |
| setorientation | _ | + | |
| setpenalty | _ | + | |
| setpost | _ | + | |
| setprev | _ | + | |
| setpre | _ | + | |
| p | | | |

++

+

+



| setproperty | + | + | |
|------------------|---|---|---|
| setreplace | _ | + | |
| setscales | _ | + | |
| setscript | _ | + | |
| setshift | _ | + | |
| setsplit | _ | + | |
| setstate | _ | + | |
| setsubpre | _ | + | |
| setsubtype | _ | + | |
| setsub | _ | + | |
| setsuppre | _ | + | |
| setsup | _ | + | |
| setwhd | _ | + | |
| setwidth | _ | + | |
| slide | _ | + | + |
| startofpar | _ | + | |
| subtype | _ | _ | |
| tail | + | + | |
| todirect | _ | + | |
| tonode | _ | + | |
| tostring | + | _ | |
| total | _ | + | |
| tovaliddirect | _ | + | |
| traverse_char | + | + | |
| traverse content | + | + | |
| traverse_glyph | + | + | |
| traverse id | + | + | |
| traverse list | + | + | |
| traverse | + | + | |
| type | + | _ | |
| unprotectglyphs | _ | + | + |
| unprotectglyph | _ | + | + |
| unsetattributes | _ | + | |
| unsetattribute | + | + | |
| usedlist | _ | + | + |
| usesfont | _ | + | + |
| verticalbreak | _ | + | |
| vpack | _ | + | + |
| write | + | + | • |
| | - | | |

The node.next and node.prev functions will stay but for consistency there are variants called getnext and getprev. We had to use get because node.id and node.subtype are already taken for providing meta information about nodes. Note: The getters do only basic checking for valid keys. You should just stick to the keys mentioned in the sections that describe node properties.

Some of the getters and setters handle multiple node types, given that the field is relevant. In that case, some field names are considered similar (like kern and width, or data and value). In



retrospect we could have normalized field names better but we decided to stick to the original (internal) names as much as possible. After all, at the Lua end one can easily create synonyms.

Some nodes have indirect references. For instance a math character refers to a family instead of a font. In that case we provide a virtual font field as accessor. So, getfont and .font can be used on them. The same is true for the width, height and depth of glue nodes. These actually access the spec node properties, and here we can set as well as get the values.

In some places LuaT_EX can do a bit of extra checking for valid node lists and you can enable that with:

```
node.fix node lists(<boolean> b)
```

You can set and query the $SyncT_EX$ fields, a file number aka tag and a line number, for a glue, kern, hlist, vlist, rule and math nodes as well as glyph nodes (although this last one is not used in native $SyncT_EX$).

```
node.setsynctexfields(<integer> f, <integer> l)
<integer> f, <integer> l =
    node.getsynctexfields(<node> n)
```

Of course you need to know what you're doing as no checking on sane values takes place. Also, the synctex interpreter used in editors is rather peculiar and has some assumptions (heuristics).

9.5 Normalization

As an experiment the lines resulting from paragraph construction can be normalized. There are several modes, that can be set and queried with:

The modes accumulate, so mode 4 includes 1 upto 3:

| VALUE | EXPLANATION |
|-------|--------------------------------------|
| 1 | left and right skips and directions |
| 2 | indentation and parfill skip |
| 3 | hanging indentation and par shapes |
| 4 | idem but before left and right skips |
| 5 | inject compensation for overflow |

This is experimental code and might take a while to become frozen.



9.6 Properties

Attributes are a convenient way to relate extra information to a node. You can assign them at the TEX end as well as at the Lua end and consult them at the Lua end. One big advantage is that they obey grouping. They are linked lists and normally checking for them is pretty efficient, even if you use a lot of them. A macro package has to provide some way to manage these attributes at the TEX end because otherwise clashes in their usage can occur.

Each node also can have a properties table and you can assign values to this table using the setproperty function and get properties using the getproperty function. Managing properties is way more demanding than managing attributes.

Take the following example:

```
\directlua {
    local n = node.new("glyph")
    node.setproperty(n,"foo")
    print(node.getproperty(n))
    node.setproperty(n,"bar")
    print(node.getproperty(n))
    node.free(n)
}
```

This will print foo and bar which in itself is not that useful when multiple mechanisms want to use this feature. A variant is:

```
\directlua {
    local n = node.new("glyph")

    node.setproperty(n,{ one = "foo", two = "bar" })
    print(node.getproperty(n).one)
    print(node.getproperty(n).two)

    node.free(n)
}
```

This time we store two properties with the node. It really makes sense to have a table as property because that way we can store more. But in order for that to work well you need to do it this way:

```
\directlua {
   local n = node.new("glyph")
   local t = node.getproperty(n)
   if not t then
```

```
t = { }
    node.setproperty(n,t)
end
t.one = "foo"
t.two = "bar"

print(node.getproperty(n).one)
print(node.getproperty(n).two)

node.free(n)
}
```

Here our own properties will not overwrite other users properties unless of course they use the same keys. So, eventually you will end up with something:

```
\directlua {
    local n = node.new("glyph")

    local t = node.getproperty(n)

    if not t then
        t = { }
        node.setproperty(n,t)
    end
    t.myself = { one = "foo", two = "bar" }

    print(node.getproperty(n).myself.one)
    print(node.getproperty(n).myself.two)

    node.free(n)
}
```

This assumes that only you use myself as subtable. The possibilities are endless but care is needed. For instance, the generic font handler that ships with ConTEXt uses the injections subtable and you should not mess with that one!

There are a few helper functions that you normally should not touch as user: <code>getpropertiestable</code> and will give the table that stores properties (using direct entries) and you can best not mess too much with that one either because <code>LuaTEX</code> itself will make sure that entries related to nodes will get wiped when nodes get freed, so that the <code>Lua</code> garbage collector can do its job. In fact, the main reason why we have this mechanism is that it saves the user (or macro package) some work. One can easily write a property mechanism in <code>Lua</code> where after a shipout properties gets cleaned up but it's not entirely trivial to make sure that with each freed node also its properties get freed, due to the fact that there can be nodes left over for a next page. And having a callback bound to the node deallocator would add way to much overhead.

When we copy a node list that has a table as property, there are several possibilities: we do the same as a new node, we copy the entry to the table in properties (a reference), we do a deep copy



of a table in the properties, we create a new table and give it the original one as a metatable. After some experiments (that also included timing) with these scenarios we decided that a deep copy made no sense, nor did nilling. In the end both the shallow copy and the metatable variant were both ok, although the second one is slower. The most important aspect to keep in mind is that references to other nodes in properties no longer can be valid for that copy. We could use two tables (one unique and one shared) or metatables but that only complicates matters.

When defining a new node, we could already allocate a table but it is rather easy to do that at the lua end e.g. using a metatable __index method. That way it is under macro package control. When deleting a node, we could keep the slot (e.g. setting it to false) but it could make memory consumption raise unneeded when we have temporary large node lists and after that only small lists. Both are not done.

So in the end this is what happens now: when a node is copied, and it has a table as property, the new node will share that table. If the second argument of set_properties_mode is true then a metatable approach is chosen: the copy gets its own table with the original table as metatable. If you use the generic font loader the mode is enabled that way.

A few more experiments were done. For instance: copy attributes to the properties so that we have fast access at the Lua end. In the end the overhead is not compensated by speed and convenience, in fact, attributes are not that slow when it comes to accessing them. So this was rejected.

Another experiment concerned a bitset in the node but again the gain compared to attributes was neglectable and given the small amount of available bits it also demands a pretty strong agreement over what bit represents what, and this is unlikely to succeed in the $T_{E\!X}$ community. It doesn't pay off.

Just in case one wonders why properties make sense: it is not so much speed that we gain, but more convenience: storing all kinds of (temporary) data in attributes is no fun and this mechanism makes sure that properties are cleaned up when a node is freed. Also, the advantage of a more or less global properties table is that we stay at the Lua end. An alternative is to store a reference in the node itself but that is complicated by the fact that the register has some limitations (no numeric keys) and we also don't want to mess with it too much.



10 Lua callbacks

10.1 Registering callbacks

The callbacks are a moving target. Don't bother me with questions about them.

This library has functions that register, find and list callbacks. Callbacks are Lua functions that are called in well defined places. There are two kinds of callbacks: those that mix with existing functionality, and those that (when enabled) replace functionality. In mosty cases the second category is expected to behave similar to the built in functionality because in a next step specific data is expected. For instance, you can replace the hyphenation routine. The function gets a list that can be hyphenated (or not). The final list should be valid and is (normally) used for constructing a paragraph. Another function can replace the ligature builder and/or kerner. Doing something else is possible but in the end might not give the user the expected outcome.

The first thing you need to do is registering a callback:

```
id = callback.register(<string> callback_name, <function> func)
id = callback.register(<string> callback_name, nil)
id = callback.register(<string> callback_name, false)
```

Here the callback_name is a predefined callback name, see below. The function returns the internal id of the callback or nil, if the callback could not be registered.

LuaT_EX internalizes the callback function in such a way that it does not matter if you redefine a function accidentally.

Callback assignments are always global. You can use the special value nil instead of a function for clearing the callback.

For some minor speed gain, you can assign the boolean false to the non-file related callbacks, doing so will prevent LuaT_EX from executing whatever it would execute by default (when no callback function is registered at all). Be warned: this may cause all sorts of grief unless you know *exactly* what you are doing!

```
 info = callback.list()
```

The keys in the table are the known callback names, the value is a boolean where true means that the callback is currently set (active).

```
<function> f = callback.find(callback name)
```

If the callback is not set, find returns nil. The known function can be used to check if a callback is supported.

```
if callback.known("foo") then ... end
```



10.2 File related callbacks

10.2.1 find format file and find log file

These callbacks are called as:

```
<string> actualname =
  function (<string> askedname)
```

The askedname is a format file for reading (the format file for writing is always opened in the current directory) or a log file for writing.

10.2.2 open_data_file

This callback function gets a filename passed:

```
 env = function (<string> filename)
```

The return value is either the boolean value false or a table with two functions. A mandate reader function fill be called once for each new line to be read, the optional close function will be called once LuaT_EX is done with the file.

LuaTEX never looks at the rest of the table, so you can use it to store your private per-file data. Both the callback functions will receive the table as their only argument.

10.3 Data processing callbacks

10.3.1 process jobname

This callback allows you to change the jobname given by \j obname in T_EX and tex.jobname in Lua. It does not affect the internal job name or the name of the output or log files.

```
function(<string> jobname)
    return <string> adjusted_jobname
end
```

The only argument is the actual job name; you should not use tex.jobname inside this function or infinite recursion may occur. If you return nil, LuaTEX will pretend your callback never happened. This callback does not replace any internal code.



10.4 Node list processing callbacks

The description of nodes and node lists is in chapter 9.

10.4.1 contribute_filter

This callback is called when LuaTEX adds contents to list:

function(<string> extrainfo)
end

The string reports the group code. From this you can deduce from what list you can give a treat.

| VALUE | EXPLANATION |
|------------|--|
| pre_box | interline material is being added |
| pre_adjust | \vadjust material is being added |
| box | a typeset box is being added (always called) |
| adjust | \vadjust material is being added |

10.4.2 buildpage_filter

This callback is called whenever $LuaT_EX$ is ready to move stuff to the main vertical list. You can use this callback to do specialized manipulation of the page building stage like imposition or column balancing.

function(<string> extrainfo)
end

The string extrainfo gives some additional information about what T_EX 's state is with respect to the 'current page'. The possible values for the buildpage filter callback are:

| VALUE | EXPLANATION |
|----------------|--|
| alignment | a (partial) alignment is being added |
| after_output | an output routine has just finished |
| new_graf | the beginning of a new paragraph |
| vmode_par | \par was found in vertical mode |
| hmode_par | \par was found in horizontal mode |
| insert | an insert is added |
| penalty | a penalty (in vertical mode) |
| before_display | immediately before a display starts |
| after_display | a display is finished |
| end | $LuaT_{E}X$ is terminating (it's all over) |

10.4.3 build_page_insert

This callback is called when the pagebuilder adds an insert. There is not much control over this

mechanism but this callback permits some last minute manipulations of the spacing before an insert, something that might be handy when for instance multiple inserts (types) are appended in a row.

```
function(<number> n, <number> i)
    return <number> register
end
```

with

| VALUE | EXPLANATION |
|-------|-------------------------|
| n | the insert class |
| i | the order of the insert |

The return value is a number indicating the skip register to use for the prepended spacing. This permits for instance a different top space (when i equals one) and intermediate space (when i is larger than one). Of course you can mess with the insert box but you need to make sure that $LuaT_EX$ is happy afterwards.

10.4.4 pre linebreak filter

This callback is called just before Lua T_EX starts converting a list of nodes into a stack of \hboxes, after the addition of \parfillskip.

```
function(<node> head, <string> groupcode)
    return <node> newhead
end
```

The string called groupcode identifies the nodelist's context within TEX's processing. The range of possibilities is given in the table below, but not all of those can actually appear in pre_line-break_filter, some are for the hpack_filter and vpack_filter callbacks that will be explained in the next two paragraphs.

| VALUE | EXPLANATION |
|-----------------|---------------------------------|
| <empty></empty> | main vertical list |
| hbox | \hbox in horizontal mode |
| adjusted_hbox | \hbox in vertical mode |
| vbox | \vbox |
| vtop | \vtop |
| align | \halign or \valign |
| disc | discretionaries |
| insert | packaging an insert |
| vcenter | \vcenter |
| local_box | \localleftbox or \localrightbox |
| split_off | top of a \vsplit |
| split_keep | remainder of a \vsplit |

```
align_set alignment cell fin row alignment row
```

As for all the callbacks that deal with nodes, the return value can be one of three things:

- boolean true signals successful processing
- <node> signals that the 'head' node should be replaced by the returned node
- boolean false signals that the 'head' node list should be ignored and flushed from memory

This callback does not replace any internal code.

10.4.5 linebreak_filter

This callback replaces LuaT_EX's line breaking algorithm.

```
function(<node> head, <boolean> is_display)
    return <node> newhead
end
```

The returned node is the head of the list that will be added to the main vertical list, the boolean argument is true if this paragraph is interrupted by a following math display.

If you return something that is not a <node>, LuaTEX will apply the internal linebreak algorithm on the list that starts at <head>. Otherwise, the <node> you return is supposed to be the head of a list of nodes that are all allowed in vertical mode, and at least one of those has to represent an \hbox. Failure to do so will result in a fatal error.

Setting this callback to false is possible, but dangerous, because it is possible you will end up in an unfixable 'deadcycles loop'.

10.4.6 append_to_vlist_filter

This callback is called whenever $\text{LuaT}_{E\!X}$ adds a box to a vertical list (the mirrored argument is obsolete):

```
function(<node> box, <string> locationcode, <number> prevdepth)
  return list [, prevdepth [, checkdepth ] ]
end
```

It is ok to return nothing or nil in which case you also need to flush the box or deal with it yourself. The prevdepth is also optional. Locations are box, alignment, equation, equation_number and post_linebreak. When the third argument returned is true the normal prevdepth correction will be applied, based on the first node.

10.4.7 post linebreak filter

This callback is called just after LuaT_FX has converted a list of nodes into a stack of \hboxes.



```
function(<node> head, <string> groupcode)
    return <node> newhead
end
```

This callback does not replace any internal code.

10.4.8 glyph_run

When set this callback is triggered when T_EX normally handles the ligaturing and kerning. In $LuaT_EX$ you use the hpack_filter and per_linebreak_filter callbacks for that (where each passes different arguments). This callback doesn't get triggered when there are no glyphs (in $LuaT_EX$ this optimization is controlled by a a variable).

```
function(<node> head, <string> groupcode, <number> direction])
    return <node> newhead
end
```

The traditional T_EX font processing is bypassed so you need to take care of that with the helpers. (For the moment we keep the ligaturing and kerning callbacks but they are kind of obsolete.)

10.4.9 hpack_filter

This callback is called when TEX is ready to start boxing some horizontal mode material. Math items and line boxes are ignored at the moment.

The packtype is either additional or exactly. If additional, then the size is a \hbox spread ... argument. If exactly, then the size is a \hbox to In both cases, the number is in scaled points.

This callback does not replace any internal code.

10.4.10 vpack_filter

This callback is called when $T_{E}X$ is ready to start boxing some vertical mode material. Math displays are ignored at the moment.

This function is very similar to the hpack_filter. Besides the fact that it is called at different moments, there is an extra variable that matches T_{EX} 's \maxdepth setting.



This callback does not replace any internal code.

10.4.11 hpack_quality

This callback can be used to intercept the overfull messages that can result from packing a horizontal list (as happens in the par builder). The function takes a few arguments:

The incident is one of overfull, underfull, loose or tight. The detail is either the amount of overflow in case of overfull, or the badness otherwise. The head is the list that is constructed (when protrusion or expansion is enabled, this is an intermediate list). Optionally you can return a node, for instance an overfull rule indicator. That node will be appended to the list (just like TEX's own rule would).

10.4.12 vpack_quality

This callback can be used to intercept the overfull messages that can result from packing a vertical list (as happens in the page builder). The function takes a few arguments:

The incident is one of overfull, underfull, loose or tight. The detail is either the amount of overflow in case of overfull, or the badness otherwise. The head is the list that is constructed.

10.4.13 process_rule

This is an experimental callback. It can be used with rules of subtype 4 (user). The callback gets three arguments: the node, the width and the height. The callback can use pdf.print to write code to the pdf file but beware of not messing up the final result. No checking is done.

10.4.14 pre output filter

This callback is called when T_EX is ready to start boxing the box 255 for \output.

This callback does not replace any internal code.

10.4.15 hyphenate

```
function(<node> head, <node> tail)
end
```

No return values. This callback has to insert discretionary nodes in the node list it receives.

Setting this callback to false will prevent the internal discretionary insertion pass.

10.4.16 ligaturing

```
function(<node> head, <node> tail)
end
```

No return values. This callback has to apply ligaturing to the node list it receives.

You don't have to worry about return values because the head node that is passed on to the callback is guaranteed not to be a glyph_node (if need be, a temporary node will be prepended), and therefore it cannot be affected by the mutations that take place. After the callback, the internal value of the 'tail of the list' will be recalculated.

The next of head is guaranteed to be non-nil.

The next of tail is guaranteed to be nil, and therefore the second callback argument can often be ignored. It is provided for orthogonality, and because it can sometimes be handy when special processing has to take place.

Setting this callback to false will prevent the internal ligature creation pass.

You must not ruin the node list. For instance, the head normally is a local par node, and the tail a glue. Messing too much can push LuaT_FX into panic mode.

10.4.17 kerning

```
function(<node> head, <node> tail)
end
```

No return values. This callback has to apply kerning between the nodes in the node list it receives. See ligaturing for calling conventions.

Setting this callback to false will prevent the internal kern insertion pass.

You must not ruin the node list. For instance, the head normally is a local par node, and the tail a glue. Messing too much can push LuaT_FX into panic mode.

10.4.18 insert par

Each paragraph starts with a local par node that keeps track of for instance the direction. You can hook a callback into the creator:

function(<node> par, <string> location)



end

There is no return value and you should make sure that the node stays valid as otherwise T_{EX} can get confused.

10.4.19 mlist_to_hlist

This callback replaces LuaT_EX's math list to node list conversion algorithm.

```
function(<node> head, <string> display_type, <boolean> need_penalties)
    return <node> newhead
end
```

The returned node is the head of the list that will be added to the vertical or horizontal list, the string argument is either 'text' or 'display' depending on the current math mode, the boolean argument is true if penalties have to be inserted in this list, false otherwise.

Setting this callback to false is bad, it will almost certainly result in an endless loop.

10.5 Information reporting callbacks

10.5.1 pre dump

```
function()
end
```

This function is called just before dumping to a format file starts. It does not replace any code and there are neither arguments nor return values.

10.5.2 start run

```
function()
end
```

This callback replaces the code that prints $LuaT_EX$'s banner. Note that for successful use, this callback has to be set in the Lua initialization script, otherwise it will be seen only after the run has already started.

10.5.3 stop_run

```
function()
end
```

This callback replaces the code that prints LuaT_EX's statistics and 'output written to' messages. The engine can still do housekeeping and therefore you should not rely on this hook for postprocessing the pdf or log file.



10.5.4 intercept_tex_error, intercept_lua_error

```
function()
end
```

This callback is run from inside the T_EX error function, and the idea is to allow you to do some extra reporting on top of what T_EX already does (none of the normal actions are removed). You may find some of the values in the status table useful. The T_EX related callback gets two arguments: the current processing mode and a boolean indicating if there was a runaway.

10.5.5 show_error_message and show_warning_message

```
function()
end
```

These callback replaces the code that prints the error message. The usual interaction after the message is not affected.

10.5.6 start_file

function(category, filename)
end

This callback replaces the code that $LuaT_{E}X$ prints when a file is opened like (filename for regular files. The category is a number:

VALUE MEANING 1 a normal data file, like a TEX source 2 a font map coupling font names to resources 3 an image file (png, pdf, etc) 4 an embedded font subset 5 a fully embedded font

10.5.7 stop file

```
function(category)
end
```

This callback replaces the code that $LuaT_{E\!X}$ prints when a file is closed like the) for regular files.

10.5.8 wrapup_run

This callback is called after the pdf and log files are closed. Use it at your own risk.



10.6 Font-related callbacks

10.6.1 define_font

```
function(<string> name, <number> size)
    return <number> id
end
```

The string name is the filename part of the font specification, as given by the user.

The number size is a bit special:

- If it is positive, it specifies an 'at size' in scaled points.
- ▶ If it is negative, its absolute value represents a 'scaled' setting relative to the design size of the font.

The font can be defined with font.define which returns a font identifier that can be returned in the callback. So, contrary to LuaT_FX, in LuaMetaT_FX we only accept a number.

The internal structure of the font table that is passed to font.define is explained in chapter 6. That table is saved internally, so you can put extra fields in the table for your later Lua code to use. In alternative, retval can be a previously defined fontid. This is useful if a previous definition can be reused instead of creating a whole new font structure.

Setting this callback to false is pointless as it will prevent font loading completely but will nevertheless generate errors.

10.6.2 show_whatsit

Because we only have a generic whatsit it is up to the macro package to provide details when tracing them.

The indentation tells how many periods are to be typeset if you want to be compatible with the rest of tracing. The tracinglevels indicates if the current level and |/or input level are shown cf. \tracinglevels. Of course one is free to show whatever in whatever way suits the whatsit best.



11 The T_FX related libraries

11.1 The lua library

11.1.1 Version information

This version of the used Lua interpreter (currently Lua 5.4) can be queried with:

```
<string> v = lua.getversion()
```

The name of used startup file, if at all, is returned by:

```
<string> s = lua.getstartupfile()
```

For this document the reported value is:

c:/data/develop/tex-context/tex/texmf-cache/luatex-cache/context/764bd4e1ce0f004ab3cec90018f8b80a/formats/luametatex/cont-en.lui

11.1.2 Table allocators

Sometimes performance (and memory usage) can benefit a little from it preallocating a table with newtable:

```
<table> t = lua.newtable(100,5000)
```

This preallocates 100 hash entries and 5000 index entries. The newindex function create an indexed table with preset values:

```
 t = lua.newindex(2500,true)
```

11.1.3 Bytecode registers

Lua registers can be used to store Lua code chunks. The accepted values for assignments are functions and nil. Likewise, the retrieved value is either a function or nil.

```
lua.bytecode[<number> n] = <function> f
<function> f = lua.bytecode[<number> n] % -- f()
```

The contents of the lua.bytecode array is stored inside the format file as actual Lua bytecode, so it can also be used to preload Lua code. The function must not contain any upvalues. The associated function calls are:

```
lua.setbytecode(<number> n, <function> f)
<function> f = lua.getbytecode(<number> n)
```



Note: Since a Lua file loaded using loadfile(filename) is essentially an anonymous function, a complete file can be stored in a bytecode register like this:

```
lua.setbytecode(n,loadfile(filename))
```

Now all definitions (functions, variables) contained in the file can be created by executing this bytecode register:

```
lua.callbytecode(n)
```

Note that the path of the file is stored in the Lua bytecode to be used in stack backtraces and therefore dumped into the format file if the above code is used in $iniT_EX$. If it contains private information, i.e. the user name, this information is then contained in the format file as well. This should be kept in mind when preloading files into a bytecode register in $iniT_EX$.

11.1.4 Introspection

The getstacktop function return a number indicating how full the Lua stack is. This function only makes sense as breakpoint when checking some mechanism going haywire.

There are four time related helpers. The getruntime function returns the time passed since startup. The getcurrenttime does what its name says. Just play with them to see how it pays off. The getpreciseticks returns a number that can be used later, after a similar call, to get a difference. The getpreciseseconds function gets such a tick (delta) as argument and returns the number of seconds. Ticks can differ per operating system, but one always creates a reference first and then deltas to this reference.

11.2 The status library

This contains a number of run-time configuration items that you may find useful in message reporting, as well as an iterator function that gets all of the names and values as a table.

```
 info = status.list()
```

The keys in the table are the known items, the value is the current value. There are toplevel items and items that are tables with subentries. The current list is:

TOPLEVEL STATISTICS

banner This is LuaMetaTeX, Version 2.09.14

copyright Taco Hoekwater, Hans Hagen & Wolfgang Schuster

development id 20210611

filename luametatex-tex.tex

format id 580

logfilename luametatex.log
luatex engine luametatex

luatex_revision 14
luatex_verbose 2.09.14
luatex_version 209



permit_loadlib false
run_state 1
used_compiler gcc

| BUFFERSTATE.* | k |
|---------------|---|
|---------------|---|

| all | 1000000 |
|-----|-----------|
| ini | -1 |
| max | 100000000 |
| mem | 1000000 |
| min | 1000000 |
| ptr | Θ |
| set | 10000000 |
| stp | 1000000 |
| top | 810 |

CALLBACKSTATE.*

| bytecode | 594 |
|----------|--------|
| count | 195981 |
| direct | 93 |
| file | 13779 |
| function | 53147 |
| local | 0 |
| message | 0 |
| saved | 124832 |
| value | 3536 |

ENGINESTATE.*

banner This is LuaMetaTeX, Version 2.09.14

copyright Taco Hoekwater, Hans Hagen & Wolfgang Schuster

development_id 20210611

format id 580

logfilename luametatex.log
luatex_engine luametatex

luatex_revision 14

luatex_verbose 2.09.14
luatex_version 209
permit_loadlib false
run_state 1

tex_hash_size 131072 used_compiler gcc

ERRORLINESTATE.*

max 255 min 132

| set | 250 |
|-----|-----|
| top | 0 |

| ERRORSTATE. | |
|-------------|---|
| | * |
| | |

error unset errorcontext unset luaerror unset

EXPANDSTATE.*

max 1000000 min 10000 set 10000 top 10

EXTRASTATE.*

all 0 ini -1 -1 max 0 mem -1 min ptr 0 - 1 set stp - 1 top 0

FILESTATE.*

all 16000 ini - 1 2000 max 500 mem 500 min 6 ptr 2000 set 250 stp top 12

FONTSTATE.*

all 8595768
ini -1
max 100000
mem 8595768
min 250
ptr 27
set 100000



| stp | 250 |
|-----|-----|
| top | 250 |

| HALF | ERROR | LINEST | ATE.* |
|------|-------|--------|-------|
| | | | |

| max | 255 |
|-----|-----|
| min | 80 |
| set | 234 |
| top | Θ |

HASHSTATE.*

| all | 2400000 |
|-----|---------|
| ini | 0 |
| max | 2097152 |
| mem | 150000 |
| min | 150000 |
| ptr | 11552 |
| set | 250000 |
| stp | 100000 |
| top | 740032 |

INPUTSTATE.*

| all | 320000 |
|-----|--------|
| ini | -1 |
| max | 100000 |
| mem | 10000 |
| min | 10000 |
| ptr | 7 |
| set | 100000 |
| stp | 10000 |
| top | 48 |

INSERTSTATE.*

| 5760 |
|------|
| -1 |
| 500 |
| 240 |
| 10 |
| 7 |
| 250 |
| 25 |
| 10 |
| |

LANGUAGESTATE.*

| all | 96 |
|-----|----|
| ini | Θ |

| max | 10000 |
|-----|-------|
| mem | 96 |
| min | 250 |
| ptr | 0 |
| set | 250 |
| stp | 250 |
| top | 250 |

| LOOKUPSTATE.* | |
|---------------|---------|
| all | - 1 |
| ini | 44320 |
| max | 2097152 |
| mem | -1 |
| min | 150000 |
| ptr | 53913 |
| set | 250000 |
| stp | 100000 |
| ton | 131074 |

| LUASTATE.* | |
|----------------|-----------|
| bytecodebytes | 15920 |
| bytecodes | 994 |
| functionsize | 32768 |
| propertiessize | 10000 |
| statebytes | 143892345 |
| statebytesmax | 152001914 |

| MARKSTATE.* | |
|-------------|-------|
| all | 28800 |
| ini | -1 |
| max | 10000 |
| mem | 1200 |
| min | 50 |
| ptr | 0 |
| set | 250 |
| stp | 50 |
| top | 50 |

| NESTSTATE.* | |
|-------------|-------|
| all | 48000 |
| ini | -1 |
| max | 10000 |
| mem | 1000 |
| min | 1000 |
| ptr | Θ |
| set | 10000 |



| stp | 1000 |
|-----|------|
| top | 19 |

| NODESTATE.* | k | |
|-------------|---------|--|
| all | 9000000 | |
| ini | 0 | |
| max | 5000000 | |
| mem | 100000 | |
| min | 100000 | |
| ptr | -178659 | |
| set | 5000000 | |
| stp | 50000 | |
| top | 216974 | |

| PARAMETERSTATE. | |
|-----------------|--------|
| all | 80000 |
| ini | -1 |
| max | 100000 |
| mem | 20000 |
| min | 20000 |
| ptr | 1 |
| set | 100000 |
| stp | 10000 |
| top | 49 |

| POOLSTATE.* | | |
|-------------|----------|--|
| all | 1050295 | |
| ini | 836134 | |
| max | 10000000 | |
| mem | 1050295 | |
| min | 10000000 | |
| ptr | -1 | |
| set | 10000000 | |
| stp | 1000000 | |
| top | -1 | |

| luametatex-tex.tex | |
|--------------------|----------|
| 5 | |
| 210 | |
| 163 | |
| | 5 210 |

| SAVESTATE.* | |
|-------------|--------|
| all | 160000 |
| ini | -1 |

| max | 500000 | |
|------------|--------|--|
| mem | 10000 | |
| min | 100000 | |
| ptr | 154 | |
| ptr set | 500000 | |
| stp | 10000 | |
| top | 727 | |

| SPARSESTATE. | * | |
|--------------|---------|--|
| all | 1655512 | |
| ini | -1 | |
| max | -1 | |
| mem | 1655512 | |
| min | -1 | |
| ptr | -1 | |
| set | -1 | |
| stp | -1 | |
| top | -1 | |

| STRINGSTATE.* | | |
|---------------|---------|--|
| all | 3600000 | |
| ini | 2141486 | |
| max | 2097152 | |
| mem | 150000 | |
| min | 150000 | |
| ptr | 53927 | |
| set | 500000 | |
| stp | 100000 | |
| top | 53927 | |

| TEXSTATE.* | | |
|--------------|----------|--|
| approximate | 36960231 | |
| | | |
| TOKENSTATE.* | | |
| all | 800000 | |
| ini | 488230 | |
| max | 10000000 | |
| mem | 1000000 | |
| min | 1000000 | |
| ptr | 1229786 | |
| set | 10000000 | |
| stp | 250000 | |
| top | 678733 | |



WARNINGSTATE.*

warning unset warningtag unset

There are also getters for the subtables. The whole repertoire of functions in the status table is: getbufferstate, getcallbackstate, getconstants, geterrorlinestate, geterrorstate, getexpandstate, getextrastate, getfilestate, getfontstate, gethalferrorlinestate, gethalferrorlinestate, gethalferrorlinestate, gethalferrorlinestate, getlookupstate, getluastate, getmarkstate, getneststate, getnodestate, getparameterstate, getpoolstate, getreadstate, getsavestate, getsparsestate, getstringstate, getexstate, gettokenstate, getwarningstate, iocodes, list, resetmessages. The error and warning messages can be wiped with the resetmessages function. The states in subtables relate to memory management and are mostly there for development purposes.

The getconstants query gives back a table with all kind of internal quantities and again these are only relevant for diagnostic and development purposes. Many are good old T_EX constants that are describes in the original documentation of the source but some are definitely LuaMeta T_EX specific.

CONSTANTS.*

awful bad 1073741823 decent criterium 12 default catcode table - 1 default deadcycles 25 default eqno gap step 1000 default hangafter 1 default output box 255 default pre display gap 2000 default rule 26214 default space factor 1000 default tolerance 10000 deplorable 100000 eject penalty - 10000 ignore depth -65536000 infinite bad 10000 infinite penalty 10000 infinity 2147483647 large width excess 7230584 loose criterium 99 max bytecode index 65535 max cardinal - 1 15 max category code max char code 15 max character code 1114111 max data value 2097151 max dimen 1073741823

| max_function_reference 2097151 max_half_value 32767 max_halfword 1073741823 max_integer 2147483647 max_mark_index 9999 max_math_class_code 7 max_math_family_index 255 max_n_of_bytecodes 65536 max_n_of_catcode_tables 256 max_n_of_languages 10000 max_n_of_marks 10000 max_n_of_math_families 256 max_n_of_registers 65536 max_newline character 127 |
|---|
| max_halfword 1073741823 max_integer 2147483647 max_mark_index 9999 max_math_class_code 7 max_math_family_index 255 max_n_of_bytecodes 65536 max_n_of_catcode_tables 256 max_n_of_languages 10000 max_n_of_marks 10000 max_n_of_math_families 256 max_n_of_registers 65536 |
| max_integer 2147483647 max_mark_index 9999 max_math_class_code 7 max_math_family_index 255 max_n_of_bytecodes 65536 max_n_of_catcode_tables 256 max_n_of_languages 10000 max_n_of_marks 10000 max_n_of_math_families 256 max_n_of_registers 65536 |
| max_mark_index 9999 max_math_class_code 7 max_math_family_index 255 max_n_of_bytecodes 65536 max_n_of_catcode_tables 256 max_n_of_fonts 100000 max_n_of_languages 10000 max_n_of_marks 10000 max_n_of_math_families 256 max_n_of_registers 65536 |
| max_math_class_code 7 max_math_family_index 255 max_n_of_bytecodes 65536 max_n_of_catcode_tables 256 max_n_of_fonts 100000 max_n_of_languages 10000 max_n_of_marks 10000 max_n_of_math_families 256 max_n_of_registers 65536 |
| max_math_family_index 255 max_n_of_bytecodes 65536 max_n_of_catcode_tables 256 max_n_of_fonts 100000 max_n_of_languages 10000 max_n_of_marks 10000 max_n_of_math_families 256 max_n_of_registers 65536 |
| max_n_of_bytecodes 65536 max_n_of_catcode_tables 256 max_n_of_fonts 100000 max_n_of_languages 10000 max_n_of_marks 10000 max_n_of_math_families 256 max_n_of_registers 65536 |
| max_n_of_catcode_tables 256 max_n_of_fonts 100000 max_n_of_languages 10000 max_n_of_marks 10000 max_n_of_math_families 256 max_n_of_registers 65536 |
| max_n_of_fonts 100000 max_n_of_languages 10000 max_n_of_marks 10000 max_n_of_math_families 256 max_n_of_registers 65536 |
| max_n_of_fonts 100000 max_n_of_languages 10000 max_n_of_marks 10000 max_n_of_math_families 256 max_n_of_registers 65536 |
| max_n_of_marks10000max_n_of_math_families256max_n_of_registers65536 |
| max_n_of_math_families 256 max_n_of_registers 65536 |
| max_n_of_registers 65536 |
| - |
| may nowline character 127 |
| max_newtine_thatatter 127 |
| max quarterword 65535 |
| max register index 65535 |
| max_size_of_word 1024 |
| max_space_factor 32767 |
| min_cardinal 0 |
| min_data_value 0 |
| min_dimen -1073741823 |
| min_halfword -1073741823 |
| min_infinity -2147483647 |
| min_integer -2147483647 |
| min_quarterword 0 |
| min_space_factor 0 |
| no_catcode_table -2 |
| null 0 |
| null_flag -1073741824 |
| null_font 0 |
| one_bp 65781 |
| <pre>preset_rule_thickness 1073741824</pre> |
| small_stretchability 1663497 |
| tex_eqtb_size 590032 |
| tex_hash_prime 131041 |
| tex_hash_size 131072 |
| two 131072 |
| unity 65536 |
| unused_attribute_value -2147483647 |
| unused_script_value 0 |
| unused_state_value 0 |
| zero_glue 0 |

Most variables speak for themselves, some are more obscure. For instance the run_state variable indicates what the engine is doing:



| N | meaning | explanation |
|---|--------------|-------------------------------|
| 0 | initializing | ini mnode |
| 1 | updating | relates to \overloadmode |
| 2 | production | a regular (format driven) run |

11.3 The tex library

11.3.1 Introduction

The tex table contains a large list of virtual internal TFX parameters that are partially writable.

The designation 'virtual' means that these items are not properly defined in Lua, but are only frontends that are handled by a metatable that operates on the actual T_EX values. As a result, most of the Lua table operators (like pairs and #) do not work on such items.

At the moment, it is possible to access almost every parameter that you can use after \t is a single token or is sort of special in T_EX . This excludes parameters that need extra arguments, like \t he\scriptfont. The subset comprising simple integer and dimension registers are writable as well as readable (like \t racingcommands and \p arindent).

11.3.2 Internal parameter values, set and get

For all the parameters in this section, it is possible to access them directly using their names as index in the tex table, or by using one of the functions tex.get and tex.set.

The exact parameters and return values differ depending on the actual parameter, and so does whether tex.set has any effect. For the parameters that *can* be set, it is possible to use global as the first argument to tex.set; this makes the assignment global instead of local.

```
tex.set (["global",] <string> n, ...)
... = tex.get (<string> n)
```

Glue is kind of special because there are five values involved. The return value is a glue_spec node but when you pass false as last argument to tex.get you get the width of the glue and when you pass true you get all five values. Otherwise you get a node which is a copy of the internal value so you are responsible for its freeing at the Lua end. When you set a glue quantity you can either pass a glue spec or upto five numbers.

Beware: as with regular Lua tables you can add values to the tex table. So, the following is valid:

```
tex.foo = 123
```

When you access a TEX parameter a look up takes place. For read-only variables that means that you will get something back, but when you set them you create a new entry in the table thereby making the original invisible.

There are a few special cases that we make an exception for: prevdepth, prevgraf and space-factor. These normally are accessed via the tex.nest table:



```
tex.nest[tex.nest.ptr].prevdepth = p
tex.nest[tex.nest.ptr].spacefactor = s
```

However, the following also works:

```
tex.prevdepth = p
tex.spacefactor = s
```

Keep in mind that when you mess with node lists directly at the Lua end you might need to update the top of the nesting stack's prevdepth explicitly as there is no way LuaTEX can guess your intentions. By using the accessor in the tex tables, you get and set the values at the top of the nesting stack.

11.3.2.1 Integer parameters

The integer parameters accept and return Lua integers. In some cases the values are checked, trigger other settings or result in some immediate change of behaviour: adjdemerits, adjustspacing, adjustspacingshrink, adjustspacingstep, adjustspacingstretch, automatichyphenpenalty, automigrationmode, binoppenalty, brokenpenalty, catcodetable, clubpenalty, day, defaulthyphenchar, defaultskewchar, delimiterfactor, displaywidowpenalty, doublehyphendemerits, endlinechar, errorcontextlines, escapechar, exceptionpenalty, exhyphenchar, exhyphenpenalty, explicitlyphenpenalty, fam, finalhyphendemerits, firstvalidlanguage, floatingpenalty, globaldefs, glyphdatafield, glyphoptions, glyphscale, glyphscriptfield, glyphscriptscale, glyphscriptscriptscale, glyphstatefield, glyphtextscale, glyphyscale, hangafter, hbadness, holdinginserts, hyphenationmode, hyphenpenalty, interlinepenalty, language, lastlinefit, lefthyphenmin, linedirection, linepenalty, localbrokenpenalty, localinterlinepenalty, looseness, luacopyinputnodes, mathdelimitersmode, mathdirection, mathdisplayskipmode, matheqnogapstep, mathflattenmode, mathitalicsmode, mathnolimitsmode, mathpenaltiesmode, mathrulesfam, mathrulesmode, mathrulethicknessmode, mathscriptboxmode, mathscriptcharmode, mathscriptsmode, mathsurroundmode, maxdeadcycles, month, newlinechar, normalizelinemode, nospaces, outputbox, outputpenalty, overloadmode, pardirection, pausing, postdisplaypenalty, prebinoppenalty, predisplaydirection, predisplaygapfactor, predisplaypenalty, prerelpenalty, pretolerance, protrudechars, relpenalty, righthyphenmin, savinghyphcodes, savingvdiscards, setfontid, setlanguage, showboxbreadth, showboxdepth, shownodedetails, supmarkmode, textdirection, time, tolerance, tracingalignments, tracingassigns, tracingcommands, tracingfonts, tracinggroups, tracinghyphenation, tracingifs, tracinglevels, tracinglostchars, tracingmacros, tracingmath, tracingnesting, tracingonline, tracingoutput, tracingpages, tracingparagraphs, tracingrestores, tracingstats, uchyph, vbadness, widowpenalty, year.

Some integer parameters are read only, because they are actually referring not to some internal integer register but to an engine property: deadcycles, insertpenalties, parshape, interlinepenalties, clubpenalties, widowpenalties, displaywidowpenalties, prevgraf and spacefactor.

11.3.2.2 Dimension parameters

The dimension parameters accept Lua numbers (signifying scaled points) or strings (with in-



cluded dimension). The result is always a number in scaled points. These are read-write: box-maxdepth, delimitershortfall, displayindent, displaywidth, emergencystretch, glyphx-offset, glyphyoffset, hangindent, hfuzz, hsize, lineskiplimit, mathsurround, maxdepth, nulldelimiterspace, overfullrule, parindent, predisplaysize, pxdimen, scriptspace, splitmaxdepth, vfuzz, vsize.

These are read-only: pagedepth, pagefillstretch, pagefillstretch, pagefilstretch, pagefilstretch, pagesprink, pagestretch and pagetotal.

11.3.2.3 Direction parameters

The direction states can be queried with: gettextdir, getlinedir, getmathdir and getpardir. You can set them with settextdir, setlinedir, setmathdir and setpardir, commands that accept a number. You can also set these parameters as table key/values: textdirection, linedirection, mathdirection and pardirection, so the next code sets the text direction to r21:

tex.textdirection = 1

11.3.2.4 Glue parameters

The internal glue parameters accept and return a userdata object that represents a glue_spec node: abovedisplayshortskip, abovedisplayskip, baselineskip, belowdisplayshortskip, belowdisplayskip, lineskip, mathsurroundskip, parfillleftskip, parfillskip, parskip, rightskip, spaceskip, splittopskip, tabskip, topskip, xspaceskip.

11.3.2.5 Muglue parameters

All muglue parameters are to be used read-only and return a Lua string medmuskip, thickmuskip, thinmuskip.

11.3.2.6 Tokenlist parameters

The tokenlist parameters accept and return Lua strings. Lua strings are converted to and from token lists using \the \toks style expansion: all category codes are either space (10) or other (12). It follows that assigning to some of these, like 'tex.output', is actually useless, but it feels bad to make exceptions in view of a coming extension that will accept full-blown token strings. Here is the lot: errhelp, everycr, everydisplay, everyeof, everyhbox, everyjob, everymath, everypar, everytab, everyvbox, output.

11.3.3 Convert commands

All 'convert' commands are read-only and return a Lua string. The supported commands at this moment are: Uchar, csstring, directlua, expanded, fontname, fontspecifiedname, formatname, jobname, luabytecode, luaescapestring, luafunction, luatexbanner, meaning, meaningfull, meaningless, number, romannumeral, string, todimension, tointeger, toscaled. You will get an error message if an operation is not (yet) permitted. Some take an string or number argument, just like at the TEX end some extra input is expected.

11.3.4 Item commands

All so called 'item' commands are read-only and return a number. The complete list of these commands is: Umathcharclass, Umathcharfam, Umathcharslot, badness, currentgrouplevel, currentgrouptype, currentifbranch, currentiflevel, currentiftype, dimexpr, fontchardp, fontcharht, fontcharic, fontcharwd, fontid, fontspecifiedsize, glueexpr, glueshrink, glueshrinkorder, gluestretch, gluestretchorder, gluetomu, inputlineno, insertprogress, lastarguments, lastchkdim, lastchknum, lastkern, lastnodesubtype, lastnodetype, lastpenalty, lastskip, leftmarginkern, luatexrevision, luatexversion, mathscale, mathstyle, muexpr, mutoglue, numericscale, numexpr, overshoot, parametercount, parshapedimen, parshapeindent, parshapelength, rightmarginkern. No all are currently supported but eventually that might be the case. Like the lists in previous sections, there are differences between LuaTEX and LuaMetaTEX, where some commands are organized differently in order to provide a consistent Lua interface.

11.3.5 Accessing registers: set*, get* and is*

 T_EX 's attributes (\attribute), counters (\count), dimensions (\dimen), skips (\skip, \muskip) and token (\toks) registers can be accessed and written to using two times five virtual sub-tables of the tex table:

tex.attribute tex.skip tex.muglue tex.count tex.glue tex.toks tex.dimen tex.muskip

It is possible to use the names of relevant \attributedef, \countdef, \dimendef, \skipdef, or \toksdef control sequences as indices to these tables:

```
tex.count.scratchcounter = 0
enormous = tex.dimen['maxdimen']
```

In this case, LuaTEX looks up the value for you on the fly. You have to use a valid \countdef (or \attributedef, or \dimendef, or \toksdef), anything else will generate an error (the intent is to eventually also allow <chardef tokens> and even macros that expand into a number).

- The count registers accept and return Lua numbers.
- ► The dimension registers accept Lua numbers (in scaled points) or strings (with an included absolute dimension; em and ex and px are forbidden). The result is always a number in scaled points.
- ► The token registers accept and return Lua strings. Lua strings are converted to and from token lists using \the \toks style expansion: all category codes are either space (10) or other (12).
- ► The skip registers accept and return glue_spec userdata node objects (see the description of the node interface elsewhere in this manual).
- The glue registers are just skip registers but instead of userdata are verbose.



Like the counts, the attribute registers accept and return Lua numbers.

As an alternative to array addressing, there are also accessor functions defined for all cases, for example, here is the set of possibilities for \skip registers:

```
tex.setskip (["global",] <number> n, <node> s)
tex.setskip (["global",] <string> s, <node> s)
<node> s = tex.getskip (<number> n)
<node> s = tex.getskip (<string> s)
```

We have similar setters for count, dimen, muskip, and toks. Counters and dimen are represented by numbers, skips and muskips by nodes, and toks by strings.

Again the glue variants are not using the glue-spec userdata nodes. The setglue function accepts upto five arguments: width, stretch, shrink, stretch order and shrink order. Non-numeric values set the property to zero. The getglue function reports all five properties, unless the second argument is false in which case only the width is returned.

Here is an example using a threesome:

```
local d = tex.getdimen("foo")
if tex.isdimen("oof") then
    tex.setdimen("oof",d)
end
```

There are six extra skip (glue) related helpers:

```
tex.setglue (["global"], <number> n,
    width, stretch, shrink, stretch_order, shrink_order)
tex.setglue (["global"], <string> s,
    width, stretch, shrink, stretch_order, shrink_order)
width, stretch, shrink, stretch_order, shrink_order =
    tex.getglue (<number> n)
width, stretch, shrink, stretch_order, shrink_order =
    tex.getglue (<string> s)
```

The other two are tex.setmuglue and tex.getmuglue.

There are such helpers for dimen, count, skip, muskip, box and attribute registers but the glue ones are special because they have to deal with more properties.

As with the general get and set function discussed before, for the skip registers getskip returns a node and getglue returns numbers, while setskip accepts a node and setglue expects upto 5 numbers. Again, when you pass false as second argument to getglue you only get the width returned. The same is true for the mu variants getmuskip, setmuskip, getmuskip and setmuskip.

For tokens registers we have an alternative where a catcode table is specified:

```
tex.scantoks(0,3,"$e=mc^2$")
tex.scantoks("global",0,3,"$\int\limits^1 2$")
```



In the function-based interface, it is possible to define values globally by using the string global as the first function argument.

There is a dedicated getter for marks: getmark that takes two arguments. The first argument is one of top, bottom, first, splitbottom or splitfirst, and the second argument is a marks class number. When no arguments are given the current maximum number of classes is returned.

When tex.gettoks gets an extra argument true it will return a table with userdata tokens.

11.3.6 Character code registers: [get|set]*code[s]

 T_EX 's character code tables (\lccode, \uccode, \sfcode, \catcode, \mathcode, \delcode) can be accessed and written to using six virtual subtables of the tex table

```
tex.lccode tex.sfcode tex.mathcode tex.uccode tex.catcode tex.delcode
```

The function call interfaces are roughly as above, but there are a few twists. sfcodes are the simple ones:

```
tex.setsfcode (["global",] <number> n, <number> s)
<number> s = tex.getsfcode (<number> n)
```

The function call interface for lccode and uccode additionally allows you to set the associated sibling at the same time:

```
tex.setlccode (["global"], <number> n, <number> lc)
tex.setlccode (["global"], <number> n, <number> lc, <number> uc)
<number> lc = tex.getlccode (<number> n)
tex.setuccode (["global"], <number> n, <number> uc)
tex.setuccode (["global"], <number> n, <number> uc, <number> lc)
<number> uc = tex.getuccode (<number> n)
```

The function call interface for catcode also allows you to specify a category table to use on assignment or on query (default in both cases is the current one):

```
tex.setcatcode (["global"], <number> n, <number> c)
tex.setcatcode (["global"], <number> cattable, <number> n, <number> c)
<number> lc = tex.getcatcode (<number> n)
<number> lc = tex.getcatcode (<number> cattable, <number> n)
```

The interfaces for delcode and mathcode use small array tables to set and retrieve values:

```
tex.setmathcode (["global"], <number> n,  mval )
 mval = tex.getmathcode (<number> n)
tex.setdelcode (["global"], <number> n,  dval )
 dval = tex.getdelcode (<number> n)
```



Where the table for mathcode is an array of 3 numbers, like this:

```
{
    <number> class,
    <number> family,
    <number> character
}
And the table for delcode is an array with 4 numbers, like this:
{
    <number> small fam,
    <number> small char,
    <number> large fam,
    <number> large char
}
You can also avoid the table:
tex.setmathcode (["global"], <number> n, <number> class,
    <number> family, <number> character)
class, family, char =
    tex.getmathcodes (<number> n)
tex.setdelcode (["global"], <number> n, <number> smallfam,
    <number> smallchar, <number> largefam, <number> largechar)
smallfam, smallchar, largefam, largechar =
    tex.getdelcodes (<number> n)
```

Normally, the third and fourth values in a delimiter code assignment will be zero according to \Udelcode usage, but the returned table can have values there (if the delimiter code was set using \delcode , for example). Unset \delcode 's can be recognized because \delcode 1] is -1.

11.3.7 Box registers: [get|set]box

It is possible to set and query actual boxes, coming for instance from \hbox, \vbox or \vtop, using the node interface as defined in the node library:

```
tex.box
for array access, or

tex.setbox(["global",] <number> n, <node> s)
tex.setbox(["global",] <string> cs, <node> s)
<node> n = tex.getbox(<number> n)
<node> n = tex.getbox(<string> cs)
```

for function-based access. In the function-based interface, it is possible to define values globally by using the string global as the first function argument.



Be warned that an assignment like

```
tex.box[0] = tex.box[2]
```

does not copy the node list, it just duplicates a node pointer. If box2 will be cleared by $\texttt{T}_E\texttt{X}$ commands later on, the contents of box0 becomes invalid as well. To prevent this from happening, always use node.copy list unless you are assigning to a temporary variable:

```
tex.box[0] = node.copy list(tex.box[2])
```

11.3.8 triggerbuildpage

You should not expect to much from the triggerbuildpage helpers because often T_EX doesn't do much if it thinks nothing has to be done, but it might be useful for some applications. It just does as it says it calls the internal function that build a page, given that there is something to build.

11.3.9 splitbox

You can split a box:

```
local vlist = tex.splitbox(n,height,mode)
```

The remainder is kept in the original box and a packaged vlist is returned. This operation is comparable to the \vsplit operation. The mode can be additional or exactly and concerns the split off box.

11.3.10 Accessing math parameters: [get|set]math

It is possible to set and query the internal math parameters using:

```
tex.setmath(["global",] <string> n, <string> t, <number> n)
<number> n = tex.getmath(<string> n, <string> t)
```

As before an optional first parameter global indicates a global assignment.

The first string is the parameter name minus the leading 'Umath', and the second string is the style name minus the trailing 'style'. Just to be complete, the values for the math parameter name are:

| quad | axis | operatorsize |
|---------------------|--------------------|--------------------|
| overbarkern | overbarrule | overbarvgap |
| underbarkern | underbarrule | underbarvgap |
| radicalkern | radicalrule | radicalvgap |
| radicaldegreebefore | radicaldegreeafter | radicaldegreeraise |
| stackvgap | stacknumup | stackdenomdown |
| fractionrule | fractionnumvgap | fractionnumup |
| fractiondenomvgap | fractiondenomdown | fractiondelsize |

| limitabovevgap | limitabovebgap | limitabovekern | |
|--------------------|---------------------|-------------------|---------------------|
| limitbelowvgap | limitbelowbgap | limitbelowkern | |
| underdelimitervgap | underdelimiterbgap | | |
| overdelimitervgap | overdelimiterbgap | | |
| subshiftdrop | supshiftdrop | subshiftdown | |
| subsupshiftdown | subtopmax | supshiftup | |
| supbottommin | supsubbottommax | subsupvgap | |
| spaceafterscript | connectoroverlapmin | | |
| ordordspacing | ordopspacing | ordbinspacing | ordrelspacing |
| ordopenspacing | ordclosespacing | ordpunctspacing | ordinnerspacing |
| opordspacing | opopspacing | opbinspacing | oprelspacing |
| opopenspacing | opclosespacing | oppunctspacing | opinnerspacing |
| binordspacing | binopspacing | binbinspacing | binrelspacing |
| binopenspacing | binclosespacing | binpunctspacing | bininnerspacing |
| relordspacing | relopspacing | relbinspacing | relrelspacing |
| relopenspacing | relclosespacing | relpunctspacing | relinnerspacing |
| openordspacing | openopspacing | openbinspacing | openrelspacing |
| openopenspacing | openclosespacing | openpunctspacing | openinnerspacing |
| closeordspacing | closeopspacing | closebinspacing | closerelspacing |
| closeopenspacing | closeclosespacing | closepunctspacing | closeinnerspacing |
| punctordspacing | punctopspacing | punctbinspacing | punctrelspacing |
| punctopenspacing | punctclosespacing | punctpunctspacing | punctinnerspacing |
| innerordspacing | inneropspacing | innerbinspacing | innerrelspacing |
| inneropenspacing | innerclosespacing | innerpunctspacing | inner inner spacing |

The values for the style parameter are:

scriptscript crampedscriptscript

The value is either a number (representing a dimension or number) or a glue spec node representing a muskip for ordordspacing and similar spacing parameters.

11.3.11 Special list heads: [get|set]list

The virtual table tex.lists contains the set of internal registers that keep track of building page lists.

| FIELD | EXPLANATION |
|-----------------|--|
| page_ins_head | circular list of pending insertions |
| contribute_head | the recent contributions |
| page_head | the current page content |
| hold_head | used for held-over items for next page |
| adjust_head | head of the current \vadjust list |
| pre_adjust_head | head of the current \vadjust pre list |

The getter and setter functions are getlist and setlist. You have to be careful with what you set as TEX can have expectations with regards to how a list is constructed or in what state it is.

11.3.12 Semantic nest levels: getnest and ptr

The virtual table nest contains the currently active semantic nesting state. It has two main parts: a zero-based array of userdata for the semantic nest itself, and the numerical value ptr, which gives the highest available index. Neither the array items in nest[] nor ptr can be assigned to (as this would confuse the typesetting engine beyond repair), but you can assign to the individual values inside the array items, e.g. tex.nest[tex.nest.ptr].prevdepth.

tex.nest[tex.nest.ptr] is the current nest state, nest[0] the outermost (main vertical list) level. The getter function is getnest. You can pass a number (which gives you a list), nothing or top, which returns the topmost list, or the string ptr which gives you the index of the topmost list.

The known fields are:

| KEY | TYPE | MODES | EXPLANATION |
|-------------|---------|-------|--|
| mode | number | all | the meaning of these numbers depends on the engine and sometimes even the version; you can use tex.getmodevalues() to get the mapping: positive values signal vertical, horizontal and math mode, while negative values indicate inner and inline variants |
| modeline | number | all | source input line where this mode was entered in, negative inside the output routine |
| head | node | all | the head of the current list |
| tail | node | all | the tail of the current list |
| prevgraf | number | vmode | number of lines in the previous paragraph |
| prevdepth | number | vmode | depth of the previous paragraph |
| spacefactor | number | hmode | the current space factor |
| direction | node | hmode | stack used for temporary storage by the line break algorithm |
| noad | node | mmode | used for temporary storage of a pending fraction numerator, for \over etc. |
| delimptr | node | mmode | used for temporary storage of the previous math delimiter, for $\mbox{\em middle}$ |
| mathdir | boolean | mmode | <pre>true when during math processing the \mathdir is not the same as the surrounding \textdir</pre> |
| mathstyle | number | mmode | the current \mathstyle |

When a second string argument is given to the getnest, the value with that name is returned. Of course the level must be valid. When setnest gets a third argument that value is assigned to the field given as second argument.

11.3.13 Print functions

The tex table also contains the three print functions that are the major interface from Lua scripting to T_EX . The arguments to these three functions are all stored in an in-memory virtual file that is fed to the T_EX scanner as the result of the expansion of \directlua.

The total amount of returnable text from a directlua command is only limited by available system ram. However, each separate printed string has to fit completely in T_EX 's input buffer. The result of using these functions from inside callbacks is undefined at the moment.

11.3.13.1 print

```
tex.print(<string> s, ...)
tex.print(<number> n, <string> s, ...)
tex.print( t)
tex.print(<number> n,  t)
```

Each string argument is treated by T_EX as a separate input line. If there is a table argument instead of a list of strings, this has to be a consecutive array of strings to print (the first non-string value will stop the printing process).

The optional parameter can be used to print the strings using the catcode regime defined by $\colon 2000$ \catcodetable n. If n is -1, the currently active catcode regime is used. If n is -2, the resulting catcodes are the result of $\toldsymbol{\colon}$ toks: all category codes are 12 (other) except for the space character, that has category code 10 (space). Otherwise, if n is not a valid catcode table, then it is ignored, and the currently active catcode regime is used instead.

The very last string of the very last tex.print command in a \directlua will not have the \endlinechar appended, all others do.

11.3.13.2 sprint

```
tex.sprint(<string> s, ...)
tex.sprint(<number> n, <string> s, ...)
tex.sprint( t)
tex.sprint(<number> n,  t)
```

Each string argument is treated by T_EX as a special kind of input line that makes it suitable for use as a partial line input mechanism:

- TFX does not switch to the 'new line' state, so that leading spaces are not ignored.
- ▶ No \endlinechar is inserted.
- ► Trailing spaces are not removed. Note that this does not prevent T_EX itself from eating spaces as result of interpreting the line. For example, in

```
before\directlua{tex.sprint("\\relax")tex.sprint(" in between")}after
```

the space before in between will be gobbled as a result of the 'normal' scanning of \relax.

If there is a table argument instead of a list of strings, this has to be a consecutive array of strings to print (the first non-string value will stop the printing process).



The optional argument sets the catcode regime, as with tex.print. This influences the string arguments (or numbers turned into strings).

Although this needs to be used with care, you can also pass token or node userdata objects. These get injected into the stream. Tokens had best be valid tokens, while nodes need to be around when they get injected. Therefore it is important to realize the following:

- When you inject a token, you need to pass a valid token userdata object. This object will be collected by Lua when it no longer is referenced. When it gets printed to TEX the token itself gets copied so there is no interference with the Lua garbage collection. You manage the object yourself. Because tokens are actually just numbers, there is no real extra overhead at the TEX end.
- When you inject a node, you need to pass a valid node userdata object. The node related to the object will not be collected by Lua when it no longer is referenced. It lives on at the TEX end in its own memory space. When it gets printed to TEX the node reference is used assuming that node stays around. There is no Lua garbage collection involved. Again, you manage the object yourself. The node itself is freed when TEX is done with it.

If you consider the last remark you might realize that we have a problem when a printed mix of strings, tokens and nodes is reused. Inside T_EX the sequence becomes a linked list of input buffers. So, "123" or "\foo{123}" gets read and parsed on the fly, while <token userdata> already is tokenized and effectively is a token list now. A <node userdata> is also tokenized into a token list but it has a reference to a real node. Normally this goes fine. But now assume that you store the whole lot in a macro: in that case the tokenized node can be flushed many times. But, after the first such flush the node is used and its memory freed. You can prevent this by using copies which is controlled by setting \luacopyinputnodes to a non-zero value. This is one of these fuzzy areas you have to live with if you really mess with these low level issues.

11.3.13.3 tprint

```
tex.tprint({<number> n, <string> s, ...}, {...})
```

This function is basically a shortcut for repeated calls to tex.sprint(<number> n, <string> s, ...), once for each of the supplied argument tables.

11.3.13.4 cprint

This function takes a number indicating the to be used catcode, plus either a table of strings or an argument list of strings that will be pushed into the input stream.

```
tex.cprint( 1," 1: \&\{\foo\}") tex.print("\\par") -- a lot of \bgroup s tex.cprint( 2," 2: \&\{\foo\}") tex.print("\\par") -- matching \egroup s tex.cprint( 9," 9: \&\{\foo\}") tex.print("\\par") -- all get ignored tex.cprint(10,"10: \&\{\foo\}") tex.print("\\par") -- all become spaces tex.cprint(11,"11: \&\{\foo\}") tex.print("\\par") -- letters tex.cprint(12,"12: \&\{\foo\}") tex.print("\\par") -- other characters tex.cprint(14,"12: \&\{\foo\}") tex.print("\\par") -- comment triggers
```



11.3.13.5 write

```
tex.write(<string> s, ...)
tex.write( t)
```

Each string argument is treated by TEX as a special kind of input line that makes it suitable for use as a quick way to dump information:

- All catcodes on that line are either 'space' (for ' ') or 'character' (for all others).
- ► There is no \endlinechar appended.

If there is a table argument instead of a list of strings, this has to be a consecutive array of strings to print (the first non-string value will stop the printing process).

11.3.14 Helper functions

11.3.14.1 round

```
<number> n = tex.round(<number> o)
```

Rounds Lua number o, and returns a number that is in the range of a valid T_EX register value. If the number starts out of range, it generates a 'number too big' error as well.

11.3.14.2 scale

```
<number> n = tex.scale(<number> o, <number> delta)  n = tex.scale(table o, <number> delta)
```

Multiplies the Lua numbers o and delta, and returns a rounded number that is in the range of a valid TEX register value. In the table version, it creates a copy of the table with all numeric top-level values scaled in that manner. If the multiplied number(s) are of range, it generates 'number too big' error(s) as well.

Note: the precision of the output of this function will depend on your computer's architecture and operating system, so use with care! An interface to $LuaT_EX$'s internal, 100% portable scale function will be added at a later date.

11.3.14.3 number and romannumeral

These are the companions to the primitives \number and \romannumeral. They can be used like:

```
tex.print(tex.romannumeral(123))
```

11.3.14.4 fontidentifier and fontname

The first one returns the name only, the second one reports the size too.

```
tex.print(tex.fontname(tex.fontname))
tex.print(tex.fontname(tex.fontidentidier))
```



11.3.14.5 sp

```
<number> n = tex.sp(<number> o)
<number> n = tex.sp(<string> s)
```

Converts the number o or a string s that represents an explicit dimension into an integer number of scaled points.

For parsing the string, the same scanning and conversion rules are used that $LuaT_EX$ would use if it was scanning a dimension specifier in its T_EX -like input language (this includes generating errors for bad values), expect for the following:

- 1. only explicit values are allowed, control sequences are not handled
- 2. infinite dimension units (fil...) are forbidden
- 3. mu units do not generate an error (but may not be useful either)

11.3.14.6 tex.getlinenumber and tex.setlinenumber

You can mess with the current line number:

```
local n = tex.getlinenumber()
tex.setlinenumber(n+10)
which can be shortcut to:
tex.setlinenumber(10,true)
```

This might be handy when you have a callback that reads numbers from a file and combines them in one line (in which case an error message probably has to refer to the original line). Interference with T_EX 's internal handling of numbers is of course possible.

11.3.14.7 error, show_context and gethelptext

```
tex.error(<string> s)
tex.error(<string> s,  help)
<string> s = tex.gethelptext()
```

This creates an error somewhat like the combination of \errhelp and \errmessage would. During this error, deletions are disabled.

The array part of the help table has to contain strings, one for each line of error help.

In case of an error the show_context function will show the current context where we're at (in the expansion).

11.3.14.8 getfamilyoffont

When you pass a proper family identifier the next helper will return the font currently associated with it.

```
<integer> id = font.getfamilyoffont(<integer> fam)
```



11.3.14.9 [set|get]interaction

The engine can be in one of four modes:

| VALUE | mode | MEANING |
|-------|-----------|---|
| 0 | batch | omits all stops and omits terminal output |
| 1 | nonstop | omits all stops |
| 2 | scroll | omits error stops |
| 3 | errorstop | stops at every opportunity to interact |

The mode can be queried and set with:

```
<integer> i = tex.getinteraction()
tex.setinteraction(<integer> i)
```

11.3.14.10 runtoks and quittoks

Because of the fact that T_EX is in a complex dance of expanding, dealing with fonts, typesetting paragraphs, messing around with boxes, building pages, and so on, you cannot easily run a nested T_EX run (read nested main loop). However, there is an option to force a local run with runtoks. The content of the given token list register gets expanded locally after which we return to where we triggered this expansion, at the Lua end. Instead a function can get passed that does some work. You have to make sure that at the end T_EX is in a sane state and this is not always trivial. A more complex mechanism would complicate T_EX itself (and probably also harm performance) so this simple local expansion loop has to do.

```
tex.runtoks(<token register>)
tex.runtoks(<lua function>)
tex.runtoks(<macro name>)
tex.runtoks(<register name>)
```

When the \tracingnesting parameter is set to a value larger than 2 some information is reported about the state of the local loop. The return value indicates an error:

| VALUE | meaning |
|-------|---|
| 0 | no error |
| 1 | bad register number |
| 2 | unknown macro or register name |
| 3 | macro is unsuitable for runtoks (has arguments) |

This function has two optional arguments in case a token register is passed:

```
tex.runtoks(<token register>,force,grouped,obeymode)
```

Inside for instance an \edef the runtoks function behaves (at least tries to) like it were an \the. This prevents unwanted side effects: normally in such an definition tokens remain tokens and (for instance) characters don't become nodes. With the second argument you can force the local main loop, no matter what. The third argument adds a level of grouping. The last argument



tells the scanner to stay in the current mode.

You can quit the local loop with \endlocalcontrol or from the Lua end with tex.quittoks. In that case you end one level up! Of course in the end that can mean that you arrive at the main level in which case an extra end will trigger a redundancy warning (not an abort!).

11.3.14.11 forcehmode

An example of a (possible error triggering) complication is that T_EX expects to be in some state, say horizontal mode, and you have to make sure it is when you start feeding back something from Lua into T_EX . Normally a user will not run into issues but when you start writing tokens or nodes or have a nested run there can be situations that you need to run forcehmode. There is no recipe for this and intercepting possible cases would weaken Lua T_EX 's flexibility.

11.3.14.12 hashtokens

```
for i,v in pairs (tex.hashtokens()) do ... end
```

Returns a list of names. This can be useful for debugging, but note that this also reports control sequences that may be unreachable at this moment due to local redefinitions: it is strictly a dump of the hash table. You can use token.create to inspect properties, for instance when the command key in a created table equals 123, you have the cmdname value undefined cs.

11.3.14.13 definefont

```
tex.definefont(<string> csname, <number> fontid)
tex.definefont(<boolean> global, <string> csname, <number> fontid)
```

Associates csname with the internal font number fontid. The definition is global if (and only if) global is specified and true (the setting of globaldefs is not taken into account).

11.3.15 Functions for dealing with primitives

11.3.15.1 enableprimitives

tex.enableprimitives(<string> prefix, primitive names)

This function accepts a prefix string and an array of primitive names. For each combination of 'prefix' and 'name', the tex.enableprimitives first verifies that 'name' is an actual primitive (it must be returned by one of the tex.extraprimitives calls explained below, or part of T_EX82 , or \directlua). If it is not, tex.enableprimitives does nothing and skips to the next pair.

But if it is, then it will construct a csname variable by concatenating the 'prefix' and 'name', unless the 'prefix' is already the actual prefix of 'name'. In the latter case, it will discard the 'prefix', and just use 'name'.

Then it will check for the existence of the constructed csname. If the csname is currently undefined (note: that is not the same as \relax), it will globally define the csname to have the meaning: run code belonging to the primitive 'name'. If for some reason the csname is already defined, it does nothing and tries the next pair.



An example:

```
tex.enableprimitives('LuaTeX', {'formatname'})
```

will define \LuaTeXformatname with the same intrinsic meaning as the documented primitive \formatname, provided that the control sequences \LuaTeXformatname is currently undefined.

When $LuaT_EX$ is run with --ini only the T_EX82 primitives and \directlua are available, so no extra primitives at all.

If you want to have all the new functionality available using their default names, as it is now, you will have to add

```
\ifx\directlua\undefined \else
    \directlua {tex.enableprimitives('',tex.extraprimitives ())}
\fi
```

near the beginning of your format generation file. Or you can choose different prefixes for different subsets, as you see fit.

Calling some form of tex.enableprimitives is highly important though, because if you do not, you will end up with a T_EX82 -lookalike that can run Lua code but not do much else. The defined csnames are (of course) saved in the format and will be available at runtime.

11.3.15.2 extraprimitives

```
 t = tex.extraprimitives(<string> s, ...)
```

This function returns a list of the primitives that originate from the engine(s) given by the requested string value(s). The possible values and their (current) return values are given in the following table. In addition the somewhat special primitives '\', '\/' and '-' are defined.

NAME VALUES

tex

above abovedisplayshortskip abovedisplayskip abovewithdelims accent adjdemerits advance afterassignment aftergroup atop atopwithdelims badness baselineskip batchmode begingroup beginsimplegroup belowdisplayshortskip belowdisplayskip binoppenalty botmark box boxmaxdepth brokenpenalty catcode char chardef cleaders clubpenalty copy count countdef cr crcr csname day deadcycles def defaulthyphenchar defaultskewchar delcode delimiter delimiterfactor delimitershortfall dimen dimendef discretionary displayindent displaylimits displaystyle displaywidowpenalty displaywidth divide doublehyphendemerits dp dump edef else emergencystretch end endcsname endgroup endinput endlinechar endsimplegroup eqno errhelp errmessage errorcontextlines errorstopmode escapechar everycr everydisplay everyhbox everyjob everymath everypar everyvbox exhyphenchar exhyphenpenalty expandafter fam fi finalhyphendemerits firstmark floatingpenalty font fontdimen fontname fontspecifiedname futurelet gdef global globaldefs glyph halign hangafter hangindent hbadness hbox hfil hfill hfilneg hfuzz holdinginserts hrule hsize hskip hss ht hyphenation hyphenchar hyphenpenalty if ifcase ifcat ifdim iffalse ifhbox ifhmode ifinner ifmmode ifnum ifodd iftrue ifvbox ifvmode ifvoid



ifx ignorespaces indent input inputlineno insert insertpenalties interlinepenalty jobname kern language lastbox lastkern lastpenalty lastskip lccode leaders left lefthyphenmin leftskip leqno let limits linepenalty lineskip lineskiplimit long looseness lower lowercase mark mathaccent mathbin mathchar mathchardef mathchoice mathclose mathcode mathinner mathop mathopen mathord mathpunct mathrel mathsurround maxdeadcycles maxdepth meaning meaningfull meaningless medmuskip message middle mkern month moveleft moveright mskip multiply muskip muskipdef newlinechar noalign noexpand noindent nolimits nonscript nonstopmode nulldelimiterspace nullfont number omit or ordlimits outer output outputpenalty over overfullrule overline overshoot overwithdelims pagedepth pagefilllstretch pagefillstretch pagefilstretch pagegoal pageshrink pagestretch pagetotal par parfillleftskip parfillskip parindent parshape parskip patterns pausing penalty postdisplaypenalty predisplaypenalty predisplaysize pretolerance prevdepth prevgraf radical raise relax relpenalty right righthyphenmin rightskip romannumeral scaledfontdimen scriptfont scriptscriptfont scriptscriptstyle scriptspace scriptstyle scrollmode setbox setlanguage sfcode shipout show showbox showboxbreadth showboxdepth showlists shownodedetails showthe skewchar skip skipdef spacefactor spaceskip span splitbotmark splitfirstmark splitmaxdepth splittopskip string tabskip textfont textstyle the thickmuskip thinmuskip time todimension tointeger toks toksdef tolerance topmark topskip toscaled tracingcommands tracinglostchars tracingmacros tracingonline tracingoutput tracingpages tracingparagraphs tracingrestores tracingstats uccode uchyph underline unhbox unhcopy unhpack unkern unpenalty unskip unvbox unvcopy unvpack uppercase vadjust valign vbadness vbox vcenter vfil vfill vfilneg vfuzz vrule vsize vskip vsplit vss vtop wd widowpenalty xdef xleaders xspaceskip year

core

etex

botmarks clubpenalties currentgrouplevel currentgrouptype currentifbranch currentiflevel currentiftype detokenize dimexpr displaywidowpenalties everyeof firstmarks fontchardp fontcharht fontcharic fontcharwd glueexpr glueshrink glueshrinkorder gluestretch gluestretchorder gluetomu ifcsname ifdefined iffontchar interactionmode interlinepenalties lastchkdim lastchknum lastlinefit lastnodetype marks muexpr mutoglue numericscale numexpr pagediscards parshapedimen parshapeindent parshapelength predisplaydirection protected savinghyphcodes savingvdiscards scantokens showgroups showifs showtokens splitbotmarks splitdiscards splitfirstmarks topmarks tracingalignments tracingassigns tracinggroups tracingifs tracinglevels tracingnesting unexpanded unless widowpenalties

luatex UUskewed UUskewedwithdelims Uabove Uabovewithdelims Uatop Uatopwithdelims Uchar Udelcode Udelcodenum Udelimiter Udelimiterover Udelimiterunder Uhextensible Uleft Umathaccent Umathaccentbaseheight Umathaccentvariant Umathadapttoleft Umathadapttoright Umathaxis Umathbinbinspacing Umathbinclosespacing Umathbininnerspacing Umathbinopenspacing Umathbinopspacing Umathbinordspacing Umathbinpunctspacing Umathbinrelspacing Umathbotaccentvariant Umathchar Umathcharclass Umathchardef Umathcharfam Umathcharnum Umath-



charnumdef Umathcharslot Umathclass Umathclosebinspacing Umathcloseclosespacing Umathcloseinnerspacing Umathcloseopenspacing Umathcloseopspacing Umathcloseordspacing Umathclosepunctspacing Umathcloserelspacing Umathcode Umathcodenum Umathconnectoroverlapmin Umathdegreevariant Umathdelimiterovervariant Umathdelimiterundervariant Umathdenominatorvariant Umathfractiondelsize Umathfractiondenomdown Umathfractiondenomvgap Umathfractionnumup Umathfractionnumvgap Umathfractionrule Umathfractionvariant Umathhextensiblevariant Umathinnerbinspacing Umathinnerclosespacing Umathinnerinnerspacing Umathinneropenspacing Umathinneropspacing Umathinnerordspacing Umathinnerpunctspacing Umathinnerrelspacing Umathlimitabovebgap Umathlimitabovekern Umathlimitabovevgap Umathlimitbelowbgap Umathlimitbelowkern Umathlimitbelowvgap Umathlimits Umathnoaxis Umathnolimits Umathnolimitsubfactor Umathnolimitsupfactor Umathnumeratorvariant Umathopbinspacing Umathopclosespacing Umathopenbinspacing Umathopenclosespacing Umathopeninnerspacing Umathopenopenspacing Umathopenopspacing Umathopenordspacing Umathopenpunctspacing Umathopenrelspacing Umathopenupdepth Umathopenupheight Umathoperatorsize Umathopinnerspacing Umathopopenspacing Umathopopspacing Umathopordspacing Umathoppunctspacing Umathoprelspacing Umathordbinspacing Umathordclosespacing Umathordinnerspacing Umathordopenspacing Umathordopspacing Umathordordspacing Umathordpunctspacing Umathordrelspacing Umathoverbarkern Umathoverbarrule Umathoverbarvgap Umathoverdelimiterbgap Umathoverdelimitervariant Umathoverdelimitervgap Umathoverlayaccentvariant Umathoverlinevariant Umathphantom Umathpunctbinspacing Umathpunctclosespacing Umathpunctinnerspacing Umathpunctopenspacing Umathpunctopspacing Umathpunctordspacing Umathpunctpunctspacing Umathpunctrelspacing Umathquad Umathradicaldegreeafter Umathradicaldegreebefore Umathradicaldegreeraise Umathradicalkern Umathradicalrule Umathradicalvariant Umathradicalvgap Umathrelbinspacing Umathrelclosespacing Umathrelinnerspacing Umathrelopenspacing Umathrelopspacing Umathrelordspacing Umathrelpunctspacing Umathrelrelspacing Umathskewedfractionhgap Umathskewedfractionvgap Umathspaceafterscript Umathspacebeforescript Umathspacingmode Umathstackdenomdown Umathstacknumup Umathstackvariant Umathstackvgap Umathsubscriptvariant Umathsubshiftdown Umathsubshiftdrop Umathsubsupshiftdown Umathsubsupvgap Umathsubtopmax Umathsupbottommin Umathsuperscriptvariant Umathsupshiftdrop Umathsupshiftup Umathsupsubbottommax Umathtopaccentvariant Umathunderbarkern Umathunderbarrule Umathunderbarvgap Umathunderdelimiterbgap Umathunderdelimitervariant Umathunderdelimitervgap Umathunderlinevariant Umathvextensiblevariant Umathvoid Umiddle Unosubprescript Unosubscript Unosuperprescript Unosuperscript Uover Uoverdelimiter Uoverwithdelims Uradical Uright Uroot Uskewed Uskewedwithdelims Ustack Ustartdisplaymath Ustartmath Ustopdisplaymath Ustopmath Ustyle Usubprescript Usubscript Usuperprescript Usuperscript Uunderdelimiter Uvextensible adjustspacing adjustspacingshrink adjustspacingstep adjustspacingstretch afterassigned aftergrouped aliased alignmark aligntab atendofgroup atendofgrouped attribute attributedef automaticdiscretionary automatichyphenpenalty automigrationmode begincsname beginlocalcontrol bound-



ary boxattribute boxdirection boxorientation boxtotal boxxmove boxxoffset boxymove boxyoffset catcodetable clearmarks crampeddisplaystyle crampedscriptscriptstyle crampedscriptstyle crampedtextstyle csstring defcsname dimensiondef directlua edefcsname efcode endlocalcontrol enforced etoksapp etokspre everytab exceptionpenalty expand expandafterpars expandafterspaces expandcstoken expanded expandtoken explicitdiscretionary explicithyphenpenalty firstvalidlanguage fontid fontspecifiedsize formatname frozen futuredef futureexpand futureexpandis futureexpandisap gdefcsname gleaders glet gletcsname glettonothing gluespecdef glyphdatafield glyphoptions glyphscale glyphscriptfield glyphscriptscale glyphscriptscriptscale glyphstatefield glyphtextscale glyphxoffset glyphxscale glyphyoffset glyphyscale gtoksapp gtokspre hccode hjcode hpack hyphenationmin hyphenationmode ifabsdim ifabsnum ifarguments ifboolean ifchkdim ifchknum ifcmpdim ifcmpnum ifcondition ifcstok ifdimval ifempty ifflags ifhastok ifhastoks ifhasxtoks ifincsname ifinsert ifmathparameter ifmathstyle ifnumval ifparameter ifparameters ifrelax iftok ignorearguments ignorepars immediate immutable initcatcodetable insertbox insertcopy insertdepth insertdistance insertheight insertheights insertlimit insertmode insertmultiplier insertprogress insertunbox insertuncopy insertwidth instance integerdef lastarguments lastnamedcs lastnodesubtype leftmarginkern letcharcode letcsname letfrozen letprotected lettonothing linedirection linepar localbrokenpenalty localcontrol localcontrolled localinterlinepenalty localleftbox localrightbox lpcode luabytecode luabytecodecall luacopyinputnodes luadef luaescapestring luafunction luafunctioncall luatexbanner luatexrevision luatexversion mathdelimitersmode mathdirection mathdisplayskipmode matheqnogapstep mathflattenmode mathitalicsmode mathnolimitsmode mathpenaltiesmode mathrulesfam mathrulesmode mathrulethicknessmode mathscale mathscriptboxmode mathscriptcharmode mathscriptsmode mathstyle mathsurroundmode mathsurroundskip mugluespecdef mutable noaligned noboundary nohrule norelax normalizelinemode nospaces novrule orelse orunless outputbox overloaded overloadmode parametercount parattr pardirection permanent postexhyphenchar posthyphenchar prebinoppenalty predisplaygapfactor preexhyphenchar prehyphenchar prerelpenalty protrudechars protrusionboundary pxdimen quitymode rightmarginkern rpcode savecatcodetable scantextokens setfontid snapshotpar supmarkmode swapcsvalues textdirection thewithoutunit thewithproperty tokenized toksapp tokspre tolerant tpack tracingfonts tracinghyphenation tracingmath undent unletfrozen unletprotected vpack wordboundary wrapuppar xdefcsname xtoksapp xtokspre

Note that luatex does not contain directlua, as that is considered to be a core primitive, along with all the T_EX82 primitives, so it is part of the list that is returned from 'core'.

Running tex.extraprimitives will give you the complete list of primitives -ini startup. It is exactly equivalent to tex.extraprimitives("etex","luatex").

11.3.15.3 primitives

```
 t = tex.primitives()
```

This function returns a list of all primitives that LuaTEX knows about.

11.3.16 Core functionality interfaces

11.3.16.1 badness

```
<number> b = tex.badness(<number> t, <number> s)
```

This helper function is useful during linebreak calculations. t and s are scaled values; the function returns the badness for when total t is supposed to be made from amounts that sum to s. The returned number is a reasonable approximation of $100(t/s)^3$;

11.3.16.2 tex.resetparagraph

This function resets the parameters that T_FX normally resets when a new paragraph is seen.

11.3.16.3 linebreak

```
local <node> nodelist,  info =
   tex.linebreak(<node> listhead,  parameters)
```

The understood parameters are as follows:

| NAME | ТҮРЕ | EXPLANATION |
|----------------------|-----------------|---|
| pardir | string | |
| pretolerance | number | |
| tracingparagraphs | number | |
| tolerance | number | |
| looseness | number | |
| hyphenpenalty | number | |
| exhyphenpenalty | number | |
| pdfadjustspacing | number | |
| adjdemerits | number | |
| protrudechars | number | |
| linepenalty | number | |
| lastlinefit | number | |
| doublehyphendemerits | number | |
| finalhyphendemerits | number | |
| hangafter | number | |
| interlinepenalty | number or table | if a table, then it is an array like \interlinepenal- |
| | | ties |
| clubpenalty | number or table | if a table, then it is an array like \clubpenalties |
| widowpenalty | number or table | if a table, then it is an array like \widowpenalties |
| brokenpenalty | number | |

| emergencystretch | number | in scaled points |
|------------------|----------------|------------------|
| hangindent | number | in scaled points |
| hsize | number | in scaled points |
| leftskip | glue_spec node | |
| rightskip | glue_spec node | |
| parshape | table | |

Note that there is no interface for \displaywidowpenalties, you have to pass the right choice for widowpenalties yourself.

It is your own job to make sure that listhead is a proper paragraph list: this function does not add any nodes to it. To be exact, if you want to replace the core line breaking, you may have to do the following (when you are not actually working in the pre_linebreak_filter or linebreak_filter callbacks, or when the original list starting at listhead was generated in horizontal mode):

- add an 'indent box' and perhaps a par node at the start (only if you need them)
- replace any found final glue by an infinite penalty (or add such a penalty, if the last node is not a glue)
- add a glue node for the \parfillskip after that penalty node
- make sure all the prev pointers are OK

The result is a node list, it still needs to be vpacked if you want to assign it to a \vbox. The returned info table contains four values that are all numbers:

| NAME | EXPLANATION |
|-----------|--|
| prevdepth | depth of the last line in the broken paragraph |
| prevgraf | number of lines in the broken paragraph |
| looseness | the actual looseness value in the broken paragraph |
| demerits | the total demerits of the chosen solution |

Note there are a few things you cannot interface using this function: You cannot influence font expansion other than via pdfadjustspacing, because the settings for that take place elsewhere. The same is true for hbadness and hfuzz etc. All these are in the hpack routine, and that fetches its own variables via globals.

11.3.16.4 shipout

tex.shipout(<number> n)

Ships out box number n to the output file, and clears the box register.

11.3.16.5 getpagestate

This helper reports the current page state: empty, box_there or inserts_only as integer value.

11.3.16.6 getlocallevel

This integer reports the current level of the local loop. It's only useful for debugging and the



(relative state) numbers can change with the implementation.

11.3.17 Functions related to synctex

The next helpers only make sense when you implement your own synctex logic. Keep in mind that the library used in editors assumes a certain logic and is geared for plain and LATEX, so after a decade users expect a certain behaviour.

| NAME | EXPLANATION |
|-------------------|---|
| setsynctexmode | θ is the default and used normal synctex logic, 1 uses the values set by |
| | the next helpers while 2 also sets these for glyph nodes; 3 sets glyphs |
| | and glue and 4 sets only glyphs |
| setsynctextag | set the current tag (file) value (obeys save stack) |
| setsynctexline | set the current line value (obeys save stack) |
| setsynctexnofiles | disable synctex file logging |
| getsynctexmode | returns the current mode (for values see above) |
| getsynctextag | get the currently set value of tag (file) |
| getsynctexline | get the currently set value of line |
| forcesynctextag | overload the tag (file) value (0 resets) |
| forcesynctexline | overload the line value (0 resets) |

The last one is somewhat special. Due to the way files are registered in SyncT_EX we need to explicitly disable that feature if we provide our own alternative if we want to avoid that overhead. Passing a value of 1 disables registering.

11.4 The texconfig table

This is a table that is created empty. A startup Lua script could fill this table with a number of settings that are read out by the executable after loading and executing the startup file. Watch out: some keys are different from $LuaT_EX$, which is a side effect of a more granular and dynamic memory management.

| KEY | TYPE | DEFAULT | COMMENT |
|---------------|--------------|----------|--------------------------------|
| buffersize | number/table | 1000000 | input buffer bytes |
| filesize | number/table | 1000 | max number of open files |
| fontsize | number/table | 250 | number of permitted fonts |
| hashsize | number/table | 150000 | number of hash entries |
| inputsize | number/table | 10000 | maximum input stack |
| languagesize | number/table | 250 | number of permitted languages |
| marksize | number/table | 50 | number of mark classes |
| nestsize | number/table | 1000 | max depth of nesting |
| nodesize | number/table | 1000000 | max node memory (various size) |
| parametersize | number/table | 20000 | max size of parameter stack |
| poolsize | number/table | 10000000 | max number of string bytes |
| savesize | number/table | 100000 | mas size of save stack |

| stringsize | number/table | 150000 | max number of strings |
|-------------------|--------------|---------|---------------------------------------|
| tokensize | number/table | 1000000 | max token memory |
| expandsize | number/table | 10000 | max expansion nesting |
| propertiessize | number | 0 | initial size of node properties table |
| functionsize | number | 0 | initial size of Lua functions table |
| errorlinesize | number | 79 | how much or an error is shown |
| halferrorlinesize | number | 50 | idem |
| formatname | string | | |
| jobname | string | | |

If no format name or jobname is given on the command line, the related keys will be tested first instead of simply quitting. The statistics library has methods for tracking down how much memory is available and has been configured. The size parameters take a number (for the maximum allocated size) or a table with three possible keys: size, plus (for extra size) and step for the increment when more memory is needed. They all start out with a hard coded minimum and also have an hard coded maximum, the the configured size sits somewhere between these.

11.5 The texio library

This library takes care of the low-level I/O interface: writing to the log file and/or console.

11.5.1 write and writeselector

```
texio.write(<string> target, <string> s, ...)
texio.write(<string> s, ...)
texio.writeselector(<string> s, ...)
```

Without the target argument, writes all given strings to the same location(s) T_EX writes messages to at this moment. If \batchmode is in effect, it writes only to the log, otherwise it writes to the log and the terminal. The optional target can be one of terminal, logfile or terminal_and_logfile.

Note: If several strings are given, and if the first of these strings is or might be one of the targets above, the target must be specified explicitly to prevent Lua from interpreting the first string as the target.

11.5.2 writenl and writeselectornl

```
texio.writenl(<string> target, <string> s, ...)
texio.writenl(<string> s, ...)
texio.writeselectornl(<string> target, ...)
```

This function behaves like texio.write, but makes sure that the given strings will appear at the beginning of a new line. You can pass a single empty string if you only want to move to the next line.



The selector variants always expect a selector, so there is no misunderstanding if logfile is a string or selector.

11.5.3 setescape

You can disable ^^ escaping of control characters by passing a value of zero.

11.5.4 closeinput

This function should be used with care. It acts as \endinput but at the Lua end. You can use it to (sort of) force a jump back to TEX. Normally a Lua call will just collect prints and at the end bump an input level and flush these prints. This function can help you stay at the current level but you need to know what you're doing (or more precise: what TEX is doing with input).

11.6 The token library

11.6.1 The scanner

The token library provides means to intercept the input and deal with it at the Lua level. The library provides a basic scanner infrastructure that can be used to write macros that accept a wide range of arguments. This interface is on purpose kept general and as performance is quite okay so one can build additional parsers without too much overhead. It's up to macro package writers to see how they can benefit from this as the main principle behind LuaTEX is to provide a minimal set of tools and no solutions. The scanner functions are probably the most intriguing.

| FUNCTION | ARGUMENT | RESULT |
|---------------|--------------------|--|
| scankeyword | string | returns true if the given keyword is gobbled; as with the regular TEX keyword scanner this is case insensitive (and ascii based) |
| scankeywordcs | string | returns true if the given keyword is gobbled; this variant is case sensitive and also suitable for utf8 |
| scanint | | returns an integer |
| scanreal | | returns a number from e.g. 1, 1.1, .1 with optional col- |
| | | lapsed signs |
| scanfloat | | returns a number from e.g. 1, 1.1, .1, 1.1E10, , .1e-10 |
| | | with optional collapsed signs |
| scandimen | infinity, mu-units | returns a number representing a dimension or two numbers being the filler and order |
| scanglue | mu-units | returns a glue spec node |
| scantoks | definer, expand | returns a table of tokens |
| scancode | bitset | returns a character if its category is in the given bitset (representing catcodes) |
| ccanctring | | |
| scanstring | | returns a string given between {}, as \macro or as sequence of characters with catcode 11 or 12 |

| scanargument | this one is simular to scanstring but also accepts a \cs |
|--------------|---|
| | (which then get expanded) |
| scanword | returns a sequence of characters with catcode 11 or 12 as |
| | string |
| scancsname | returns foo after scanning \foo |
| scanlist | picks up a box specification and returns a [h v]list node |

The integer, dimension and glue scanners take an extra optional argument that signals that en optional equal is permitted.

The scanners can be considered stable apart from the one scanning for a token. The scancode function takes an optional number, the scankeyword function a normal Lua string. The infinity boolean signals that we also permit fill as dimension and the mu-units flags the scanner that we expect math units. When scanning tokens we can indicate that we are defining a macro, in which case the result will also provide information about what arguments are expected and in the result this is separated from the meaning by a separator token. The expand flag determines if the list will be expanded.

The scanargument function expands the given argument. When a braced argument is scanned, expansion can be prohibited by passing false (default is true). In case of a control sequence passing false will result in a one-level expansion (the meaning of the macro).

The string scanner scans for something between curly braces and expands on the way, or when it sees a control sequence it will return its meaning. Otherwise it will scan characters with catcode letter or other. So, given the following definition:

```
\def\oof{oof}
\def\foo{foo-\oof}
```

we get:

| NAME | RESULT | |
|--|---------|--------------------|
| <pre>\directlua{token.scanstring()}{foo}</pre> | foo | full expansion |
| <pre>\directlua{token.scanstring()}foo</pre> | foo | letters and others |
| <pre>\directlua{token.scanstring()}\foo</pre> | foo-oof | meaning |

The \foo case only gives the meaning, but one can pass an already expanded definition (\edef'd). In the case of the braced variant one can of course use the \detokenize and \unexpanded primitives since there we do expand.

The scanword scanner can be used to implement for instance a number scanner. An optional boolean argument can signal that a trailing space or \relax should be gobbled:

```
function token.scannumber(base)
    return tonumber(token.scanword(),base)
end
```

This scanner accepts any valid Lua number so it is a way to pick up floats in the input.

You can use the Lua interface as follows:



```
\directlua {
    function mymacro(n)
    end
}
\def\mymacro#1{%
    \directlua {
        mymacro(\number\dimexpr#1)
    }%
}
\mymacro{12pt}
\mymacro{\dimen0}
You can also do this:
\directlua {
    function mymacro()
        local d = token.scandimen()
    end
}
\def\mymacro{%
    \directlua {
        mymacro()
    }%
}
\mymacro 12pt
\mymacro \dimen0
```

It is quite clear from looking at the code what the first method needs as argument(s). For the second method you need to look at the Lua code to see what gets picked up. Instead of passing from TeX to Lua we let Lua fetch from the input stream.

In the first case the input is tokenized and then turned into a string, then it is passed to Lua where it gets interpreted. In the second case only a function call gets interpreted but then the input is picked up by explicitly calling the scanner functions. These return proper Lua variables so no further conversion has to be done. This is more efficient but in practice (given what T_EX has to do) this effect should not be overestimated. For numbers and dimensions it saves a bit but for passing strings conversion to and from tokens has to be done anyway (although we can probably speed up the process in later versions if needed).



11.6.2 Picking up one token

The scanners look for a sequence. When you want to pick up one token from the input you use scannext. This creates a token with the (low level) properties as discussed next. This token is just the next one. If you want to enforce expansion first you can use scantoken or the _expanded variants. Internally tokens are characterized by a number that packs a lot of information. In order to access the bits of information a token is wrapped in a userdata object.

The expand function will trigger expansion of the next token in the input. This can be quite unpredictable but when you call it you probably know enough about T_EX not to be too worried about that. It basically is a call to the internal expand related function.

| NAME | EXPLANATION |
|------------------|--|
| scannext | get the next token |
| scannextexpanded | get the next expanded token |
| skipnext | skip the next token |
| skipnextexpanded | skip the next expanded token |
| peeknext | get the next token and put it back in the input |
| peeknextexpanded | get the next expanded token and put it back in the input |

The peek function accept a boolean argument that triggers skipping spaces and alike.

11.6.3 Creating tokens

The creator function can be used as follows:

local t = token.create("relax")

This gives back a token object that has the properties of the \relax primitive. The possible properties of tokens are:

| NAME | EXPLANATION |
|------------|---|
| command | a number representing the internal command number |
| cmdname | the type of the command (for instance the catcode in case of a character or the |
| | classifier that determines the internal treatment) |
| csname | the associated control sequence (if applicable) |
| id | the unique id of the token |
| tok | the full token number as stored in T _E X |
| active | a boolean indicating the active state of the token |
| expandable | a boolean indicating if the token (macro) is expandable |
| protected | a boolean indicating if the token (macro) is protected |
| frozen | a boolean indicating if the token is a frozen command |
| user | a boolean indicating if the token is a user defined command |
| index | a number that indicated the subcommand; differs per command |

Alternatively you can use a getter get<fieldname> to access a property of a token.

The numbers that represent a catcode are the same as in T_EX itself, so using this information



assumes that you know a bit about T_EX 's internals. The other numbers and names are used consistently but are not frozen. So, when you use them for comparing you can best query a known primitive or character first to see the values.

You can ask for a list of commands:

```
local t = token.commands()
```

The id of a token class can be queried as follows:

```
local id = token.command id("math shift")
```

If you really know what you're doing you can create character tokens by not passing a string but a number:

```
local letter_x = token.create(string.byte("x"))
local other_x = token.create(string.byte("x"),12)
```

Passing weird numbers can give side effects so don't expect too much help with that. As said, you need to know what you're doing. The best way to explore the way these internals work is to just look at how primitives or macros or \chardef'd commands are tokenized. Just create a known one and inspect its fields. A variant that ignores the current catcode table is:

```
local whatever = token.new(123,12)
```

You can test if a control sequence is defined with is_defined, which accepts a string and returns a boolean:

```
local okay = token.is_defined("foo")
```

The largest character possible is returned by biggest_char, just in case you need to know that boundary condition.

11.6.4 **Macros**

The set macro function can get upto 4 arguments:

```
set_macro("csname","content")
set_macro("csname","content","global")
set macro("csname")
```

You can pass a catcodetable identifier as first argument:

```
set_macro(catcodetable, "csname", "content")
set_macro(catcodetable, "csname", "content", "global")
set_macro(catcodetable, "csname")
```

The results are like:

```
\def\csname{content}
```



```
\gdef\csname{content}
\def\csname{}
```

The getmacro function can be used to get the content of a macro while the getmeaning function gives the meaning including the argument specification (as usual in TFX separated by ->).

The set_char function can be used to do a \chardef at the Lua end, where invalid assignments are silently ignored:

```
set_char("csname", number)
set_char("csname", number, "global")
A special one is the following:
set_lua("mycode",id)
set_lua("mycode",id, "global", "protected")
```

This creates a token that refers to a Lua function with an entry in the table that you can access with lua.getfunctions_table. It is the companion to \luadef. When the first (and only) argument is true the size will preset to the value of texconfig.function_size.

The pushmacro and popmacro function are very experimental and can be used to get and set an existing macro. The push call returns a user data object and the pop takes such a userdata object. These object have no accessors and are to be seen as abstractions.

11.6.5 Pushing back

There is a (for now) experimental putter:

```
local t1 = token.scannext()
local t2 = token.scannext()
local t3 = token.scannext()
local t4 = token.scannext()
-- watch out, we flush in sequence
token.putnext { t1, t2 }
-- but this one gets pushed in front
token.putnext ( t3, t4 )
```

When we scan wxyz! we get yzwx! back. The argument is either a table with tokens or a list of tokens. The token.expand function will trigger expansion but what happens really depends on what you're doing where.

This putter is actually a bit more flexible because the following input also works out okay:

```
\def\foo#1{[#1]}
\directlua {
    local list = { 101, 102, 103, token.create("foo"), "{abracadabra}" }
    token.putnext("(the)")
    token.putnext(list)
```



```
token.putnext("(order)")
  token.putnext(unpack(list))
  token.putnext("(is reversed)")
}
We get this:
(is reversed)efg[abracadabra](order)efg[abracadabra](the)
```

So, strings get converted to individual tokens according to the current catcode regime and numbers become characters also according to this regime.

11.6.6 Nota bene

When scanning for the next token you need to keep in mind that we're not scanning like T_EX does: expanding, changing modes and doing things as it goes. When we scan with Lua we just pick up tokens. Say that we have:

\oof

but \oof is undefined. Normally TEX will then issue an error message. However, when we have:

```
\def\foo{\oof}
```

We get no error, unless we expand \foo while \foo is still undefined. What happens is that as soon as \foo as \foo sees an undefined macro it will create a hash entry and when later it gets defined that entry will be reused. So, \foo really exists but can be in an undefined state.

```
oof : oof
foo : foo
myfirstoof :
```

This was entered as:

```
oof : \directlua{tex.print(token.scancsname())}\oof
foo : \directlua{tex.print(token.scancsname())}\foo
```

myfirstoof : \directlua{tex.print(token.scancsname())}\myfirstoof

The reason that you see oof reported and not myfirstoof is that \oof was already used in a previous paragraph.

If we now say:

```
\def\foo{}
we get:
oof : oof
foo : foo
myfirstoof :
```



```
And if we say
```

 $\def\foo{\oof}$

we get:

oof : oof
foo : foo
myfirstoof :

When scanning from Lua we are not in a mode that defines (undefined) macros at all. There we just get the real primitive undefined macro token.

```
670119 537472498
675898 536969024
670565 536985953
```

This was generated with:

```
\directlua{local t = token.scannext() tex.print(t.id.." "..t.tok)}\myfirstoof
\directlua{local t = token.scannext() tex.print(t.id.." "..t.tok)}\mysecondoof
\directlua{local t = token.scannext() tex.print(t.id.." "..t.tok)}\mythirdoof
```

So, we do get a unique token because after all we need some kind of Lua object that can be used and garbage collected, but it is basically the same one, representing an undefined control sequence.

12 The MetaPost library mplib

12.1 Process management

The MetaPost library interface registers itself in the table mplib. It is based on mplib version 3.10.

Not all functionality is described here. Once we're out of the experimental stage some more information will be added.

12.1.1 new

with:

To create a new MetaPost instance, call

```
<mpinstance> mp = mplib.new({...})
```

This creates the mp instance object. The argument is a hash table that can have a number of different fields, as follows:

| NAME | TYPE | DESCRIPTION | DEFAULT |
|----------------------|----------|----------------------------------|------------------|
| error_line | number | error line width | 79 |
| print_line | number | line length in ps output | 100 |
| ${\sf random_seed}$ | number | the initial random seed | variable |
| math_mode | string | the number system to use: | scaled |
| | | scaled, double or decimal | |
| interaction | string | the interaction mode: batch, | errorstop |
| | | nonstop, scroll or errorstop | |
| job_name | string | a compatibility value | |
| find_file | function | a function to find files | only local files |
| utf8_mode | boolean | permit characters in the range | false |
| | | 128 upto 255 to be part of names | |
| text_mode | boolean | permit characters 2 and 3 as | false |
| | | fencing string literals | |

The binary mode is no longer available in the $LuaT_EX$ version of mplib. It offers no real advantage and brings a ton of extra libraries with platform specific properties that we can now avoid. We might introduce a high resolution scaled variant at some point but only when it pays of performance wise.

The find file function should be of this form:

```
<string> found = finder (<string> name, <string> mode, <string> type)
```



NAME THE REQUESTED FILE mode the file mode: r or w type the kind of file, one of: mp, tfm, map, pfb, enc

Return either the full path name of the found file, or nil if the file cannot be found.

Note that the new version of mplib no longer uses binary mem files, so the way to preload a set of macros is simply to start off with an input command in the first execute call.

When you are processing a snippet of text starting with btex or verbatimtex and ending with etex, the MetaPost texscriptmode parameter controls how spaces and newlines get honoured. The default value is 1. Possible values are:

| NAME | MEANING |
|------|---|
| 0 | no newlines |
| 1 | newlines in verbatimtex |
| 2 | newlines in verbatimtex and etex |
| 3 | no leading and trailing strip in verbatimtex |
| 4 | no leading and trailing strip in verbatimtex and btex |

That way the Lua handler (assigned to make_text) can do what it likes. An etex has to be followed by a space or; or be at the end of a line and preceded by a space or at the beginning of a line.

12.1.2 statistics

You can request statistics with:

```
 stats = mp:statistics()
```

This function returns the vital statistics for an mplib instance. There are four fields, giving the maximum number of used items in each of four allocated object classes:

| FIELD | TYPE | EXPLANATION |
|-------------|--------|-------------------------------|
| main_memory | number | memory size |
| hash_size | number | hash size |
| param_size | number | simultaneous macro parameters |
| max_in_open | number | input file nesting levels |

Note that in the new version of mplib, this is informational only. The objects are all allocated dynamically, so there is no chance of running out of space unless the available system memory is exhausted.

12.1.3 execute

You can ask the MetaPost interpreter to run a chunk of code by calling

```
 rettable = execute(mp, "metapost code")
```



for various bits of MetaPost language input. Be sure to check the rettable.status (see below) because when a fatal MetaPost error occurs the mplib instance will become unusable thereafter.

Generally speaking, it is best to keep your chunks small, but beware that all chunks have to obey proper syntax, like each of them is a small file. For instance, you cannot split a single statement over multiple chunks.

In contrast with the normal stand alone mpost command, there is *no* implied 'input' at the start of the first chunk.

12.1.4 finish

rettable = finish(mp)

If for some reason you want to stop using an mplib instance while processing is not yet actually done, you can call finish. Eventually, used memory will be freed and open files will be closed by the Lua garbage collector, but an explicit finish is the only way to capture the final part of the output streams.

12.2 The end result

The return value of execute and finish is a table with a few possible keys (only status is always guaranteed to be present).

| FIELD | TYPE | EXPLANATION |
|--------|--------|---|
| log | string | output to the 'log' stream |
| term | string | output to the 'term' stream |
| error | string | output to the 'error' stream (only used for 'out of memory') |
| status | number | the return value: $0 = \text{good}$, $1 = \text{warning}$, $2 = \text{errors}$, $3 = \text{fatal error}$ |
| fig | table | an array of generated figures (if any) |

When status equals 3, you should stop using this mplib instance immediately, it is no longer capable of processing input.

If it is present, each of the entries in the fig array is a userdata representing a figure object, and each of those has a number of object methods you can call:

| FIELD | TYPE | EXPLANATION |
|-------------|----------|---|
| boundingbox | function | returns the bounding box, as an array of 4 values |
| postscript | function | returns a string that is the ps output of the fig. this function accepts |
| | | two optional integer arguments for specifying the values of prologues |
| | | (first argument) and procset (second argument) |
| svg | function | returns a string that is the svg output of the fig. This function accepts |
| | | an optional integer argument for specifying the value of prologues |
| objects | function | returns the actual array of graphic objects in this fig |
| filename | function | the filename this fig's PostScript output would have written to in |
| | | stand alone mode |
| width | function | the fontcharwd value |



| height | function | the fontcharht value |
|----------|----------|------------------------------|
| depth | function | the fontchardp value |
| italic | function | the fontcharit value |
| charcode | function | the (rounded) charcode value |

Note: you can call fig:objects() only once for any one fig object!

When the boundingbox represents a 'negated rectangle', i.e. when the first set of coordinates is larger than the second set, the picture is empty.

Graphical objects come in various types: fill, outline, text, start_clip, stop_clip, start bounds, stop bounds, special. Each type has a different list of accessible values.

There is a helper function (mplib.fields(obj)) to get the list of accessible values for a particular object, but you can just as easily use the tables given below.

All graphical objects have a field type that gives the object type as a string value; it is not explicit mentioned in the following tables. In the following, numbers are PostScript points represented as a floating point number, unless stated otherwise. Field values that are of type table are explained in the next section.

12.2.1 fill

| FIELD | TYPE | EXPLANATION |
|------------|--------|---|
| path | table | the list of knots |
| htap | table | the list of knots for the reversed trajectory |
| pen | table | knots of the pen |
| color | table | the object's color |
| linejoin | number | line join style (bare number) |
| miterlimit | number | miterlimit |
| prescript | string | the prescript text |
| postscript | string | the postscript text |

The entries htap and pen are optional.

12.2.2 outline

| FIELD | TYPE | EXPLANATION |
|------------|--------|-------------------------------|
| path | table | the list of knots |
| pen | table | knots of the pen |
| color | table | the object's color |
| linejoin | number | line join style (bare number) |
| miterlimit | number | miterlimit |
| linecap | number | line cap style (bare number) |
| dash | table | representation of a dash list |
| prescript | string | the prescript text |
| postscript | string | the postscript text |



The entry dash is optional.

12.2.3 text

| FIELD | TYPE | EXPLANATION |
|------------|--------|-----------------------|
| text | string | the text |
| font | string | font tfm name |
| dsize | number | font size |
| color | table | the object's color |
| width | number | |
| height | number | |
| depth | number | |
| transform | table | a text transformation |
| prescript | string | the prescript text |
| postscript | string | the postscript text |

12.2.4 special

| FIELD | TYPE | EXPLANATION | |
|-----------|--------|--------------|--|
| prescript | string | special text | |

12.2.5 start_bounds, start_clip

12.2.5.1 stop_bounds, stop_clip

Here are no fields available.

12.3 Subsidiary table formats

12.3.1 Paths and pens

Paths and pens (that are really just a special type of paths as far as mplib is concerned) are represented by an array where each entry is a table that represents a knot.

| FIELD | TYPE | EXPLANATION |
|---------------------|--------|---|
| left_type | string | when present: endpoint, but usually absent |
| ${\sf right_type}$ | string | like left_type |
| x_coord | number | X coordinate of this knot |
| y_coord | number | Y coordinate of this knot |
| left_x | number | X coordinate of the precontrol point of this knot |



| left_y | number | Y coordinate of the precontrol point of this knot |
|---------|--------|--|
| right_x | number | X coordinate of the postcontrol point of this knot |
| right_y | number | Y coordinate of the postcontrol point of this knot |

There is one special case: pens that are (possibly transformed) ellipses have an extra key type with value elliptical besides the array part containing the knot list.

12.3.2 Colors

A color is an integer array with 0, 1, 3 or 4 values:

| FIELD | ТҮРЕ | EXPLANATION |
|-------|--------------|---|
| 0 | marking only | no values |
| 1 | greyscale | one value in the range $(0,1)$, 'black' is 0 |
| 3 | rgb | three values in the range (0, 1), 'black' is 0, 0, 0 |
| 4 | cmyk | four values in the range $(0,1)$, 'black' is $0,0,0,1$ |

If the color model of the internal object was uninitialized, then it was initialized to the values representing 'black' in the colorspace defaultcolormodel that was in effect at the time of the shipout.

12.3.3 Transforms

Each transform is a six-item array.

| INDEX | TYPE | EXPLANATION |
|-------|--------|---------------|
| 1 | number | represents x |
| 2 | number | represents y |
| 3 | number | represents xx |
| 4 | number | represents yx |
| 5 | number | represents xy |
| 6 | number | represents yy |

Note that the translation (index 1 and 2) comes first. This differs from the ordering in PostScript, where the translation comes last.

12.3.4 Dashes

Each dash is a hash with two items. We use the same model as PostScript for the representation of the dashlist. dashes is an array of 'on' and 'off', values, and offset is the phase of the pattern.

| FIELD | TYPE | EXPLANATION |
|--------|--------|----------------------------|
| dashes | hash | an array of on-off numbers |
| offset | number | the starting offset value |



12.3.5 Pens and peninfo

There is helper function (peninfo(obj)) that returns a table containing a bunch of vital characteristics of the used pen (all values are floats):

| FIELD | TYPE | EXPLANATION |
|-------|--------|------------------|
| width | number | width of the pen |
| SX | number | x scale |
| rx | number | xy multiplier |
| ry | number | yx multiplier |
| sy | number | y scale |
| tx | number | x offset |
| ty | number | y offset |

12.3.6 Character size information

These functions find the size of a glyph in a defined font. The fontname is the same name as the argument to infont; the char is a glyph id in the range 0 to 255; the returned w is in AFM units.

```
<number> w = char_width(mp,<string> fontname, <number> char)
<number> h = char_height(mp,<string> fontname, <number> char)
<number> d = char_depth(mp,<string> fontname, <number> char)
```

12.4 Scanners

After a relative long period of testing the scanners are now part of the interface. That doesn't mean that there will be no changes: depending on the needs and experiences details might evolve. The summary below is there still preliminary and mostly provided as reminder.

| SCANNER | ARGUMENT | RETURNS |
|----------------|------------------------|-----------------------------|
| scannext | instance, keep | token, mode, type |
| scanexpression | instance, keep | type |
| scantoken | instance, keep | token, mode, kind |
| scansymbol | instance, keep, expand | string |
| scannumeric | instance, type | number |
| scaninteger | instance, type | integer |
| scanboolean | instance, type | boolean |
| scanstring | instance, type | string |
| scanpair | instance, hashed, type | table or two numbers |
| scancolor | instance, hashed, type | table or three numbers |
| scancmykcolor | instance, hashed, type | table or four numbers |
| scantransform | instance, hashed, type | table or six numbers |
| scanpath | instance, hashed, type | table with hashes or arrays |
| scanpen | instance, hashed, type | table with hashes or arrays |

The types and token codes are numbers but they actually depend on the implementation (although changes are unlikely). The types of data structures can be queried with mplib.get-types():

0: undefined, 1: vacuous, 2: boolean, 3: unknownboolean, 4: string, 5: unknownstring, 6: pen, 7: unknownpen, 8: path, 9: unknownpath, 10: picture, 11: unknownpicture, 12: transform, 13: color, 14: cmykcolor, 15: pair, 16: numeric, 17: known, 18: dependent, 19: protodependent, 20: independent, 21: tokenlist, 22: structured, 23: unsuffixedmacro, 24: suffixedmacro.

The command codes are available with mplib.getcodes():

0: undefined, 1: btex, 2: etex, 3: if, 4: fi_or_else, 5: input, 6: iteration, 7: repeat_loop, 8: exitif, 9: relax, 10: scantokens, 11: runscript, 12: maketext, 13: expandafter, 14: definedmacro, 15: save, 16: interim, 17: let, 18: newinternal, 19: def, 20: shipout, 21: addto, 22: setbounds, 23: scope, 24: protection, 25: show, 26: mode, 27: randomseed, 28: message, 29: everyjob, 30: delimiters, 31: write, 32: declare, 33: leftdelimiter, 34: begingroup, 35: nullary, 36: unary, 37: str, 38: void, 39: cycle, 40: ofbinary, 41: capsule, 42: string, 43: internal, 44: tag, 45: numeric, 46: plus_or_minus, 47: secondarydef, 48: tertiarybinary, 49: leftbrace, 50: join, 51: ampersand, 52: tertiarydef, 53: primarybinary, 54: equals, 55: and, 56: primarydef, 57: slash, 58: secondarybinary, 59: parametertype, 60: controls, 61: tension, 62: atleast, 63: curl, 64: macrospecial, 65: rightdelimiter, 66: leftbracket, 67: rightbracket, 68: rightbrace, 69: with, 70: thingstoadd, 71: of, 72: to, 73: step, 74: until, 75: within, 76: assignment, 77: skip, 78: colon, 79: comma, 80: semicolon, 81: endgroup, 82: stop, 83: outertag, 84: undefinedcs.

Now, if you really want to use these, keep in mind that the internals of MetaPost are not trivial, especially because expression scanning can be complex. So you need to experiment a bit. In ConT_EXt all is (and will be) hidden below an abstraction layer so users are not bothered by all these look-ahead and push-back issues that originate in the way MetaPost scans its input.

12.5 Injectors

It is important to know that piping code into the library is pretty fast and efficient. Most processing time relates to memory management, calculations and generation of output can not be neglected either. Out of curiousity I added some functions that directly push data into the library but the gain is not that large.⁶

| SCANNER | ARGUMENT |
|-----------------|--------------------------------------|
| injectnumeric | instance, number |
| injectinteger | instance, number |
| injectboolean | instance, boolean |
| injectstring | instance, string |
| injectpair | instance, (table with) two numbers |
| injectcolor | instance, (table with) three numbers |
| injectcmykcolor | instance, (table with) four numbers |

⁶ The main motivation was checking of huge paths could be optimized. The other data structures were then added for completeness.



injecttransform instance, (table with) six numbers
injectpath instance, table with hashes or arrays, cycle, variant

The path injector takes a table with subtables that are either hashed (like the path solver) or arrays with two, four or six entries. When the third argument has the value true the path is closed. When the fourth argument is true the path is constructed out of straight lines (as with --) by setting the curl values to 1 automatically.⁷



 $^{^{7}}$ This is all experimental so future versions might provide more control.



13 The pdf related libraries

13.1 The pdfe library

13.1.1 Introduction

The pdfe library replaces the epdf library and provides an interface to pdf files. It uses the same code as is used for pdf image inclusion. The pplib library by Paweł Jackowski replaces the poppler (derived from xpdf) library.

A pdf file is basically a tree of objects and one descends into the tree via dictionaries (key/value) and arrays (index/value). There are a few topmost dictionaries that start at root that are accessed more directly.

Although everything in pdf is basically an object we only wrap a few in so called userdata Lua objects.

| TYPE | MAPPING |
|------------|--|
| pdf | Lua |
| null | nil |
| boolean | boolean |
| integer | integer |
| float | number |
| name | string |
| string | string |
| array | array userdatum |
| dictionary | dictionary userdatum |
| stream | stream userdatum (with related dictionary) |
| reference | reference userdatum |

The regular getters return these Lua data types but one can also get more detailed information.

13.1.2 open, openfile, new, getstatus, close, unencrypt

A document is loaded from a file (by name or handle) or string:

```
<pdfe document> = pdfe.open(filename)
<pdfe document> = pdfe.openfile(filehandle)
<pdfe document> = pdfe.new(somestring,somelength)
Such a document is closed with:
```

You can check if a document opened well by:

pdfe.close(<pdfe document>)



pdfe.getstatus(<pdfe document>)

The returned codes are:

VALUE EXPLANATION

- -2 the document failed to open
- -1 the document is (still) protected
- 0 the document is not encrypted
- 2 the document has been unencrypted

An encrypted document can be unencrypted by the next command where instead of either password you can give nil:

pdfe.unencrypt(<pdfe document>,userpassword,ownerpassword)

13.1.3 getsize, getversion, getnofobjects, getnofpages

A successfully opened document can provide some information:

```
bytes = getsize(<pdfe document>)
major, minor = getversion(<pdfe document>)
n = getnofobjects(<pdfe document>)
n = getnofpages(<pdfe document>)
bytes, waste = getnofpages(<pdfe document>)
```

13.1.4 get[catalog|trailer|info]

For accessing the document structure you start with the so called catalog, a dictionary:

```
<pdfe dictionary> = pdfe.getcatalog(<pdfe document>)
```

The other two root dictionaries are accessed with:

```
<pdfe dictionary> = pdfe.gettrailer(<pdfe document>)
<pdfe dictionary> = pdfe.getinfo(<pdfe document>)
```

13.1.5 getpage, getbox

A specific page can conveniently be reached with the next command, which returns a dictionary.

```
<pdfe dictionary> = pdfe.getpage(<pdfe document>,pagenumber)
```

Another convenience command gives you the (bounding) box of a (normally page) which can be inherited from the document itself. An example of a valid box name is MediaBox.

```
pages = pdfe.getbox(<pdfe dictionary>,boxname)
```



13.1.6 get[string|integer|number|boolean|name]

Common values in dictionaries and arrays are strings, integers, floats, booleans and names (which are also strings) and these are also normal Lua objects:

```
s = getstring (<pdfe array|dictionary>,index|key)
i = getinteger(<pdfe array|dictionary>,index|key)
n = getnumber (<pdfe array|dictionary>,index|key)
b = getboolean(<pdfe array|dictionary>,index|key)
n = getname (<pdfe array|dictionary>,index|key)
```

The getstring function has two extra variants:

```
s, h = getstring (<pdfe array|dictionary>,index|key,false)
s = getstring (<pdfe array|dictionary>,index|key,true)
```

The first call returns the original string plus a boolean indicating if the string is hex encoded. The second call returns the unencoded string.

13.1.7 get[dictionary|array|stream]

Normally you will use an index in an array and key in a dictionary but dictionaries also accept an index. The size of an array or dictionary is available with the usual # operator.

```
<pdfe dictionary> = getdictionary(<pdfe array|dictionary>,index|key)
<pdfe array> = getarray (<pdfe array|dictionary>,index|key)
<pdfe stream>,
<pdfe dictionary> = getstream (<pdfe array|dictionary>,index|key)
```

These commands return dictionaries, arrays and streams, which are dictionaries with a blob of data attached.

Before we come to an alternative access mode, we mention that the objects provide access in a different way too, for instance this is valid:

```
print(pdfe.open("foo.pdf").Catalog.Type)
```

At the topmost level there are Catalog, Info, Trailer and Pages, so this is also okay:

```
print(pdfe.open("foo.pdf").Pages[1])
```

13.1.8 [open|close|readfrom|whole|]stream

Streams are sort of special. When your index or key hits a stream you get back a stream object and dictionary object. The dictionary you can access in the usual way and for the stream there are the following methods:



```
str, n = readfromstream(<pdfe stream>)
str, n = readwholestream(<pdfe stream>,[decode])
```

You either read in chunks, or you ask for the whole. When reading in chunks, you need to open and close the stream yourself. The n value indicates the length read. The decode parameter controls if the stream data gets uncompressed.

As with dictionaries, you can access fields in a stream dictionary in the usual Lua way too. You get the content when you 'call' the stream. You can pass a boolean that indicates if the stream has to be decompressed.

13.1.9 getfrom[dictionary|array]

In addition to the interface described before, there is also a bit lower level interface available.

key, type, value, detail = getfromdictionary(<pdfe dictionary>,index)
type, value, detail = getfromarray(<pdfe array>,index)

| TYPE | MEANING | VALUE | DETAIL |
|------|------------|------------------|-----------------|
| 0 | none | nil | |
| 1 | null | nil | |
| 2 | boolean | boolean | |
| 3 | integer | integer | |
| 4 | number | float | |
| 5 | name | string | |
| 6 | string | string | hex |
| 7 | array | arrayobject | size |
| 8 | dictionary | dictionaryobject | size |
| 9 | stream | streamobject | dictionary size |
| 10 | reference | integer | |

A hex string is (in the pdf file) surrounded by <> while plain strings are bounded by <>.

13.1.10 [dictionary|array]totable

All entries in a dictionary or table can be fetched with the following commands where the return values are a hashed or indexed table.

```
hash = dictionarytotable(<pdfe dictionary>)
list = arraytotable(<pdfe array>)

You can get a list of pages with:
{ <pdfe dictionary>, size, objnum }, ... } = pagestotable(<pdfe document>)
```



13.1.11 getfromreference

Because you can have unresolved references, a reference object can be resolved with:

type, <pdfe dictionary|array|stream>, detail = getfromreference(<pdfe reference>)

So, as second value you get back a new pdfe userdata object that you can query.

13.2 Memory streams

The pdfe.new function takes three arguments:

| VALUE | EXPLANATION |
|--------|---|
| stream | this is a (in low level Lua speak) light userdata object, i.e. a pointer to a sequence of |
| | bytes |
| length | this is the length of the stream in bytes (the stream can have embedded zeros) |
| name | optional, this is a unique identifier that is used for hashing the stream |

The third argument is optional. When it is not given the function will return a pdfe document object as with a regular file, otherwise it will return a filename that can be used elsewhere (e.g. in the image library) to reference the stream as pseudo file.

Instead of a light userdata stream (which is actually fragile but handy when you come from a library) you can also pass a Lua string, in which case the given length is (at most) the string length.

The function returns a pdfe object and a string. The string can be used in the img library instead of a filename. You need to prevent garbage collection of the object when you use it as image (for instance by storing it somewhere).

Both the memory stream and it's use in the image library is experimental and can change. In case you wonder where this can be used: when you use the swiglib library for graphicmagick, it can return such a userdata object. This permits conversion in memory and passing the result directly to the backend. This might save some runtime in one-pass workflows. This feature is currently not meant for production and we might come up with a better implementation.

13.3 The pdfscanner library

This library is not available in LuaMetaT_EX.





14 Extra libraries

14.1 Introduction

The libraries can be grouped in categories like fonts, languages, T_EX, MetaPost, pdf, etc. There are however also some that are more general purpose and these are discussed here.

14.2 File and string readers: fio and type sio

This library provides a set of functions for reading numbers from a file and in addition to the regular io library functions. The following work on normal Lua file handles.

| NAME | ARGUMENTS | RESULTS |
|-------------------|-----------|--|
| readcardinal1 | (f) | a 1 byte unsigned integer |
| readcardinal2 | (f) | a 2 byte unsigned integer |
| readcardinal3 | (f) | a 3 byte unsigned integer |
| readcardinal4 | (f) | a 4 byte unsigned integer |
| readcardinaltable | (f,n,b) | n cardinals of b bytes |
| readinteger1 | (f) | a 1 byte signed integer |
| readinteger2 | (f) | a 2 byte signed integer |
| readinteger3 | (f) | a 3 byte signed integer |
| readinteger4 | (f) | a 4 byte signed integer |
| readintegertable | (f,n,b) | n integers of b bytes |
| readfixed2 | (f) | a float made from a 2 byte fixed format |
| readfixed4 | (f) | a float made from a 4 byte fixed format |
| read2dot14 | (f) | a float made from a 2 byte in 2dot4 format |
| setposition | (f,p) | goto position p |
| getposition | (f) | get the current position |
| skipposition | (f,n) | skip n positions |
| readbytes | (f,n) | n bytes |
| readbytetable | (f,n) | n bytes |

When relevant there are also variants that end with le that do it the little endian way. The fixed and dot floating points formats are found in font files and return Lua doubles.

A similar set of function as in the fio library is available in the sio library: sio.readcardinal1, sio.readcardinal2, sio.readcardinal3, sio.readcardinal4, sio.readcardinaltable, sio.readinteger1, sio.readinteger2, sio.readinteger3, sio.readinteger4, sio.readinteger4, sio.readfixed2, sio.readfixed4, sio.read2dot14, sio.setposition, sio.getposition, sio.skipposition, sio.readbytes and sio.readbytetable. Here the first argument is a string instead of a file handle.

14.3 md5

| NAME | ARGUMENTS | RESULTS |
|------|-----------|---------|
| sum | | |
| hex | | |
| HEX | | |

14.4 sha2

| NAME | ARGUMENTS | RESULTS |
|-----------|-----------|---------|
| digest256 | | |
| digest384 | | |
| digest512 | | |

14.5 xzip

| NAME | ARGUMENTS | RESULTS |
|------------|-----------|---------|
| compress | | |
| decompress | | |
| adler32 | | |
| crc32 | | |

14.6 xmath

This library just opens up standard C math library and the main reason for it being there is that it permits advanced graphics in MetaPost (via the Lua interface). There are three constant values:

| NAME | ARGUMENTS | RESULTS |
|------|-----------|-----------------|
| inf | _ | inf |
| nan | _ | nan |
| pi | _ | 3.1415926535898 |

and a lot of functions:

| NAME | ARGUMENTS | RESULTS |
|-------|-----------|---------|
| acos | (a) | |
| acosh | (a) | |
| asin | (a) | |
| asinh | (a) | |
| atan | (a[,b]) | |
| atan2 | (a[,b]) | |
| atanh | (a) | |
| cbrt | (a) | |



ceil (a) copysign (a,b) cos (a) cosh (a) deg (a) erf (a) erfc (a) exp (a) exp2 (a) expm1 (a) fabs (a) fdim (a,b) floor (a) fma (a,b,c) fmax (...) fmin (...) fmod (a,b) frexp (a,b) gamma (a) (a,b) hypot isfinite (a) isinf (a) isnan (a) isnormal (a) j0 (a) j1 (a) jn (a,b) ldexp (a,b) lgamma (a) 10 (a) l1 (a) ln (a,b) (a[,b]) log log10 (a) log1p (a) log2 (a) logb (a) modf (a,b) nearbyint (a) nextafter (a,b) pow (a,b) rad (a) remainder (a,b) remquo (a,b) round (a) scalbn (a,b)

| sin | (a) |
|--------|-----|
| sinh | (a) |
| sqrt | (a) |
| tan | (a) |
| tanh | (a) |
| tgamma | (a) |
| trunc | (a) |
| у0 | (a) |
| y1 | (a) |
| yn | (a) |

14.7 xcomplex

| NAME | ARGUMENTS | RESULTS |
|----------|-----------|-------------------------|
| new | (r,i) | a complex userdata type |
| tostring | (z) | a string representation |
| topair | (z) | two numbers |

There is a bunch of functions that take a complex number:

| NAME | ARGUMENTS | RESULTS |
|-------|-----------|---------|
| abs | (a) | |
| arg | (a) | |
| imag | (a) | |
| real | (a) | |
| onj | (a) | |
| proj | (a) | |
| exp" | (a) | |
| log | (a) | |
| sqrt | (a) | |
| pow | (a,b) | |
| sin | (a) | |
| cos | (a) | |
| tan | (a) | |
| asin | (a) | |
| acos | (a) | |
| atan | (a) | |
| sinh | (a) | |
| cosh | (a) | |
| tanh | (a) | |
| asinh | (a) | |
| acosh | (a) | |
| atanh | (a) | |



These are accompanied by libcerf functions:

| NAME | ARGUMENTS | RESULTS |
|------------|-----------|--|
| erf | (a) | The complex error function erf(z) |
| erfc | (a) | The complex complementary error function $erfc(z) = 1 - er$ |
| erfcx | (a) | The underflow-compensating function $erfcx(z) = exp(z^2)$ |
| erfi | (a) | The imaginary error function $erfi(z) = -i erf(iz)$ |
| dawson | (a) | Dawson's integral $D(z) = \sqrt{(pi)/2 * exp(-z^2) * erfi(z)}$ |
| voigt | (a,b,c) | The convolution of a Gaussian and a Lorentzian |
| voigt_hwhm | (a,b) | The half width at half maximum of the Voigt profile |

14.8 xdecimal

As an experiment LuaMeta T_EX provides an interface to the decNumber library that we have on board for MetaPost anyway. Apart from the usual support for operators there are some functions.

| NAME | ARGUMENTS | RESULTS |
|--------------|------------|---------|
| abs | (a) | |
| new | ([n or s]) | |
| сору | (a) | |
| trim | (a) | |
| tostring | (a) | |
| tonumber | (a) | |
| setprecision | (n) | |
| getprecision | () | |
| conj | (a) | |
| abs | (a) | |
| pow | (a,b) | |
| sqrt | (a) | |
| ln | (a) | |
| log | (a) | |
| exp | (a) | |
| bor | (a,b) | |
| bxor | (a,b) | |
| band | (a,b) | |
| shift | (a,b) | |
| rotate | (a,b) | |
| minus | (a) | |
| plus | (a) | |
| min | (a,b) | |
| max | (a,b) | |

14.9 lfs

The original lfs module has been adapted a bit to our needs but for practical reasons we kept



the namespace. This module will probably evolve a bit over time.

| NAME | ARGUMENTS | RESULTS |
|-------------------|-----------|----------------------------|
| attributes | (name) | |
| chdir | (name) | |
| currentdir | () | |
| dir | (name) | name, mode, size and mtime |
| mkdir | (name) | |
| rmdir | (name) | |
| touch | (name) | |
| link | (name) | |
| symlinkattributes | (name) | |
| isdir | (name) | |
| isfile | (name) | |
| iswriteabledir | (name) | |
| iswriteablefile | (name) | |
| isreadabledir | (name) | |
| isreadablefile | (name) | |

The dir function is a traverser which in addition to the name returns some more properties. Keep in mind that the traverser loops over a directory and that it doesn't run well when used nested. This is a side effect of the operating system. It is also the reason why we return some properties because querying them via attributes would interfere badly.

The following attributes are returned by attributes:

| NAME | VALUE |
|--------------|-------|
| mode | |
| size | |
| modification | |
| access | |
| change | |
| permissions | |
| nlink | |

14.10 pngdecode

This module is experimental and used in image inclusion. It is not some general purpose module and is supposed to be used in a very controlled way. The interfaces might evolve.

| NAME | ARGUMENTS | RESULTS |
|-------------|---|---------|
| applyfilter | (str,nx,ny,slice) | string |
| splitmask | <pre>(str,nx,ny,bpp,bytes)</pre> | string |
| interlace | <pre>(str,nx,ny,slice,pass)</pre> | string |
| expand | <pre>(str,nx,ny,parts,xline,factor)</pre> | string |



14.11 basexx

Some more experimental helpers:

| NAME | ARGUMENTS | RESULTS |
|-----------|-----------------------------|---------|
| encode16 | <pre>(str[,newline])</pre> | string |
| decode16 | (str) | string |
| encode64 | <pre>(str[,newline])</pre> | string |
| decode64 | (str) | string |
| encode85 | <pre>(str[,newline])</pre> | string |
| decode85 | (str) | string |
| encodeRL | (str) | string |
| decodeRL | (str) | string |
| encodeLZW | <pre>(str[,defaults])</pre> | string |
| decodeLZW | <pre>(str[,defaults])</pre> | string |

14.12 Multibyte string functions

The string library has a few extra functions, for example string.explode. This function takes upto two arguments: string.explode(s[,m]) and returns an array containing the string argument s split into sub-strings based on the value of the string argument m. The second argument is a string that is either empty (this splits the string into characters), a single character (this splits on each occurrence of that character, possibly introducing empty strings), or a single character followed by the plus sign + (this special version does not create empty sub-strings). The default value for m is '+' (multiple spaces). Note: m is not hidden by surrounding braces as it would be if this function was written in $T_{\rm FX}$ macros.

The string library also has six extra iterators that return strings piecemeal: string.utfvalues, string.utfcharacters, string.characters, string.characterpairs, string.bytes and string.bytepairs.

- string.utfvalues(s): an integer value in the Unicode range
- string.utfcharacters(s): a string with a single utf-8 token in it
- string.characters(s): a string containing one byte
- string.characterpairs(s): two strings each containing one byte or an empty second string if the string length was odd
- string.bytes(s): a single byte value
- string.bytepairs(s): two byte values or nil instead of a number as its second return value if the string length was odd

The string.characterpairs() and string.bytepairs() iterators are useful especially in the conversion of utf16 encoded data into utf8.

There is also a two-argument form of string.dump(). The second argument is a boolean which, if true, strips the symbols from the dumped data. This matches an extension made in luajit. This is typically a function that gets adapted as Lua itself progresses.

The string library functions len, lower, sub etc. are not Unicode-aware. For strings in the

utf8 encoding, i.e., strings containing characters above code point 127, the corresponding functions from the slnunicode library can be used, e.g., unicode.utf8.len, unicode.utf8.lower etc. The exceptions are unicode.utf8.find, that always returns byte positions in a string, and unicode.utf8.match and unicode.utf8.gmatch. While the latter two functions in general are Unicode-aware, they fall-back to non-Unicode-aware behavior when using the empty capture () but other captures work as expected. For the interpretation of character classes in unicode.utf8 functions refer to the library sources at http://luaforge.net/projects/sln.

Version 5.3 of Lua provides some native utf8 support but we have added a few similar helpers too: string.utfvalue, string.utfcharacter and string.utflength.

- string.utfvalue(s): returns the codepoints of the characters in the given string
- string.utfcharacter(c,...): returns a string with the characters of the given code points
- string.utflength(s): returns the length of the given string

These three functions are relative fast and don't do much checking. They can be used as building blocks for other helpers.

14.13 Extra os library functions

The os library has a few extra functions and variables: os.selfdir, os.selfarg, os.setenv, os.env, os.gettimeofday, os.type, os.name and os.uname, that we will discuss here. There are also some time related helpers in the lua namespace.

- os.selfdir is a variable that holds the directory path of the actual executable. For example: \directlua{tex.sprint(os.selfdir)}.
- os.selfarg is a table with the command line arguments.
- os.setenv(key,value) sets a variable in the environment. Passing nil instead of a value string will remove the variable.
- os.env is a hash table containing a dump of the variables and values in the process environment at the start of the run. It is writeable, but the actual environment is *not* updated automatically.
- os.gettimeofday returns the current 'Unix time', but as a float. Keep in mind that there might be platforms where this function is not available.
- os.type is a string that gives a global indication of the class of operating system. The possible values are currently windows, unix, and msdos (you are unlikely to find this value 'in the wild').
- os.name is a string that gives a more precise indication of the operating system. These possible values are not yet fixed, and for os.type values windows and msdos, the os.name values are simply windows and msdos
 - The list for the type unix is more precise: linux, freebsd, kfreebsd, cygwin, openbsd, solaris, sunos (pre-solaris), hpux, irix, macosx, gnu (hurd), bsd (unknown, but bsd-like), sysv, generic (unknown). But ... we only provide LuaMetaTeX binaries for the mainstream variants.
 - Officially we only support mainstream systems: MS Windows, linux, FreeBSD and os-x. Of course one can build LuaMeta T_EX for other systems, in which case on has to check the above.
- os.uname returns a table with specific operating system information acquired at runtime. The keys in the returned table are all string values, and their names are: sysname, machine,



14.14 The lua library functions

The lua library provides some general helpers.

- ► The newtable and newindex functions can be used to create tables with space reserved beforehand for the given amount of entries.
- The getstacktop function returns a number that can be used for diagnostic purposes.
- ► The functions getruntime, getcurrenttime, getpreciseticks and getpreciseseconds return what their name suggests.
- On MS Windows the getcodepage function returns two numbers, one for the command handler and one for the graphical user interface.
- The name of the startup file is reported by getstartupfile.
- ► The Lua version is reported by getversion.
- ► The lua.openfile function can be used instead of io.open. On MS Windows it will convert the filename to a so called wide one which means that filenames in utf8 encoding will work ok. On the other hand, names given in the codepage won't.



Primitive codes

here follows a list with all primitives and their category is shown. When the engine starts up in ini mode all primitives get defined along with some properties that makes it possible to do a reverse lookup of a combination of command code and char code. But, a primitive, being also a regular command can be redefined later on. The table below shows the original pairs but in ConTeXt some of these primitives are redefined. However, any macro that fits a command and char pair is (reported as) a primitive in logs and error messages. In the end all tokens are such a combination, The first 16 command codes are reserved for characters (the whole Unicode range can be used as char code) with specific catcodes and not mentioned in the list.

| PRIMITIVE | COMMAND CODE | CHAR CODE | ORIGIN |
|-------------------------------|------------------------------|-----------|--------|
| \ | explicit_space | 0 | tex |
| \- | discretionary | 1 | tex |
| \/ | <pre>italic_correction</pre> | 0 | tex |
| \UUskewed | math_fraction | 7 | luatex |
| \UUskewedwithdelims | ${\sf math_fraction}$ | 15 | luatex |
| \Uabove | ${\sf math_fraction}$ | 4 | luatex |
| \Uabovewithdelims | ${\sf math_fraction}$ | 12 | luatex |
| \Uatop | ${\sf math_fraction}$ | 6 | luatex |
| \Uatopwithdelims | ${\sf math_fraction}$ | 14 | luatex |
| \Uchar | convert | 14 | luatex |
| \Udelcode | <pre>define_char_code</pre> | 9 | luatex |
| \Udelcodenum | <pre>define_char_code</pre> | 10 | luatex |
| \Udelimiter | delimiter_number | 1 | luatex |
| \Udelimiterover | ${\sf math_radical}$ | 6 | luatex |
| \Udelimiterunder | ${\sf math_radical}$ | 5 | luatex |
| \Uhextensible | ${\sf math_radical}$ | 7 | luatex |
| \Uleft | math_fence | 5 | luatex |
| \Umathaccent | math_accent | 1 | luatex |
| \Umathaccentbaseheight | set_math_parameter | 2 | luatex |
| \Umathaccentvariant | set_math_parameter | 127 | luatex |
| \Umathadapttoleft | math_modifier | 4 | luatex |
| \Umathadapttoright | math_modifier | 5 | luatex |
| \Umathaxis | set_math_parameter | 1 | luatex |
| \Umathbinbinspacing | set_math_parameter | 70 | luatex |
| \Umathbinclosespacing | set_math_parameter | 73 | luatex |
| \Umathbininnerspacing | set_math_parameter | 75 | luatex |
| \Umathbinopenspacing | set_math_parameter | 72 | luatex |
| \Umathbinopspacing | set_math_parameter | 69 | luatex |
| \Umathbinordspacing | set_math_parameter | 68 | luatex |
| \Umathbinpunctspacing | set_math_parameter | 74 | luatex |
| \Umathbinrelspacing | set_math_parameter | 71 | luatex |
| \Umathbotaccentvariant | set_math_parameter | 129 | luatex |
| \Umathchar | math_char_number | 1 | luatex |



| \Umathcharclass | some_item | 25 | luatex |
|------------------------------------|--------------------|--------------|--------|
| \Umathchardef | shorthand_def | 2 | luatex |
| \Umathcharfam | some_item | 26 | luatex |
| \Umathcharnum | math_char_number | 2 | luatex |
| \Umathcharnumdef | shorthand_def | 3 | luatex |
| \Umathcharslot | some_item | 27 | luatex |
| \Umathclass | math_char_number | 3 | luatex |
| \Umathclosebinspacing | set_math_parameter | 94 | luatex |
| \Umathcloseclosespacing | set_math_parameter | 97 | luatex |
| \Umathcloseinnerspacing | set_math_parameter | 99 | luatex |
| \Umathcloseopenspacing | set_math_parameter | 96 | luatex |
| \Umathcloseopspacing | set_math_parameter | 93 | luatex |
| \Umathcloseordspacing | set_math_parameter | 92 | luatex |
| \Umathclosepunctspacing | set_math_parameter | 98 | luatex |
| \Umathcloserelspacing | set_math_parameter | 95 | luatex |
| \Umathcode | define_char_code | 6 | luatex |
| \Umathcodenum | define_char_code | 7 | luatex |
| \Umathconnectoroverlapmin | set_math_parameter | 51 | luatex |
| \Umathdegreevariant | set_math_parameter | 126 | luatex |
| \Umathdelimiterovervariant | set_math_parameter | 120 | luatex |
| \Umathdelimiterundervariant | set_math_parameter | 121 | luatex |
| \Umathdenominatorvariant | set_math_parameter | 132 | luatex |
| \Umathfractiondelsize | set_math_parameter | 25 | luatex |
| \Umathfractiondenomdown | set_math_parameter | 24 | luatex |
| \Umathfractiondenomvgap | set_math_parameter | 23 | luatex |
| \Umathfractionnumup | set_math_parameter | 22 | luatex |
| \Umathfractionnumvgap | set_math_parameter | 21 | luatex |
| \Umathfractionrule | set_math_parameter | 20 | luatex |
| \Umathfractionvariant | set_math_parameter | 124 | luatex |
| \Umathhextensiblevariant | set_math_parameter | 122 | luatex |
| \Umathinnerbinspacing | set_math_parameter | 110 | luatex |
| \Umathinnerclosespacing | set_math_parameter | 113 | luatex |
| \Umathinnerinnerspacing | set math parameter | 115 | luatex |
| \Umathinneropenspacing | set_math_parameter | 112 | luatex |
| \Umathinneropspacing | set math parameter | 109 | luatex |
| \Umathinnerordspacing | set math parameter | 108 | luatex |
| \Umathinnerpunctspacing | set math parameter | 114 | luatex |
| \Umathinnerrelspacing | set math parameter | 111 | luatex |
| \Umathlimitabovebgap | set math parameter | 29 | luatex |
| \Umathlimitabovekern | set math parameter | 30 | luatex |
| \Umathlimitabovevgap | set math parameter | 28 | luatex |
| \Umathlimitbelowbgap | set math parameter | 32 | luatex |
| \Umathlimitbelowkern | set math parameter | 33 | luatex |
| \Umathlimitbelowvgap | set math parameter | 31 | luatex |
| \Umathlimits | math modifier | 1 | luatex |
| \Umathnoaxis | math modifier | 7 | luatex |
| • | | - | |



| \Umathnolimits | math_modifier | 2 | luatex |
|-------------------------------|--------------------|-----|--------|
| \Umathnolimitsubfactor | set_math_parameter | 34 | luatex |
| \Umathnolimitsupfactor | set_math_parameter | 35 | luatex |
| \Umathnumeratorvariant | set_math_parameter | 131 | luatex |
| \Umathopbinspacing | set_math_parameter | 62 | luatex |
| \Umathopclosespacing | set_math_parameter | 65 | luatex |
| \Umathopenbinspacing | set_math_parameter | 86 | luatex |
| \Umathopenclosespacing | set_math_parameter | 89 | luatex |
| \Umathopeninnerspacing | set_math_parameter | 91 | luatex |
| \Umathopenopenspacing | set_math_parameter | 88 | luatex |
| \Umathopenopspacing | set_math_parameter | 85 | luatex |
| \Umathopenordspacing | set_math_parameter | 84 | luatex |
| \Umathopenpunctspacing | set_math_parameter | 90 | luatex |
| \Umathopenrelspacing | set math parameter | 87 | luatex |
| \Umathopenupdepth | math modifier | 11 | luatex |
| \Umathopenupheight | math modifier | 10 | luatex |
| \Umathoperatorsize | set math parameter | 4 | luatex |
| \Umathopinnerspacing | set math parameter | 67 | luatex |
| \Umathopopenspacing | set math parameter | 64 | luatex |
| \Umathopopspacing | set math parameter | 61 | luatex |
| \Umathopordspacing | set_math_parameter | 60 | luatex |
| \Umathoppunctspacing | set math parameter | 66 | luatex |
| \Umathoprelspacing | set math parameter | 63 | luatex |
| \Umathordbinspacing | set math parameter | 54 | luatex |
| \Umathordclosespacing | set math parameter | 57 | luatex |
| \Umathordinnerspacing | set math parameter | 59 | luatex |
| \Umathordopenspacing | set math parameter | 56 | luatex |
| \Umathordopspacing | set math parameter | 53 | luatex |
| \Umathordordspacing | set math parameter | 52 | luatex |
| \Umathordpunctspacing | set math parameter | 58 | luatex |
| \Umathordrelspacing | set_math_parameter | 55 | luatex |
| \Umathoverbarkern | set_math_parameter | 5 | luatex |
| \Umathoverbarrule | set_math_parameter | 6 | luatex |
| \Umathoverbarvgap | set_math_parameter | 7 | luatex |
| \Umathoverdelimiterbgap | set_math_parameter | 39 | luatex |
| \Umathoverdelimitervariant | set_math_parameter | 118 | luatex |
| \Umathoverdelimitervgap | set_math_parameter | 38 | luatex |
| \Umathoverlayaccentvariant | set_math_parameter | 130 | luatex |
| \Umathoverlinevariant | set_math_parameter | 116 | luatex |
| \Umathphantom | math_modifier | 8 | luatex |
| \Umathpunctbinspacing | set_math_parameter | 102 | luatex |
| \Umathpunctclosespacing | set_math_parameter | 105 | luatex |
| \Umathpunctinnerspacing | set_math_parameter | 107 | luatex |
| \Umathpunctopenspacing | set_math_parameter | 104 | luatex |
| \Umathpunctopspacing | set_math_parameter | 101 | luatex |
| \Umathpunctordspacing | set_math_parameter | 100 | luatex |
| | | | |



| \Umathpunctpunctspacing | set_math_parameter | 106 | luatex |
|--------------------------------|------------------------|-----|--------|
| \Umathpunctrelspacing | set_math_parameter | 103 | luatex |
| \Umathquad | set_math_parameter | 0 | luatex |
| \Umathradicaldegreeafter | set_math_parameter | 15 | luatex |
| \Umathradicaldegreebefore | set_math_parameter | 14 | luatex |
| \Umathradicaldegreeraise | set_math_parameter | 16 | luatex |
| \Umathradicalkern | set_math_parameter | 11 | luatex |
| \Umathradicalrule | set_math_parameter | 12 | luatex |
| \Umathradicalvariant | set_math_parameter | 125 | luatex |
| \Umathradicalvgap | set_math_parameter | 13 | luatex |
| \Umathrelbinspacing | set_math_parameter | 78 | luatex |
| \Umathrelclosespacing | set_math_parameter | 81 | luatex |
| \Umathrelinnerspacing | set_math_parameter | 83 | luatex |
| \Umathrelopenspacing | set_math_parameter | 80 | luatex |
| \Umathrelopspacing | set_math_parameter | 77 | luatex |
| \Umathrelordspacing | set_math_parameter | 76 | luatex |
| \Umathrelpunctspacing | set math parameter | 82 | luatex |
| \Umathrelrelspacing | set math parameter | 79 | luatex |
| \Umathskewedfractionhgap | set math parameter | 26 | luatex |
| \Umathskewedfractionvgap | set math parameter | 27 | luatex |
| \Umathspaceafterscript | set_math_parameter | 50 | luatex |
| \Umathspacebeforescript | set math parameter | 49 | luatex |
| \Umathspacingmode | set math parameter | 3 | luatex |
| \Umathstackdenomdown | set math parameter | 19 | luatex |
| \Umathstacknumup | set math parameter | 18 | luatex |
| \Umathstackvariant | set math parameter | 135 | luatex |
| \Umathstackvgap | set math parameter | 17 | luatex |
| \Umathsubscriptvariant | set math parameter | 134 | luatex |
| \Umathsubshiftdown | set math parameter | 42 | luatex |
| \Umathsubshiftdrop | set math parameter | 40 | luatex |
| \Umathsubsupshiftdown | set_math_parameter | 43 | luatex |
| \Umathsubsupvgap | set math parameter | 48 | luatex |
| \Umathsubtopmax | set math parameter | 44 | luatex |
| \Umathsupbottommin | set math parameter | 46 | luatex |
| \Umathsuperscriptvariant | set math parameter | 133 | luatex |
| \Umathsupshiftdrop | set math parameter | 41 | luatex |
| \Umathsupshiftup | set math parameter | 45 | luatex |
| \Umathsupsubbottommax | set_math_parameter | 47 | luatex |
| \Umathtopaccentvariant | set math parameter | 128 | luatex |
| \Umathunderbarkern | set math parameter | 8 | luatex |
| \Umathunderbarrule | set math parameter | 9 | luatex |
| \Umathunderbarvgap | set math parameter | 10 | luatex |
| \Umathunderdelimiterbgap | set math parameter | 37 | luatex |
| \Umathunderdelimitervariant | set math parameter | 119 | luatex |
| \Umathunderdelimitervgap | set math parameter | 36 | luatex |
| \Umathunderlinevariant | set math parameter | 117 | luatex |
| (oma chanach chilevan hanc | Je z_ma ch_par ame cer | / | Caaccx |



| \Umathvextensiblevariant | set math parameter | 123 | luatex |
|---------------------------------------|--------------------|-----|--------|
| \Umathvoid | math modifier | 9 | luatex |
| \Umiddle | math fence | 6 | luatex |
| \Unosubprescript | math script | 7 | luatex |
| \Unosubscript | math script | 5 | luatex |
| \Unosuperprescript | math script | 8 | luatex |
| \Unosuperscript | math script | 6 | luatex |
| \Uover | math fraction | 5 | luatex |
| \Uoverdelimiter | math radical | 4 | luatex |
| \Uoverwithdelims | math fraction | 13 | luatex |
| \Uradical | math radical | 1 | luatex |
| \Uright | math fence | 7 | luatex |
| \Uroot | math radical | 2 | luatex |
| \Uskewed | math fraction | 3 | luatex |
| \Uskewedwithdelims | math fraction | 11 | luatex |
| \Ustack | math choice | 1 | luatex |
| \Ustartdisplaymath | math shift cs | 2 | luatex |
| \Ustartmath | math shift cs | 0 | luatex |
| \Ustopdisplaymath | math shift cs | 3 | luatex |
| \Ustopmath | math_shift cs | 1 | luatex |
| \Ustyle | math_shirte_es | 8 | luatex |
| \Usubprescript | math_script | 4 | luatex |
| \Usubscript | math_script | 1 | luatex |
| \Usuperprescript | math_script | 3 | luatex |
| \Usuperscript | math_script | 2 | luatex |
| \Uunderdelimiter | math_seript | 3 | luatex |
| \Uvextensible | math_fence | 4 | luatex |
| \above | math_rence | 0 | tex |
| \above \abovedisplayshortskip | internal glue | 5 | tex |
| \abovedisplayskip | internal glue | 3 | tex |
| \abovedisptdyskip \abovewithdelims | math fraction | 8 | tex |
| \accent | accent | 0 | tex |
| \adjdemerits | internal int | 16 | tex |
| \adjustspacing | internal_int | 82 | luatex |
| \adjustspacingshrink | internal int | 85 | luatex |
| \adjustspacingsHep | internal int | 83 | luatex |
| \adjustspacingstep | internal int | 84 | luatex |
| \advance | arithmic | 0 | tex |
| \afterassigned | after something | 4 | luatex |
| \afterassignment | after something | 1 | tex |
| \aftergroup | after something | 0 | tex |
| \aftergrouped | after something | 3 | luatex |
| \aliased | prefix | 10 | luatex |
| \alignmark | parameter | 0 | luatex |
| \aligntab | alignment tab | 0 | luatex |
| \atendofgroup | after something | 2 | luatex |
| \a telluu i yi uup | arter_something | ۷ | tuatex |

| \atendofgrouped | after something | 5 | luatex |
|---------------------------|---------------------------------------|-----|--------|
| \atop | math fraction | 2 | tex |
| \atopwithdelims | math fraction | 10 | tex |
| \attribute | register | 1 | luatex |
| \attributedef | shorthand def | 5 | luatex |
| \automaticdiscretionary | discretionary | 2 | luatex |
| \automatichyphenpenalty | internal int | 109 | luatex |
| \automigrationmode | internal int | 113 | luatex |
| \badness | some item | 6 | tex |
| \baselineskip | internal glue | 1 | tex |
| \batchmode | set interaction | 0 | tex |
| \begincsname | cs name | 2 | luatex |
| \begingroup | begin group | 0 | tex |
| \beginlocalcontrol | begin_group begin_local | 0 | luatex |
| \beginsimplegroup | begin_tocat begin group | 1 | tex |
| \belowdisplayshortskip | internal_glue | 6 | |
| | | | tex |
| \belowdisplayskip | <pre>internal_glue internal_int</pre> | 4 | tex |
| \binoppenalty | internal_int | 9 | tex |
| \botmark | get_mark | 2 | tex |
| \botmarks | get_mark | 7 | etex |
| \boundary | boundary | 1 | luatex |
| \box | make_box | 0 | tex |
| \boxattribute | set_box_property | 10 | luatex |
| \boxdirection | set_box_property | 3 | luatex |
| \boxmaxdepth | internal_dimen | 7 | tex |
| \boxorientation | set_box_property | 4 | luatex |
| \boxtotal | set_box_property | 9 | luatex |
| \boxxmove | set_box_property | 7 | luatex |
| \boxxoffset | set_box_property | 5 | luatex |
| \boxymove | set_box_property | 8 | luatex |
| \boxyoffset | set_box_property | 6 | luatex |
| \brokenpenalty | internal_int | 8 | tex |
| \catcode | define_char_code | 0 | tex |
| \catcodetable | internal_int | 79 | luatex |
| \char | char_number | 0 | tex |
| \chardef | shorthand_def | 0 | tex |
| \cleaders | special_box | 4 | tex |
| \clearmarks | set_mark | 2 | luatex |
| \clubpenalties | set_specification | 0 | etex |
| \clubpenalty | internal_int | 5 | tex |
| \copy | make_box | 1 | tex |
| \count | register | 0 | tex |
| \countdef | shorthand_def | 4 | tex |
| \cr | end_template | 4 | tex |
| \crampeddisplaystyle | math_style | 1 | luatex |
| \crampedscriptscriptstyle | math_style | 7 | luatex |



| \crampedscriptstyle | math style | 5 | luatex |
|--------------------------------------|---|---------|--------|
| \crampedtextstyle | math style | 3 | luatex |
| \crcr | end template | 5 | tex |
| \csname | cs name | 0 | tex |
| \csstring | convert | 9 | luatex |
| \currentgrouplevel | some item | 10 | etex |
| \currentgrouptype | some item | 11 | etex |
| \currentifbranch | some item | 14 | etex |
| \currentiflevel | some item | 12 | etex |
| \currentiftype | some_item | 13 | etex |
| \day | internal int | 20 | tex |
| \deadcycles | set page property | 8 | tex |
| \def | def | 1 | tex |
| \defaulthyphenchar | internal int | - 55 | tex |
| \defaultskewchar | internal int | 56 | tex |
| \defcsname | def | 5 | luatex |
| \delcode | define char code | 8 | tex |
| \delimiter | delimiter_number | 0 | tex |
| \delimiter \delimiterfactor | internal int | 17 | tex |
| \delimiterractor \delimitershortfall | internat_int | 10 | tex |
| \detokenize | the | 3 | etex |
| \dimen | register | 2 | tex |
| \dimendef | shorthand def | 6 | tex |
| \dimensiondef | shorthand def | 12 | luatex |
| \dimexpr | some item | 41 | etex |
| \directlua | convert | 41 | luatex |
| \discretionary | discretionary | 9 | tex |
| _ | • | | - |
| \displayindent | <pre>internal_dimen math_modifier</pre> | 15 0 | tex |
| \displaylimits | math_modifier | 0 | tex |
| \displaystyle | math_style | 0 | tex |
| \displaywidowpenalties | set_specification | • | etex |
| \displaywidowpenalty | internal_int | 7 | tex |
| \displaywidth | internal_dimen | 14 | tex |
| \divide | arithmic | 2 | tex |
| \doublehyphendemerits | internal_int | 14 | tex |
| \dp | set_box_property | 2 | tex |
| \dump | end_job | 1 | tex |
| \edef | def | 0 | tex |
| \edefcsname | def | 4 | luatex |
| \efcode | set_font_property | 4 | luatex |
| \else | if_test | 3 | tex |
| \emergencystretch | internal_dimen | 18 | tex |
| \end | end_job | 0 | tex |
| \endcsname | end_cs_name | 0 | tex |
| \endgroup | end_group | 0 | tex |
| \endinput | input | 1 | tex |
| | | | |



| \endlinechar | internal int | 57 | tex |
|---------------------------|--------------------------------|----------|--------------|
| \endlocalcontrol | end local | 0 | luatex |
| \endsimplegroup | end group | 1 | tex |
| \enforced | prefix | 12 | luatex |
| \eqno | equation_number | 1 | tex |
| \errhelp | internal toks | 9 | tex |
| \errmessage | message | 1 | tex |
| \errorcontextlines | internal int | 65 | tex |
| \errorstopmode | set interaction | 3 | tex |
| \escapechar | internal int | 54 | tex |
| \etoksapp | combine toks | 1 | luatex |
| \etokspre | combine toks | 3 | luatex |
| \everycr | internal toks | 7 | tex |
| \everydisplay | internal toks | 3 | tex |
| \everyeof | internal toks | 10 | etex |
| \everyhbox | internal toks | 4 | tex |
| \everyjob | internal toks | 6 | tex |
| \everymath | internal toks | 2 | tex |
| \everypar | internal toks | 1 | tex |
| \everytab | internal toks | 8 | luatex |
| \everyvbox | internal toks | 5 | tex |
| \exceptionpenalty | internal int | 111 | luatex |
| \exhyphenchar | internal int | 81 | tex |
| \exhyphenenalty | internal int | 4 | tex |
| \expand | expand after | 9 | luatex |
| \expandafter | expand_after | 9 | tex |
| \expandafterpars | expand_after | 6 | luatex |
| \expandafterspaces | expand_after | 5 | luatex |
| \expandcstoken | expand_after | 8 | luatex |
| \expanded | convert | 7 | luatex |
| \expanded \expandtoken | expand_after | 7 | luatex |
| \explicitdiscretionary | discretionary | 1 | luatex |
| \explicithyphenpenalty | internal int | 110 | luatex |
| \fam | internal int | 53 | tex |
| \fi | if test | 2 | tex |
| \finalhyphendemerits | internal int | 15 | tex |
| \firstmark | get mark | 1 | tex |
| \firstmarks | get mark | 6 | etex |
| \firstvalidlanguage | internal int | 108 | luatex |
| \floatingpenalty | internal int | 51 | tex |
| \font | define font | 0 | tex |
| \fontchardp | some item | 20 | etex |
| \fontcharht | _ | 19 | |
| \fontcharic | some_item | 21 | etex |
| \fontcharwd | <pre>some_item some item</pre> | 21 18 | etex etex |
| | _ | | |
| \fontdimen | set_font_property | 5 | tex |



| \fontid | some item | 17 | luatex |
|-------------------------|---------------------------|----|--------|
| \fontname | convert | 16 | tex |
| \fontspecifiedname | convert | 17 | tex |
| \fontspecifiedsize | some_item | 22 | luatex |
| \formatname | convert | 19 | luatex |
| \frozen | prefix | 0 | luatex |
| \futuredef | let | 3 | luatex |
| \futureexpand | expand after | 2 | luatex |
| \futureexpandis | expand after | 3 | luatex |
| \futureexpandisap | expand after | 4 | luatex |
| \futurelet | let | 2 | tex |
| \gdef | def | 3 | tex |
| \gdefcsname | def | 7 | luatex |
| \gleaders | special box | 6 | luatex |
| \glet | let | Θ | luatex |
| \gletcsname | let | 11 | luatex |
| \glettonothing | let | 13 | luatex |
| \global | prefix | 6 | tex |
| \globaldefs | internal int | 52 | tex |
| \glueexpr | some item | 42 | etex |
| \glueshrink | some_item | 37 | etex |
| \glueshrinkorder | some_item | 16 | etex |
| \gluespecdef | shorthand_def | 13 | luatex |
| \gluestretch | some_item | 36 | etex |
| \gluestretchorder | some_item | 15 | etex |
| \gluetomu | some_item | 39 | etex |
| \glyph | char_number | 1 | tex |
| \glyphdatafield | internal_int | 72 | luatex |
| \glyphoptions | internal_int | 75 | luatex |
| \glyphscale | internal_int | 69 | luatex |
| \glyphscriptfield | <pre>internal_int</pre> | 74 | luatex |
| \glyphscriptscale | internal_int | 77 | luatex |
| \glyphscriptscriptscale | internal_int | 78 | luatex |
| \glyphstatefield | internal_int | 73 | luatex |
| \glyphtextscale | internal_int | 76 | luatex |
| \glyphxoffset | internal_dimen | 19 | luatex |
| \glyphxscale | internal_int | 70 | luatex |
| \glyphyoffset | internal_dimen | 20 | luatex |
| \glyphyscale | internal_int | 71 | luatex |
| \gtoksapp | combine_toks | 4 | luatex |
| \gtokspre | combine_toks | 6 | luatex |
| \halign | halign | 0 | tex |
| \hangafter | <pre>internal_int</pre> | 50 | tex |
| \hangindent | <pre>internal_dimen</pre> | 17 | tex |
| \hbadness | <pre>internal_int</pre> | 26 | tex |
| \hbox | make_box | 10 | tex |

| \hccode | define char code | 4 | luatex |
|------------------------------|-------------------|---------|--------|
| \hfil | hskip | 0 | tex |
| \hfill | hskip | 1 | tex |
| \hfilneg | hskip | 3 | tex |
| \hfuzz | internal dimen | 8 | tex |
| \hjcode | hyphenation | 7 | luatex |
| \holdinginserts | internal int | 64 | tex |
| \hpack | make box | 7 | luatex |
| \hrule | hrule | 0 | tex |
| \hsize | internal dimen | 3 | tex |
| \hskip | hskip | 4 | tex |
| \hss | hskip | 2 | tex |
| \ht | set_box_property | 1 | tex |
| \hyphenation | hyphenation | 0 | tex |
| \hyphenationmin | hyphenation | 6 | luatex |
| \hyphenationmode | internal int | 61 | luatex |
| \hyphendtionmode \hyphenchar | set font property | 0 | tex |
| \hyphenenalty | internal int | 3 | tex |
| \if | if test | 7 | tex |
| \ifabsdim | if test | , 11 | luatex |
| \ifabsnum | if test | 9 | luatex |
| \ifarguments | if test | 44 | luatex |
| \ifboolean | - | 44 | luatex |
| | if_test | 32 | |
| \ifcase | if_test | | tex |
| \ifcat | if_test | 8 20 | tex |
| \ifchkdim | if_test | 29 | luatex |
| \ifchknum | if_test | 26 | luatex |
| \ifcmpdim | if_test | 31 | luatex |
| \ifcmpnum | if_test | 28 | luatex |
| \ifcondition | if_test | 37 | luatex |
| \ifcsname | if_test | 34 | etex |
| \ifcstok | if_test | 22 | luatex |
| \ifdefined | if_test | 33 | etex |
| \ifdim | if_test | 12 | tex |
| \ifdimval | if_test | 30 | luatex |
| \ifempty | if_test | 39 | luatex |
| \iffalse | if_test | 25 | tex |
| \ifflags | if_test | 38 | luatex |
| \iffontchar | if_test | 36 | etex |
| \ifhastok | if_test | 47 | luatex |
| \ifhastoks | if_test | 48 | luatex |
| \ifhasxtoks | if_test | 49 | luatex |
| \ifhbox | if_test | 19 | tex |
| \ifhmode | if_test | 15 | tex |
| \ifincsname | if_test | 35 | luatex |
| \ifinner | if_test | 17 | tex |
| | | | |



| \ifinsert | if_test | 50 | luatex |
|---------------------------------|---|---------|--------|
| \ifmathparameter | if_test | 42 | luatex |
| \ifmathstyle | if_test | 43 | luatex |
| \ifmmode | if_test | 16 | tex |
| \ifnum | if_test | 10 | tex |
| \ifnumval | if_test | 27 | luatex |
| \ifodd | if_test | 13 | tex |
| \ifparameter | if_test | 46 | luatex |
| \ifparameters | if_test | 45 | luatex |
| \ifrelax | if_test | 40 | luatex |
| \iftok | if_test | 21 | luatex |
| \iftrue | if test | 24 | tex |
| \ifvbox | if test | 20 | tex |
| \ifvmode | if test | 14 | tex |
| \ifvoid | if test | 18 | tex |
| \ifx | if test | 23 | tex |
| \ignorearguments | ignore_something | 2 | luatex |
| \ignorepars | ignore something | 1 | luatex |
| \ignorespaces | ignore something | 0 | tex |
| \immediate | prefix | 11 | luatex |
| \immutable | prefix | 2 | luatex |
| \indent | begin paragraph | 1 | tex |
| \initcatcodetable | catcode_table | 1 | luatex |
| \input | input | 0 | tex |
| \inputlineno | some item | 5 | tex |
| \insert | insert | 0 | tex |
| \insertbox | make box | 11 | luatex |
| \insertcopy | make box | 12 | luatex |
| \insertdepth | set page property | 15 | luatex |
| \insertdistance | set_page_property | 11 | luatex |
| \insertheight | set_page_property | 14 | luatex |
| \insertheights | set page property | 10 | luatex |
| \insertlimit | set page property | 13 | luatex |
| \insertmode | set auxiliary | 4 | luatex |
| \insertmultiplier | set page property | 12 | luatex |
| \insertpenalties | set page property | 9 | tex |
| \insertprogress | some item | 30 | luatex |
| \insertunbox | un vbox | 11 | luatex |
| \insertuncopy | un vbox | 12 | luatex |
| \insertwidth | set page property | 16 | luatex |
| \instance | prefix | 5 | luatex |
| \integerdef | shorthand def | 11 | luatex |
| \integerder \interactionmode | set auxiliary | 3 | etex |
| | | | |
| \interlinepenalties | <pre>set_specification internal int</pre> | 0 12 | etex |
| \interlinepenalty | internal_int | 13 | tex |
| \jobname | convert | 18 | tex |



| \kern | kern | Θ | tex |
|------------------------|-------------------|-----|--------|
| \language | internal int | 59 | tex |
| \lastarguments | some item | 28 | luatex |
| \lastbox | make box | 3 | tex |
| \lastchkdim | some item | 45 | etex |
| \lastchknum | some item | 44 | etex |
| \lastkern | some item | 1 | tex |
| \lastlinefit | internal int | 88 | etex |
| \lastnamedcs | cs name | 1 | luatex |
| \lastnodesubtype | some item | 4 | luatex |
| \lastnodetype | some item | 3 | etex |
| \lastpenalty | some item | 0 | tex |
| \lastskip | some item | 2 | tex |
| \lccode | define char code | 1 | tex |
| \leaders | special box | 3 | tex |
| \left | math fence | 1 | tex |
| \lefthyphenmin | internal int | 62 | tex |
| \leftmarginkern | some item | 31 | luatex |
| \leftskip | internal glue | 7 | tex |
| \legno | equation number | 0 | tex |
| \let | let | 1 | tex |
| \letcharcode | let | 4 | luatex |
| \letcsname | let | 10 | luatex |
| \letfrozen | let | 8 | luatex |
| \letprotected | let | 6 | luatex |
| \lettonothing | let | 12 | luatex |
| \limits | math modifier | 1 | tex |
| \linedirection | internal int | 119 | luatex |
| \linepar | undefined cs | 0 | luatex |
| \linepenalty | internal int | 2 | tex |
| \lineskip | internal_glue | 0 | tex |
| \lineskiplimit | internal dimen | 2 | tex |
| \localbrokenpenalty | internal int | 67 | luatex |
| \localcontrol | begin_local | 1 | luatex |
| \localcontrolled | begin_local | 2 | luatex |
| \localinterlinepenalty | internal int | 66 | luatex |
| \localleftbox | special_box | 1 | luatex |
| \localrightbox | special_box | 2 | luatex |
| \long | prefix | 14 | tex |
| \looseness | internal_int | 18 | tex |
| \lower | vmove | 0 | tex |
| \lowercase | case shift | 0 | tex |
| \lpcode | set_font_property | 2 | luatex |
| \luabytecode | convert | 6 | luatex |
| \luabytecodecall | lua_function_call | 1 | luatex |
| \luacopyinputnodes | internal_int | 112 | luatex |



| \luadef | shorthand def | 10 | luatex |
|------------------------|-------------------|-----|--------|
| \luaescapestring | convert | 15 | luatex |
| \luafunction | convert | 5 | luatex |
| \luafunctioncall | lua function call | 0 | luatex |
| \luatexbanner | convert | 20 | luatex |
| \luatexrevision | some item | 9 | luatex |
| \luatexversion | some item | 8 | luatex |
| \mark | set mark | 0 | tex |
| \marks | set mark | 1 | etex |
| \mathaccent | math accent | 0 | tex |
| \mathbin | math component | 2 | tex |
| \mathchar | math char number | 0 | tex |
| \mathchardef | shorthand def | 1 | tex |
| \mathchoice | math choice | 0 | tex |
| \mathclose | math_component | 5 | tex |
| \mathcode | define char code | 5 | tex |
| \mathdelimitersmode | internal int | 101 | luatex |
| \mathdirection | internal int | 118 | luatex |
| \mathdisplayskipmode | internal int | 92 | luatex |
| \matheqnogapstep | internal int | 91 | luatex |
| \mathflattenmode | internal int | 103 | luatex |
| \mathinner | math component | 7 | tex |
| \mathitalicsmode | internal int | 99 | luatex |
| \mathnolimitsmode | internal int | 96 | luatex |
| \mathop | math component | 1 | tex |
| \mathopen | math component | 4 | tex |
| \mathord | math component | 0 | tex |
| \mathpenaltiesmode | internal int | 100 | luatex |
| \mathpunct | math component | 6 | tex |
| \mathrel | math component | 3 | tex |
| \mathrulesfam | internal int | 98 | luatex |
| \mathrulesmode | internal int | 97 | luatex |
| \mathrulethicknessmode | internal int | 102 | luatex |
| \mathscale | some item | 23 | luatex |
| \mathscriptboxmode | internal int | 94 | luatex |
| \mathscriptcharmode | internal int | 95 | luatex |
| \mathscriptsmode | internal_int | 93 | luatex |
| \mathstyle | some item | 24 | luatex |
| \mathsurround | internal_dimen | 1 | tex |
| \mathsurroundmode | internal_int | 104 | luatex |
| \mathsurroundskip | internal_glue | 16 | luatex |
| \maxdeadcycles | internal_int | 49 | tex |
| \maxdepth | internal_dimen | 5 | tex |
| \meaning | convert | 11 | tex |
| \meaningfull | convert | 12 | tex |
| \meaningless | convert | 13 | tex |
| | | | |



| \medmuskip | internal mu glue | 2 | tex |
|-------------------------|------------------|---------|------------|
| \message | message | 0 | tex |
| \middle | math fence | 2 | tex |
| \mkern | mkern | _ 0 | tex |
| \month | internal int | 21 | tex |
| \moveleft | hmove | 1 | tex |
| \moveright | hmove | _ 0 | tex |
| \mskip | mskip | 0 | tex |
| \muexpr | some item | 43 | etex |
| \mugluespecdef | shorthand def | 14 | luatex |
| \multiply | arithmic | 1 | tex |
| \muskip | register | 4 | tex |
| \muskipdef | shorthand def | 8 | tex |
| \mutable | prefix | 3 | luatex |
| \mutoglue | some item | 38 | etex |
| \newlinechar | internal int | 58 | tex |
| \noalign | end template | 3 | tex |
| \noaligned | prefix | 4 | luatex |
| \noboundary | boundary | 0 | luatex |
| \noexpand | no expand | 0 | tex |
| \nohrule | hrule | 1 | luatex |
| \noindent | begin_paragraph | 0 | tex |
| \nolimits | math modifier | 2 | tex |
| \nonscript | math_modifier | 0 | tex |
| \nonstopmode | set interaction | 1 | tex |
| \norelax | relax | 1114113 | luatex |
| \normalizelinemode | internal_int | 1114113 | luatex |
| | internal int | 68 | luatex |
| \nospaces \novrule | vrule | 1 | luatex |
| \nulldelimiterspace | internal_dimen | 11 | tex |
| \nullfont | set_font | 0 | tex |
| \number | convert | 0 | tex |
| \numericscale | some item | 46 | etex |
| \numexpr | some_item | 40 | etex |
| \omit | end template | 2 | tex |
| \or | if test | 4 | tex |
| \ordlimits | math_modifier | 3 | tex |
| \orelse | if test | 5 | luatex |
| \orunless | if test | 6 | luatex |
| \outer | prefix | 15 | tex |
| \output | internal toks | 0 | tex |
| \output \outputbox | internal int | 80 | luatex |
| • | internal int | 48 | |
| \outputpenalty \over | math fraction | 48 1 | tex |
| \overfullrule | internal dimen | 16 | tex tex |
| | - | | |
| \overline | math_component | 9 | tex |



| \overloaded | prefix | 9 | luatex |
|----------------------|---------------------------|---------|--------|
| \overloadmode | internal int | 120 | luatex |
| \overshoot | some item | 7 | tex |
| \overwithdelims | math fraction | 9 | tex |
| \pagedepth | set page property | 7 | tex |
| \pagediscards | un vbox | 3 | etex |
| \pagefilllstretch | set_page_property | 5 | tex |
| \pagefillstretch | set_page_property | 4 | tex |
| \pagefilstretch | set page property | 3 | tex |
| \pagegoal | set_page_property | 0 | tex |
| \pageshrink | set_page_property | 6 | tex |
| \pagestretch | set page property | 2 | tex |
| \pagetotal | set_page_property | 1 | tex |
| \par | end_paragraph | 1114112 | tex |
| \parametercount | some_item | 29 | luatex |
| \parattr | begin_paragraph | 5 | luatex |
| \pardirection | internal_int | 116 | luatex |
| \parfillleftskip | internal_glue | 14 | tex |
| \parfillskip | <pre>internal_glue</pre> | 15 | tex |
| \parindent | <pre>internal_dimen</pre> | Θ | tex |
| \parshape | set_specification | 0 | tex |
| \parshapedimen | some_item | 35 | etex |
| \parshapeindent | some_item | 34 | etex |
| \parshapelength | some_item | 33 | etex |
| \parskip | internal_glue | 2 | tex |
| \patterns | hyphenation | 1 | tex |
| \pausing | internal_int | 28 | tex |
| \penalty | penalty | Θ | tex |
| \permanent | prefix | 1 | luatex |
| \postdisplaypenalty | internal_int | 12 | tex |
| \postexhyphenchar | hyphenation | 5 | luatex |
| \posthyphenchar | hyphenation | 3 | luatex |
| \prebinoppenalty | internal_int | 106 | luatex |
| \predisplaydirection | <pre>internal_int</pre> | 87 | etex |
| \predisplaygapfactor | <pre>internal_int</pre> | 105 | luatex |
| \predisplaypenalty | internal_int | 11 | tex |
| \predisplaysize | internal_dimen | 13 | tex |
| \preexhyphenchar | hyphenation | 4 | luatex |
| \prehyphenchar | hyphenation | 2 | luatex |
| \prerelpenalty | <pre>internal_int</pre> | 107 | luatex |
| \pretolerance | <pre>internal_int</pre> | 0 | tex |
| \prevdepth | set_auxiliary | 1 | tex |
| \prevgraf | set_auxiliary | 2 | tex |
| \protected | prefix | 8 | etex |
| \protrudechars | <pre>internal_int</pre> | 86 | luatex |
| \protrusionboundary | boundary | 2 | luatex |
| | | | |



| \pxdimen | internal_dimen | 21 | luatex |
|-------------------------------------|-------------------------|---------|--------|
| \quitvmode | begin paragraph | 2 | luatex |
| \radical | math radical | 0 | tex |
| \raise | vmove | 1 | tex |
| \relax | relax | 1114112 | tex |
| \relpenalty | internal int | 10 | tex |
| \right | math fence | 3 | tex |
| \righthyphenmin | internal int | 63 | tex |
| \rightmarginkern | some item | 32 | luatex |
| \rightskip | internal glue | 8 | tex |
| \romannumeral | convert | 10 | tex |
| \rpcode | set_font_property | 3 | luatex |
| \savecatcodetable | catcode_table | 0 | luatex |
| \savinghyphcodes | internal int | 90 | etex |
| \savingvdiscards | internat_int | 89 | etex |
| \scaledfontdimen | - | 6 | |
| \scarteuronturmen \scantextokens | set_font_property | 3 | tex |
| · | input | | luatex |
| \scantokens | input | 2 | etex |
| \scriptfont | define_family | 1 | tex |
| \scriptscriptfont | define_family | 2 | tex |
| \scriptscriptstyle | math_style | 6 | tex |
| \scriptspace | internal_dimen | 12 | tex |
| \scriptstyle | math_style | 4 | tex |
| \scrollmode | set_interaction | 2 | tex |
| \setbox | set_box | 0 | tex |
| \setfontid | internal_int | 60 | luatex |
| \setlanguage | internal_int | 59 | tex |
| \sfcode | define_char_code | 3 | tex |
| \shipout | special_box | 0 | tex |
| \show | xray | 0 | tex |
| \showbox | xray | 1 | tex |
| \showboxbreadth | internal_int | 23 | tex |
| \showboxdepth | internal_int | 24 | tex |
| \showgroups | xray | 4 | etex |
| \showifs | xray | 6 | etex |
| \showlists | xray | 3 | tex |
| \shownodedetails | internal_int | 25 | tex |
| \showthe | xray | 2 | tex |
| \showtokens | xray | 5 | etex |
| \skewchar | set_font_property | 1 | tex |
| \skip | register | 3 | tex |
| \skipdef | shorthand_def | 7 | tex |
| \snapshotpar | begin_paragraph | 4 | luatex |
| \spacefactor | set_auxiliary | 0 | tex |
| \spaceskip | internal_glue | 12 | tex |
| \span | <pre>end_template</pre> | 1 | tex |
| | | | |



| \splitbotmark | get mark | 4 | tex |
|---------------------|------------------|-----|--------|
| \splitbotmarks | get mark | 9 | etex |
| \splitdiscards | un vbox | 4 | etex |
| \splitfirstmark | get mark | 3 | tex |
| \splitfirstmarks | get mark | 8 | etex |
| \splitmaxdepth | internal dimen | 6 | tex |
| \splittopskip | internal glue | 10 | tex |
| \string | convert | 8 | tex |
| \supmarkmode | internal int | 115 | luatex |
| \swapcsvalues | let | 5 | luatex |
| \tabskip | internal glue | 11 | tex |
| \textdirection | internal int | 117 | luatex |
| \textfont | define family | 0 | tex |
| \textstyle | math style | 2 | tex |
| \the | the | 0 | tex |
| \thewithoutunit | the | 1 | luatex |
| \thewithproperty | the | 2 | luatex |
| \thickmuskip | internal mu glue | 3 | tex |
| \thinmuskip | internal mu glue | 1 | tex |
| \time | internal int | 19 | tex |
| \todimension | convert | 3 | tex |
| \tointeger | convert | 1 | tex |
| \tokenized | input | 4 | luatex |
| \toks | register | 5 | tex |
| \toksapp | combine toks | 0 | luatex |
| \toksdef | shorthand_def | 9 | tex |
| \tokspre | combine toks | 2 | luatex |
| \tolerance | internal int | 1 | tex |
| \tolerant | prefix | 7 | luatex |
| \topmark | get mark | 0 | tex |
| \topmarks | get mark | 5 | etex |
| \topskip | internal glue | 9 | tex |
| \toscaled | convert | 2 | tex |
| \tpack | make box | 5 | luatex |
| \tracingalignments | internal int | 45 | etex |
| \tracingassigns | internal int | 39 | etex |
| \tracingcommands | internal int | 36 | tex |
| \tracingfonts | internal int | 38 | luatex |
| \tracinggroups | internal int | 40 | etex |
| \tracinghyphenation | internal int | 46 | luatex |
| \tracingifs | internal int | 41 | etex |
| \tracinglevels | internal int | 43 | etex |
| \tracinglostchars | internal int | 35 | tex |
| \tracingmacros | internal int | 30 | tex |
| \tracingmath | internal int | 42 | luatex |
| \tracingnesting | internal int | 44 | etex |
| 3 3 | _ | | |

| \tracingonline | internal_int | 29 | tex |
|--------------------|---------------------------|----|--------|
| \tracingoutput | internal_int | 34 | tex |
| \tracingpages | internal_int | 33 | tex |
| \tracingparagraphs | internal_int | 32 | tex |
| \tracingrestores | internal_int | 37 | tex |
| \tracingstats | internal_int | 31 | tex |
| \uccode | define_char_code | 2 | tex |
| \uchyph | internal_int | 47 | tex |
| \undent | begin_paragraph | 3 | luatex |
| \underline | math_component | 8 | tex |
| \unexpanded | the | 4 | etex |
| \unhbox | un_hbox | 0 | tex |
| \unhcopy | un_hbox | 1 | tex |
| \unhpack | un_hbox | 2 | tex |
| \unkern | remove_item | 0 | tex |
| \unless | expand_after | 1 | etex |
| \unletfrozen | let | 9 | luatex |
| \unletprotected | let | 7 | luatex |
| \unpenalty | remove_item | 1 | tex |
| \unskip | remove_item | 2 | tex |
| \unvbox | un_vbox | 0 | tex |
| \unvcopy | un_vbox | 1 | tex |
| \unvpack | un_vbox | 2 | tex |
| \uppercase | case_shift | 1 | tex |
| \vadjust | vadjust | 0 | tex |
| \valign | valign | 0 | tex |
| \vbadness | internal_int | 27 | tex |
| \vbox | make_box | 9 | tex |
| \vcenter | vcenter | 0 | tex |
| \vfil | vskip | 0 | tex |
| \vfill | vskip | 1 | tex |
| \vfilneg | vskip | 3 | tex |
| \vfuzz | internal dimen | 9 | tex |
| \vpack | make_box | 6 | luatex |
| \vrule | vrule | 0 | tex |
| \vsize | <pre>internal_dimen</pre> | 4 | tex |
| \vskip | vskip | 4 | tex |
| \vsplit | make box | 4 | tex |
| \vss | vskip | 2 | tex |
| \vtop | make box | 8 | tex |
| \wd | set box property | 0 | tex |
| \widowpenalties | set specification | 0 | etex |
| \widowpenalty | internal int | 6 | tex |
| \wordboundary | _ boundary | 3 | luatex |
| \wrapuppar | begin_paragraph | 6 | luatex |
| \xdef | def | 2 | tex |
| | | | |



| \xdefcsname | def | 6 | luatex |
|-------------|---------------|----|--------|
| \xleaders | special_box | 5 | tex |
| \xspaceskip | internal_glue | 13 | tex |
| \xtoksapp | combine_toks | 5 | luatex |
| \xtokspre | combine_toks | 7 | luatex |
| \year | internal_int | 22 | tex |



Topics

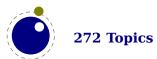
| a | conditions 56 |
|-------------------------|-----------------------------|
| Aleph 30,63 | dimensions 54 |
| adjust 133 | numbers 54 |
| attributes 44, 152, 194 | tokens 55 |
| | configuration 213 |
| b | convert commands 193 |
| banner 39 | csnames 31 |
| boundaries 81 | |
| boundary 137 | d |
| boxes 15, 44, 197 | dimensions 54 |
| split 198 | direct nodes 158 |
| bytecodes 181 | directions 63, 138 |
| | discretionaries 94, 96, 133 |
| C | |
| callbacks 169 | e |
| building pages 171 | ε-T _E X 28 |
| contributions 171, 173 | engines 27 |
| dump 177 | errors 204 |
| errors 178 | escaping 47 |
| files 178 | exceptions 92 |
| fonts 174, 179 | expansion 52 |
| format file 170 | suppress 79 |
| hyphenation 176 | |
| inserts 171 | f |
| job run <i>177</i> | files |
| jobname 170 | binary 31 |
| kerning 176 | names 62 |
| ligature building 176 | writing 63 |
| linebreaks 172,173 | fonts 63, 79 |
| log file 170 | current 82 |
| math 177 | define 82 |
| opening files 170 | defining 206 |
| output 175 | extend 82 |
| packing 174, 175 | id <i>82</i> |
| rules 175 | used <i>293</i> |
| warnings 178 | |
| whatsits 179 | g |
| wrapping up 178 | getstartupfile 181 |
| catcodes 49 | getversion 181 |
| characters 85 | glue 134 |
| codes <i>196</i> | gluespec 135 |
| command line 35 | glyphs 85, 136 |



| h | m |
|-------------------------|----------------------------|
| hash 206 | MetaPost 223 |
| helpers 203 | mplib <i>223</i> |
| history 27 | macros 219 |
| hyphenation 61,85,90,92 | main loop 90 |
| discretionaries 94 | marks 51,133 |
| exceptions 92 | math 63, 101 |
| how it works 94 | accents 118,123 |
| patterns 92 | codes 123 |
| tracing 90 | cramped 104 |
| | delimiters 120, 122 |
| i | extensibles 120 |
| io 214 | fences 117 |
| images | flattening 125 |
| MetaPost 223 | fractions 121 |
| mplib 223 | italics 115 |
| initialization 35, 206 | kerning 115 |
| insertions 132 | last line 124 |
| | limits 114 |
| k | nodes 134,138 |
| kerning 95 | parameters 106, 107, 198 |
| kerns 135 | penalties 117 |
| suppress 79 | radicals 119 |
| •• | scripts 115, 120, 125 |
| 1 | spacing 104, 111, 112, 114 |
| Lua 15 | stacks 104 |
| extensions 37 | styles 103, 104, 124, 125 |
| interpreter 35 | text 125 |
| libraries 37 | tracing 126 |
| modules 37 | Unicode 101 |
| languages 61,85 | memory 31 |
| library 96 | - J |
| last items 194 | n |
| leaders 61 | nesting 200, 212 |
| libraries | newline 32 |
| lua <i>181</i> | nodes 15, 43, 129 |
| status 182 | adjust 133 |
| tex 191 | attributes 152 |
| texconfig 213 | boundary 137 |
| texio <i>214</i> | direct 158 |
| token 215 | direction 138 |
| ligatures 95 | discretionaries 133 |
| suppress 79 | functions 145 |
| linebreaks 96, 211 | glue 134, 135 |
| lists 131, 199 | glyph 136 |
| | 3-J P 200 |



| insertions 132 | spaces |
|------------------------|---------------------|
| kerns <i>135</i> | suppress 81 |
| lists 131 | splitting 59 |
| marks 133 | synctex 213 |
| math 134, 138 | J |
| paragraphs 137 | t |
| penalty 136 | T _E X 27 |
| properties 165 | tables 181 |
| rules 131 | testing 38 |
| text 130 | text |
| numbers 54 | math 125 |
| numbers 54 | tokens 55, 215 |
| | |
| 0 | scanning 50 |
| Omega 63 | tracing 61 |
| output 59 | |
| | u |
| p | Unicode 40, 41 |
| pdf | math 101 |
| analyze 233 | |
| memory streams 237 | V |
| objects 233 | vcentering 44 |
| pdfe <i>233</i> | version 39 |
| pdfT _E X 29 | |
| pages 198, 212 | W |
| paragraphs 96,137 | web2c <i>30</i> |
| reset 211 | |
| parameters | |
| internal 191 | |
| math 198 | |
| patterns 92 | |
| penalty 136 | |
| primitives 206 | |
| printing 201 | |
| properties 165 | |
| protrusion 81 | |
| suppress 79 | |
| | |
| r | |
| registers 194, 197 | |
| bytecodes 181 | |
| rules 59, 131 | |
| | |
| S | |
| shipout 212 | |
| space 32 | |
| - | |



Primitives

This register contains the primitives that are mentioned in the manual. There are of course many more primitives. The LuaTFX primitives are typeset in bold.

\abovedisplayskip 114 \currentiftype 129 \abovewithdelims 121 \accent 90 \adjustspacing 29, 30, 75 \adjustspacingshrink 29 \adjustspacingstep 29 \adjustspacingstretch 29 **\aftergrouped** [entry not flushed], 52 \aliased 69 **\alignmark** [entry not flushed],51 **\aligntab** [entry not flushed],51 \atop 104,106 \atopwithdelims 104\attribute 194 \arrowvert \attributedef 194\automatichyphenpenalty 90\batchmode 214 \dp 41 **\begincsname** [entry not flushed], 50 \begingroup 104 \belowdisplayskip 114 \boundary [entry not flushed], 61, 137 \box 41 \catcode 31, 39, 40, 196 \catcodetable [entry not flushed], 49, \char 18, 40, 80, 90, 92, 136 \chardef 40,92,219,220 \clearmarks [entry not flushed],51 \clubpenalties 211 \copy 41 \count 37, 41, 44, 194 \countdef 41,194 \crampedscriptstyle 105 \csname 50,52\csstring [entry not flushed],50 \currentiftype [entry not flushed],62

\defcsname [entry not flushed],52 \delcode 31, 101, 196, 197 \delimiter 101 \detokenize 216 \dimen 37,41,194 **\dimendef** [entry not flushed] \dimendef 41 \dimendef 70 \dimendef 194 \directlua [entry not flushed] \directlua 15 \directlua 39,46,47,201,206,207 \discretionary 18,90,92,94,133 \displaystyle 111 \displaywidowpenalties 212 \edef 48, 52, 216 **\edefcsname** [entry not flushed], 52 \efcode 29, 40, 74 \endgroup 104

\endinput 215 \endlinechar 28,50,201,203 \enforced 70 \errhelp 204 \errmessage 204 **\etoksapp** [entry not flushed],50 **\etokspre** [entry not flushed], 50 \everyeof 50 \everyjob 36 \exceptionpenalty 93 \exhyphenchar 91 \exhyphenpenalty 91,94,133 \expandafter 52\expanded [entry not flushed], 29, 52 \explicithyphenpenalty 90



\firstvalidlanguage 86 \fontdimen 80 **\fontid** [entry not flushed], 79 **\formatname** 207**frozen** [entry not flushed], 58, 69, 113 \futureexpand [entry not flushed],52 \futureexpandis [entry not flushed],52 \futureexpandisap [entry not flushed], 52

\gleaders [entry not flushed], 61 **\glet** [entry not flushed],51 \glettonothing [entry not flushed],51 $\$ \qlobal 69\glyph [entry not flushed],80 \glyphdata [entry not flushed],83 \glyphoptions [entry not flushed],79 **\glyphscript** [entry not flushed],83 **\glyphstate** [entry not flushed],83 \glyphxoffset [entry not flushed], 80 \glyphxscale [entry not flushed],80 \glyphyoffset [entry not flushed],80 **\glyphyscale** [entry not flushed],80 \gtoksapp [entry not flushed],50 \gtokspre [entry not flushed],50

\halign *173* \hbox 18, 43, 60, 115, 172, 173, 197 \hjcode 31, 40, 86, 93 **\hpack** [entry not flushed], 60 \hrule [entry not flushed], 18, 59 \hskip 18,134 \ht 41 \hyphenation *92,94,95* **\hyphenationmin** [entry not flushed], 61,86 \hyphenationmode 88,91,96 \hyphenchar *73,91,94* \hyphenpenalty 94,133

\if 51 \ifabsdim [entry not flushed], 29, 53 \ifabsnum [entry not flushed], 29, 53 **\ifarguments** [entry not flushed], 56 **\ifboolean** [entry not flushed], 55 \ifcase 55,114

\ifchkdim [entry not flushed],54 **\ifchknum** [entry not flushed], 54 **\ifcmpdim** [entry not flushed], 54 **\ifcmpnum** [entry not flushed],54 **\ifcondition** [entry not flushed], 56 \ifcstok [entry not flushed],55 **\ifdimval** [entry not flushed], 54 **\ifempty** [entry not flushed], 55 **\iffrozen** [entry not flushed],58 \ifincsname 29 \ifmathparameter [entry not flushed], 55, 114 **\ifmathstyle** [entry not flushed],55 \ifnumval [entry not flushed], 54 \ifparameter [entry not flushed], 56 **\ifparameters** [entry not flushed], 56 **\ifprotected** [entry not flushed], 58 \ifrelax [entry not flushed],55 **\iftok** [entry not flushed],55 \ifusercmd [entry not flushed],58 \ignorepars [entry not flushed],52 \ignorespaces 52\immutable 69 \initcatcodetable [entry not flushed],

\insert 41,132 \instance 69,70 \integerdef [entry not flushed], 70 \interlinepenalties 211 \internalcodesmode 129

\jobname 36,170

\kern 18,135

\language 91,92,95,97 **\lastchkdim** 55 **\lastchknum** 55 **\lastnamedcs** [entry not flushed], 50, **\lastnodesubtype** [entry not flushed], **\lastnodetype** [entry not flushed], 62 \lastnodetype 129 \lastsavedboxresourceindex 60 \lastsavedimageresourceindex 60



\lastsavedimageresourcepages 60 \mathflattenmode [entry not flushed], \lccode 31,40,196 \leaders 61 \mathitalicsmode [entry not flushed], \left *118* 115, 117 \mathnolimitsmode [entry not flushed], \lefthyphenmin 61,86**\leftmarginkern** 29 114, 115 **\letcharcode** [entry not flushed], 51 **\mathpenaltiesmode** [entry not **\lettonothing** [entry not flushed], 51 flushed], 117 \linedir 65 **\mathscriptboxmode** [entry not \localbrokenpenalty 137 flushed], 115 \localinterlinepenalty 137 \mathscriptcharmode 116 **\localleftbox** 138,173 \mathscriptsmode [entry not flushed], \localrightbox 138,172 \lowercase 93 \mathstyle [entry not flushed], 103, \lpcode 29, 40, 74 104, 122, 200 **\luabytecode** [entry not flushed], 48 \mathsurround 111,112,134 **\luabytecodecall** [entry not flushed], **\mathsurroundmode** 111 48 [[entry not flushed], 111 **\luacopyinputnodes** 202 \mathsurroundskip 111,112 \luadef [entry not flushed], 47, 220 \maxdepth 174 **\luaescapestring** [entry not flushed], \meaning 69\meaningfull 69 **\luafunction** [entry not flushed], 47 \meaningless 69 \luafunctioncall [entry not flushed], \medmuskip 113 \middle 200 47, 48 **\luatexbanner** [entry not flushed], 39 \muskip 41,113,194 \luatexrevision [entry not flushed], \muskipdef 41 \mutable 69 \luatexversion [entry not flushed], 39, 40 \newlinechar 28 \noalign 69 \noaligned 69 \mag 28 \mark 133 \noboundary [entry not flushed], 61, 91, \marks 41,15695, 137 \mathaccent 101 \noexpand 52 \mathchar 101,125 \nohrule [entry not flushed],59 \mathchardef 101, 125\normalizelinemode 65 \mathchoice 103 **\nospaces** [entry not flushed],81 \mathcode 31,101,196 \novrule [entry not flushed], 59 **\mathdelimitersmode** [entry not \number 40,203flushed], 117 **\numericscale** [entry not flushed], 67 \mathdir 200 **\mathdisplayskipmode** [entry not \openin 62flushed], 114 **\orelse** [entry not flushed], 57 \matheqnogapstep [entry not flushed], **\orunless** [entry not flushed], 57, 58 117 \output 175

\outputbox [entry not flushed], 59 \scaledfontdimen [entry not flushed], \over 104, 106, 200 \overline 105 \scantextokens [entry not flushed],50 \overloaded 70 \scantokens 47,50\overloadmode 68,69,191 \scriptfont 107 \overwithdelims 104\scriptscriptfont 107 \scriptscriptstyle 119 \scriptspace 111 \par 44, 52, 171\parfillskip 172,212 \scriptstyle 105 \parindent 191 \setbox 41\patterns 92,94,95 \setfontid [entry not flushed],79 \penalty 136 \setlanguage 86,91,95 \permanent 69\sfcode *31, 40, 196* \postexhyphenchar 94\skewchar *73,119* \posthyphenchar 94\skip 41,194,195 **\predisplaygapfactor** [entry not \skipdef 41,194 flushed], 124 \spaceskip 81 \preexhyphenchar 94\special 77 \string 50 \prehyphenchar 94 \protrudechars 29,30,75 \protrusionboundary [entry not \textdir 138 \textdir 200 flushed] **\protrusionboundary** [entry not \textdirection 18 flushed1 \textdirection 65 \textfont 107,125 \protrusionboundary 61 \protrusionboundary 81 \textstyle 103 \protrusionboundary 137\the 40, 44, 70, 191, 193, 194, 201 \pxdimen 30 \thickmuskip 113 \thinmuskip 113 \quitvmode 29 **\todimension** [entry not flushed], 71 **\tointeger** [entry not flushed],71 \radical 101 **\tokenized** [entry not flushed], 50 \readline 29 \toks 41, 193, 194, 201 \relax 69,92,201,206,218 **\toksapp** [entry not flushed], 50 \right *118* \toksdef 41,194 \righthyphenmin 61,86**\tokspre** [entry not flushed], 50 **\tolerant** *67,69* \rightmarginkern 29 \romannumeral *103,203* **\toscaled** [entry not flushed],71 \rpcode 29,40,74 **\tpack** [entry not flushed], 60 \tracingassigns 29,31\rule 131 \tracingcommands 91,191 \saveboxresource 60 \tracingfonts 30,62 \savecatcodetable [entry not flushed], \tracinghyphenation 9149 \tracinglevels 61,179

\tracingnesting 205

\tracingonline 61



\saveimageresource 60

\savinghyphcodes *86,87,93,99*

| | \Umathfractiondenomdown 106 |
|--|--------------------------------------|
| \Uabove 122 | \Umathfractiondenomvgap 106 |
| \Uabovewithdelims 122 | \Umathfractionnumup 106 |
| \ Uatop 122 | \Umathfractionnumvgap 106 |
| \Uatopwithdelims 122 | \Umathfractionrule 106 |
| \Uchar [entry not flushed],41 | \Umathinnerbinspacing 113 |
| \Udelcode 102,197 | \Umathinnerclosespacing 113 |
| \Udelcodenum 102 | \Umathinnerinnerspacing 113 |
| \Udelimiter 102 | \Umathinneropenspacing 113 |
| \Udelimiterover [entry not flushed], | \Umathinneropspacing 113 |
| 102, 120 | \Umathinnerordspacing 113 |
| \Udelimiterunder [entry not flushed], | \Umathinnerpunctspacing 113 |
| 102, 120 | \Umathinnerrelspacing 113 |
| \Uhextensible [entry not flushed], 120 | \Umathlimitabovebgap 107 |
| \Umathaccent [entry not flushed], 102, | \Umathlimitabovekern 107,110 |
| 118 | \Umathlimitabovevgap 106 |
| \Umathaxis 106 | \Umathlimitbelowbgap 107 |
| \Umathbinbinspacing 112 | \Umathlimitbelowkern 107,110 |
| \Umathbinclosespacing 112 | \Umathlimitbelowvgap 107 |
| \Umathbininnerspacing 112 | \Umathnolimitsubfactor 114 |
| \Umathbinopenspacing 112 | \Umathnolimitsupfactor 114 |
| \Umathbinopspacing 112 | \Umathopbinspacing 112 |
| \Umathbinordspacing 112 | \Umathopclosespacing 112 |
| \Umathbinpunctspacing 112 | \Umathopenbinspacing 112 |
| \Umathbinrelspacing 112 | \Umathopenclosespacing 112 |
| \Umathchar 102,125 | \Umathopeninnerspacing 112 |
| \Umathcharclass [entry not flushed], | \Umathopenopenspacing 112 |
| 123 | \Umathopenopspacing 112 |
| \Umathchardef 102,125 | \Umathopenordspacing 112 |
| \Umathcharfam [entry not flushed], 123 | \Umathopenpunctspacing 112 |
| \Umathcharnum 102 | \Umathopenrelspacing 112 |
| \Umathcharnumdef 101,102 | \Umathoperatorsize 102,106,111 |
| \Umathcharslot [entry not flushed], 123 | \Umathopinnerspacing 112 |
| \Umathclosebinspacing 112 | \Umathopopenspacing 112 |
| \Umathcloseclosespacing 112 | \Umathopopspacing 112 |
| \Umathcloseinnerspacing 112 | \Umathopordspacing 112 |
| \Umathcloseopenspacing 112 | \Umathoppunctspacing 112 |
| \Umathcloseopspacing 112 | \Umathoprelspacing 112 |
| \Umathcloseordspacing 112 | \Umathordbinspacing 112 |
| \Umathclosepunctspacing 112 | \Umathordclosespacing 112 |
| \Umathcloserelspacing 112 | \Umathordinnerspacing 112 |
| \Umathcode [entry not flushed], 102, | \Umathordopenspacing 112 |
| 123 | \Umathordopspacing 112 |
| \Umathcodenum 102 | \Umathordordspacing 112 |
| \Umathconnectoroverlapmin 107,111 | \Umathordpunctspacing 112 |

\tracingrestores 29,31

\Umathfractiondelsize 106

| \Umathordrelspacing 112 | \Umathunderbarrule 106 |
|--|---|
| \Umathoverbarkern 106 | \Umathunderbarvgap 106 |
| \Umathoverbarrule 106 | \Umathunderdelimiterbgap 107,120 |
| \Umathoverbarvgap 106 | \Umathunderdelimitervgap 107,120 |
| \Umathoverdelimiterbgap 107,120 | \Umath* [entry not flushed], 106 |
| \Umathoverdelimitervgap 107,120 | \Umathspacing [entry not flushed], |
| \Umathpunctbinspacing 113 | 112 |
| \Umathpunctclosespacing 113 | \Umiddle [entry not flushed],122 |
| \Umathpunctinnerspacing 113 | \Unosubscript [entry not flushed],125 |
| \Umathpunctopenspacing 113 | \Unosuperscript [entry not flushed], |
| \Umathpunctopspacing 112 | 125 |
| \Umathpunctordspacing 112 | \Uover 122 |
| \Umathpunctpunctspacing 113 | \Uoverdelimiter [entry not flushed], |
| \Umathpunctrelspacing 113 | 102, 120 |
| \Umathquad 106,110 | \Uoverwithdelims 122 |
| \Umathradicaldegreeafter 106,111,119 | \Uradical [entry not flushed], 102, 119 |
| \Umathradicaldegreebefore 106,111,119 | \Uright [entry not flushed],122 |
| \Umathradicaldegreeraise 106,111,119 | \Uroot [entry not flushed], 102, 119, |
| \Umathradicalkern 106 | 141 |
| \Umathradicalrule 106,110 | \Uskewed [entry not flushed], 121 |
| \Umathradicalvgap 106,111 | \Uskewedwithdelims [entry not |
| \Umathrelbinspacing 112 | flushed], 121 |
| \Umathrelclosespacing 112 | \Ustack [entry not flushed], 104 |
| \Umathrelinnerspacing 112 | \Ustartdisplaymath 125 |
| \Umathrelopenspacing 112 | \Ustartmath 124 |
| \Umathrelopspacing 112 | \Ustopdisplaymath 125 |
| \Umathrelordspacing 112 | \Ustopmath 124,125 |
| \Umathrelpunctspacing 112 | \ Ustyle [entry not flushed],122 |
| \Umathrelrelspacing 112 | \Usubscript [entry not flushed],124 |
| \Umathskewedfractionhgap 121 | \Usuperprescript [entry not flushed], |
| \Umathskewedfractionvgap 121 | 126, 127 |
| \Umathspaceafterscript 107,111 | \Usuperscript [entry not flushed],124 |
| \Umathspacebeforescript 107 | \UUskewed 122 |
| \Umathstackdenomdown 106 | \UUskewedwithdelims 122 |
| \Umathstacknumup 106 | \Uunderdelimiter [entry not flushed], |
| \Umathstackvgap 106 | 102, 120 |
| \Umathsubshiftdown 107,116 | \uccode 31, 40, 196 |
| \Umathsubshiftdrop 107 | \uchyph 86,90,136 |
| \Umathsubsupshiftdown 107,116 | \unexpanded 216 |
| \Umathsubsupvgap 107 | \unhbox 41 |
| \Umathsubtopmax 107 | \unhcopy 41 |
| \Umathsupbottommin 107 | \unless 58 |
| \Umathsupshiftdrop 107 | \unvbox 41 |
| \Umathsupshiftup 107,116 | \unvcopy 41 |
| \Umathsupsubbottommax 107 | \uppercase 51,93 |
| \lmathunderharkern 106 | \usehovresource 60 |



\useimageresource 60

```
\vadjust 133,171,199
\valign 172
\vbox 18,43,60,173,197,212
\vcenter 45,60,173
\vpack [entry not flushed],60
\vrule [entry not flushed],18,59
\vskip 18,134
\vsplit [entry not flushed],41,59,172,198
\vtop 18,60,173,197
```

\wd 41
\widowpenalties 211
\wordboundary [entry not flushed],61,
87,137

\xdefcsname [entry not flushed], 52 \xtoksapp [entry not flushed], 50 \xtokspre [entry not flushed], 50

\- 133



Callbacks

```
\mathbf{b}
                                            117, 177
buildpage filter [entry not flushed],
build page insert [entry not flushed],
                                           open data file [entry not flushed], 170
 171
                                           post linebreak filter [entry not
contribute filter [entry not flushed],
                                             flushed], 173
                                           pre dump [entry not flushed],177
                                           pre linebreak filter [entry not
                                             flushed], 172, 212
define font [entry not flushed], 179
                                           process jobname [entry not flushed],
                                             170
                                           process rule [entry not flushed], 175
find format file [entry not flushed],
 170
find log file [entry not flushed], 170
                                           show_error_message [entry not
                                             flushed], 178
                                           show warning message [entry not
glyph run [entry not flushed], 174
                                             flushed], 178
                                           show whatsit [entry not flushed], 179
                                           start file [entry not flushed], 178
                                           start run [entry not flushed],177
hpack filter [entry not flushed], 172,
 174
                                           stop file [entry not flushed], 178
hyphenate [entry not flushed], 176
                                           stop run [entry not flushed],177
i
intercept lua error [entry not
                                           vpack filter [entry not flushed], 172,
 flushed], 178
                                            174
intercept tex error [entry not
 flushed], 178
                                           wrapup run [entry not flushed], 178
\mathbf{k}
kerning [entry not flushed], 176
ligaturing [entry not flushed], 176
linebreak filter [entry not flushed],
 173, 212
\mathbf{m}
mlisttohlist 157
mlist to hlist [entry not flushed],
```



Nodes

This register contains the nodes that are known to LuaT_EX. The primary nodes are in bold, whatsits that are determined by their subtype are normal.

```
accent [entry not flushed], 140
                                           kern [entry not flushed], 18, 43, 88, 135
adjust [entry not flushed], 88, 133
attr [entry not flushed], 152
attribute_list [entry not flushed], 152
                                           mark [entry not flushed], 133
                                           math [entry not flushed], 134
                                           math char [entry not flushed], 139
b
boundary [entry not flushed], 61, 88,
                                           math_text_char [entry not flushed], 139
 137
                                           noad [entry not flushed], 140
choice [entry not flushed], 141
                                           par [entry not flushed], 137, 212
d
delimiter [entry not flushed], 140
                                           parameter [entry not flushed], 141
delta 203
                                           penalty [entry not flushed], 88, 136
dir [entry not flushed], 18, 88, 138
disc [entry not flushed], 18, 43, 133,
 149
                                           radical [entry not flushed], 141
                                           rule [entry not flushed], 18, 88, 131
                                           rules 149
fence [entry not flushed], 142
fraction [entry not flushed], 119, 142
                                           style [entry not flushed], 140
                                           sub box [entry not flushed], 139
glue [entry not flushed], 18, 43, 88, 134,
                                           sub_mlist [entry not flushed], 139
 149
glue-spec 195
glue_spec [entry not flushed], 134, 135,
                                           temp 130
 191, 193, 194
glyph [entry not flushed], 18, 43, 85, 86,
 90, 136, 149
                                           vlist [entry not flushed], 18, 43, 88,
glyphs 149
                                             131, 149
hlist [entry not flushed], 18, 43, 45, 88,
                                           whatsit 88
 131, 149
insert [entry not flushed], 88, 132
```



Libraries

This register contains the functions available in libraries. Not all functions are documented, for instance because they can be experimental or obsolete.

| char depth 229 | setbytecode <i>181</i> | | |
|----------------------------|------------------------------|--|--|
| char height <i>229</i> | mplib | | |
| char width <i>229</i> | execute 224 | | |
| fields 225 | finish 225 | | |
| peninfo 229 | new <i>223</i> | | |
| callback | statistics 224 | | |
| find <i>169</i> | version 223 | | |
| known 169 | node | | |
| list <i>169</i> | checkdiscretionaries 155 | | |
| register <i>169</i> | checkdiscretionary 155 | | |
| lang | copy <i>146, 159</i> | | |
| clean 97 | copylist <i>146, 159</i> | | |
| clearhyphenation 97 | count <i>146</i> | | |
| clearpatterns 97 | currentattr <i>152</i> | | |
| gethjcode 98 | currentattributes 160 | | |
| hyphenate 98 | dimensions 156 | | |
| hyphenation 97 | end_of_math <i>157</i> | | |
| hyphenationmin 98 | fields <i>129, 144</i> | | |
| id 96 | findattribute 153 | | |
| new <i>96</i> | find_node <i>151</i> | | |
| patterns 97 | firstglyph <i>154</i> | | |
| postexhyphenchar 98 | flattendiscretionaries 155 | | |
| posthyphenchar 98 | flushlist <i>145, 160</i> | | |
| preexhyphenchar 98 | flushnode <i>145, 160</i> | | |
| prehyphenchar 98 | free <i>145, 160</i> | | |
| sethjcode 98 | getattribute <i>153, 160</i> | | |
| lua | getfield <i>160</i> | | |
| bytecode 181 | getglue <i>151</i> | | |
| callbytecode 181 | getpropertiestable 160, 165 | | |
| getbytecode <i>181</i> | getproperty <i>161</i> | | |
| getcurrenttime 182 | gettotal <i>161</i> | | |
| getpreciseseconds 182 | hasattribute <i>153, 161</i> | | |
| getpreciseticks <i>182</i> | hasfield <i>144, 161</i> | | |
| getruntime <i>182</i> | hasglyph <i>154</i> | | |
| getstacktop <i>182</i> | hpack <i>155</i> | | |
| getstartupfile <i>181</i> | id <i>144</i> | | |
| getversion <i>181</i> | insertafter <i>147, 161</i> | | |
| newindex 181 | insertbefore <i>147, 161</i> | | |
| newtable <i>181</i> | isnode <i>161</i> | | |

| iszeroglue <i>151</i> | count <i>159</i> | | | |
|--------------------------------|-------------------------------|--|--|--|
| is_char <i>154</i> | currentattributes 160 | | | |
| is_glyph <i>154</i> | dimensions 160 | | | |
| is_node <i>145</i> | effectiveglue <i>160</i> | | | |
| kerning <i>154</i> | endofmath 160 | | | |
| lastnode <i>147</i> | findattribute 160 | | | |
| length <i>146</i> | findattributerange <i>160</i> | | | |
| ligaturing <i>154</i> | findnode <i>160</i> | | | |
| mlisttohlist <i>157</i> | firstglyph <i>160</i> | | | |
| new <i>145</i> , <i>162</i> | flattendiscretionaries 160 | | | |
| prepend_prevdepth 156 | flushlist <i>160</i> | | | |
| protectglyph <i>155</i> | flushnode <i>160</i> | | | |
| protectglyphs 155 | free <i>160</i> | | | |
| protrusionskippable 155 | getattribute <i>160</i> | | | |
| rangedimensions 156 | getattributelist <i>160</i> | | | |
| remove <i>147, 162</i> | getattributes <i>160</i> | | | |
| setattribute <i>153, 162</i> | getboth <i>160</i> | | | |
| setfield <i>162</i> | getbox <i>160</i> | | | |
| setglue <i>151, 162</i> | getchar <i>160</i> | | | |
| setpropertiesmode 165 | getdata <i>160</i> | | | |
| setproperty 163 | getdepth <i>160</i> | | | |
| slide <i>146</i> | getdirection 160 | | | |
| subtypes <i>129</i> | getdisc <i>160</i> | | | |
| tail <i>146, 163</i> | getexpansion 160 | | | |
| todirect <i>158</i> | getfam <i>160</i> | | | |
| tonode <i>158</i> | getfield <i>160</i> | | | |
| tostring <i>158, 163</i> | getfont <i>160</i> | | | |
| traverse <i>148, 163</i> | getglue <i>160</i> | | | |
| traverse_char <i>149, 163</i> | getglyphdata <i>160</i> | | | |
| traverse_content 149, 163 | getglyphdimensions 160 | | | |
| traverse_glyph <i>149, 163</i> | getglyphscript <i>160</i> | | | |
| traverse_id <i>148, 163</i> | getglyphstate 160 | | | |
| traverse_list <i>149, 163</i> | getheight <i>160</i> | | | |
| type <i>144, 163</i> | getid <i>160</i> | | | |
| types <i>144</i> | getindex <i>160</i> | | | |
| unprotectglyph <i>154</i> | getkern <i>160</i> | | | |
| unprotectglyphs 154 | getkerndimension 160 | | | |
| unsetattribute <i>153, 163</i> | getlanguage <i>160</i> | | | |
| values <i>129</i> | getleader <i>160</i> | | | |
| vpack <i>156</i> | getlist <i>160</i> | | | |
| write <i>146, 163</i> | getnext <i>160</i> | | | |
| node.direct | getnormalizedline 160 | | | |
| checkdiscretionaries 159 | getnucleus <i>160</i> | | | |
| checkdiscretionary 159 | getoffsets 160 | | | |
| copy <i>159</i> | getoptions 160 | | | |
| copylist <i>159</i> | getorientation 161 | | | |
| | | | | |



getparstate 161 length 161 ligaturing 162 getpenalty 161 getpost 161 makeextensible 162 getpre 161 migrate *162* getprev 161 mlisttohlist 162 getpropertiestable 160 naturalwidth 162 getproperty 161 new 162 getreplace 161 protectglyph 162 getscales 161 protectglyphs 162 getscript 161 protrusionskippable 162 getshift 161 rangedimensions 162 getstate 161 remove 162 getsub 161 setattribute 162 getsubpre 161 setattributelist 162 getsubtype 161 setattributes 162 getsup 161 setboth 162 getsuppre 161 setbox 162 getsynctexfields 160 setchar 162 gettotal 161 setdata 162 getwhd 161 setdepth 162 getwidth 161 setdirection 162 getxscale 161 setdisc 162 getxyscale 161 setexpansion 162 getyscale 161 setfam 162 hasattribute 161 setfield 162 setfont 162 hasdimensions 161 hasfield 161 setglue 162 hasglyph 161 setglyphdata 162 hasglyphoption 161 setglyphscript 162 hpack 161 setglyphstate 162 hyphenating 161 setheight 162 ignoremathskip 161 setindex 162 insertafter 161 setkern 162 insertbefore 161 setlanguage 162 ischar 161 setleader 162 isdirect 161 setlink 162 isglyph 161 setlist 162 isnextchar 161 setnext 162 isnextalvph 161 setnucleus 162 isnode 161 setoffsets 162 isprevchar 161 setoptions 162 isprevglyph 161 setorientation 162 isvalid 161 setpenalty 162 iszeroglue 161 setpost 162 kerning 161 setpre 162 lastnode 161 setprev 162

| setproperty 163 | uname <i>246</i> | | |
|---------------------------|----------------------------|--|--|
| setreplace <i>163</i> | pdfe | | |
| setscales <i>163</i> | arraytotable <i>236</i> | | |
| setscript <i>163</i> | close <i>233</i> | | |
| setshift <i>163</i> | closestream 235 | | |
| setsplit <i>163</i> | dictionarytotable 236 | | |
| setstate <i>163</i> | getarray <i>235</i> | | |
| setsub <i>163</i> | getboolean 235 | | |
| setsubpre <i>163</i> | getbox 234 | | |
| setsubtype <i>163</i> | getcatalog <i>234</i> | | |
| setsup <i>163</i> | getdictionary 235 | | |
| setsuppre <i>163</i> | getfromarray 235, 236 | | |
| setsynctexfields 162 | getfromdictionary 235, 236 | | |
| setwhd <i>163</i> | getfromreference 237 | | |
| setwidth <i>163</i> | getfromstream 235 | | |
| slide <i>163</i> | getinfo <i>234</i> | | |
| startofpar <i>163</i> | getinteger <i>235</i> | | |
| tail <i>163</i> | getname 235 | | |
| todirect <i>163</i> | getnofobjects 234 | | |
| tonode 163 | getnofpages 234 | | |
| total <i>163</i> | getnumber 235 | | |
| tovaliddirect 163 | getpage <i>234</i> | | |
| traverse <i>163</i> | getsize <i>234</i> | | |
| traverse_char <i>163</i> | getstatus 233 | | |
| traverse_content 163 | getstream 235 | | |
| traverse_glyph <i>163</i> | getstring 235 | | |
| traverse_id <i>163</i> | gettrailer <i>234</i> | | |
| traverse_list <i>163</i> | getversion <i>234</i> | | |
| unprotectglyph <i>163</i> | new <i>233, 237</i> | | |
| unprotectglyphs 163 | open <i>233</i> | | |
| unsetattribute <i>163</i> | openstream 235 | | |
| unsetattributes 163 | readfromstream 235 | | |
| usedlist <i>163</i> | readfromwholestream 235 | | |
| usesfont <i>163</i> | unencrypt 233 | | |
| verticalbreak <i>163</i> | sio | | |
| vpack <i>163</i> | getposition 239 | | |
| write <i>163</i> | readbytes 239 | | |
| os | readbytetable 239 | | |
| env <i>246</i> | readcardinaltable 239 | | |
| gettimeofday 246 | readcardinal1 239 | | |
| name <i>246</i> | readcardinal2 239 | | |
| selfarg <i>246</i> | readcardinal3 239 | | |
| selfdir <i>246</i> | readcardinal4 239 | | |
| setenv 246 | readfixed2 239 | | |
| type <i>246</i> | readfixed4 239 | | |
| | | | |



| readintegertable 239 | getdelcode <i>196</i> | | |
|-------------------------|---------------------------|--|--|
| readinteger1 239 | getdelcodes 196 | | |
| readinteger2 <i>239</i> | getdimen <i>194</i> | | |
| readinteger3 239 | getfamilyoffont 204 | | |
| readinteger4 239 | getglue <i>194</i> | | |
| read2dot14 <i>239</i> | gethelptext 204 | | |
| setposition 239 | getinteraction <i>205</i> | | |
| skipposition 239 | getlccode <i>196</i> | | |
| status | getlinenumber <i>204</i> | | |
| list <i>182</i> | getlist <i>199</i> | | |
| resetmessages 182 | getlocallevel 212 | | |
| setexitcode <i>182</i> | getmark <i>194</i> | | |
| string | getmath 198 | | |
| bytepairs <i>245</i> | getmathcode 196 | | |
| bytes <i>245</i> | getmathcodes 196 | | |
| characterpairs 245 | getmuglue <i>194</i> | | |
| characters 245 | getmuskip <i>194</i> | | |
| explode 245 | getnest 200 | | |
| utfcharacter 246 | getpagestate 212 | | |
| utfcharacters 245 | getsfcode <i>196</i> | | |
| utflength 246 | getskip <i>194</i> | | |
| utfvalue <i>246</i> | getsynctexline 213 | | |
| utfvalues <i>245</i> | getsynctexmode 213 | | |
| tex | getsynctextag 213 | | |
| attribute <i>194</i> | gettoks <i>194</i> | | |
| badness 211 | getuccode <i>196</i> | | |
| box <i>194, 197</i> | glue <i>194</i> | | |
| catcode 196 | hashtokens 206 | | |
| count <i>194</i> | isattribute <i>194</i> | | |
| cprint <i>202</i> | isbox <i>194</i> | | |
| definefont 206 | iscount <i>194</i> | | |
| delcode 196 | isdimen <i>194</i> | | |
| dimen <i>194</i> | isglue <i>194</i> | | |
| enableprimitives 206 | ismuglue <i>194</i> | | |
| error <i>204</i> | ismuskip <i>194</i> | | |
| extraprimitives 207 | isskip <i>194</i> | | |
| fontidentifier 203 | istoks 194 | | |
| fontname 203 | lccode <i>196</i> | | |
| forcehmode 206 | linebreak <i>211</i> | | |
| forcesynctexline 213 | lists <i>199</i> | | |
| forcesynctextag 213 | mathcode 196 | | |
| get <i>191</i> | muglue <i>194</i> | | |
| getattribute <i>194</i> | muskip 194 | | |
| getbox <i>194, 197</i> | nest <i>200</i> | | |
| getcatcode <i>196</i> | number <i>203</i> | | |
| getcount 194 | primitives 211 | | |



| print <i>201</i> | texio |
|-----------------------------|-------------------------|
| ptr <i>200</i> | closeinput <i>215</i> |
| resetparagraph 211 | setescape 215 |
| romannumeral 203 | write <i>214</i> |
| round 203 | writenl <i>214</i> |
| scale <i>203</i> | writeselector 214 |
| scantoks <i>194</i> | writeselectornl 214 |
| set <i>191</i> | token |
| setattribute <i>194</i> | biggest_char <i>218</i> |
| setbox <i>194, 197</i> | commands 218 |
| setcatcode <i>196</i> | command_id 218 |
| setcount <i>194</i> | create 218 |
| setdelcode <i>196</i> | expand <i>218</i> |
| setdelcodes 196 | getactive <i>218</i> |
| setdimen <i>194</i> | getcmdname 218 |
| setglue <i>194</i> | getcommand 218 |
| setinteraction 205 | getcsname 218 |
| setlccode <i>196</i> | getexpandable 218 |
| setlinenumber <i>204</i> | getfrozen <i>218</i> |
| setlist <i>199</i> | getfunctionstable 219 |
| setmath 198 | getid <i>218</i> |
| setmathcode 196 | getindex <i>218</i> |
| setmathcodes 196 | getmacro 219 |
| setmuglue <i>194</i> | getmeaning 219 |
| setmuskip <i>194</i> | getmode 218 |
| setsfcode <i>196</i> | getprotected 218 |
| setskip <i>194</i> | gettok <i>218</i> |
| setsynctexline 213 | getuser <i>218</i> |
| setsynctexmode 213 | is_defined <i>218</i> |
| setsynctexnofiles 213 | is_token <i>218</i> |
| setsynctextag <i>213</i> | new <i>218</i> |
| settoks <i>194</i> | peeknext 218 |
| setuccode <i>196</i> | peeknextexpanded 218 |
| sfcode <i>196</i> | popmacro 219 |
| shipout <i>212</i> | pushmacro 219 |
| show_context 204 | putnext 220 |
| skip <i>194</i> | scanargument 215 |
| sp <i>204</i> | scancode 215 |
| splitbox <i>198</i> | scancsname 215 |
| sprint <i>201</i> | scandimen 215 |
| toks <i>194</i> | scanfloat 215 |
| tprint <i>202</i> | scanglue 215 |
| triggerbuildpage <i>198</i> | scanint <i>215</i> |
| uccode 196 | scankeyword 215 |
| write <i>203</i> | scankeywordcs 215 |
| | |



scanlist 215
scannext 218, 220
scannextexpanded 218
scanreal 215
scanstring 215
scantoken 218
scantoks 215
scanword 215
setchar 219
setlua 219
setmacro 219
skipnext 218
skipnextexpanded 218



Statistics

The following fonts are used in this document:

| used | filesize | version | filename |
|------|-----------|---------|-----------------------------|
| 2 | 988.684 | 5.000 | cambmath.ttf |
| 1 | 927.280 | 5.020 | cambria.ttf |
| 1 | 163.452 | 1.802 | LucidaBrightMathOT-Demi.otf |
| 1 | 348.296 | 1.802 | LucidaBrightMathOT.otf |
| 1 | 73.284 | 1.801 | LucidaBrightOT.otf |
| 2 | 733.500 | 1.958 | latinmodern-math.otf |
| 2 | 64.684 | 2.004 | lmmono10-regular.otf |
| 1 | 64.160 | 2.004 | lmmonoltcond10-regular.otf |
| 1 | 111.536 | 2.004 | lmroman10-regular.otf |
| 3 | 525.008 | 1.106 | texgyredejavu-math.otf |
| 2 | 601.220 | 1.632 | texgyrepagella-math.otf |
| 1 | 218.100 | 2.501 | texgyrepagella-regular.otf |
| 1 | 693.876 | 2.340 | DejaVuSans-Bold.ttf |
| 1 | 741.536 | 2.340 | DejaVuSans.ttf |
| 1 | 318.392 | 2.340 | DejaVuSansMono-Bold.ttf |
| 1 | 245.948 | 2.340 | DejaVuSansMono-Oblique.ttf |
| 1 | 335.068 | 2.340 | DejaVuSansMono.ttf |
| 2 | 345.364 | 2.340 | DejaVuSerif-Bold.ttf |
| 1 | 336.884 | 2.340 | DejaVuSerif-BoldItalic.ttf |
| 1 | 343.388 | 2.340 | DejaVuSerif-Italic.ttf |
| 1 | 367.260 | 2.340 | DejaVuSerif.ttf |
| 28 | 8.546.920 | | 21 files loaded |

